Catalogue No. 16/2007



# DAVEY & COMPANY, LONDON, Ltd.

(Established 1885)

West India House, Unit 1, Commerce Way, Whitehall Road Industrial Estate, Colchester, Essex, CO2 8HR

Tel: +44(0)1206-500945 Fax: +44(0)1206-500949 e-mail: chandlery@davey.co.uk

# Distributors to the Trade for Traditional Yacht and Ships Fittings

All measurements and illustrations are given in good faith to, as accurately as possible, portray the product to the reader. Tradition manufacturing methods, however, do produce slight variances in form and size, therefore all information is given as a general guide. Conversion between metric and imperial are as near as possible. Specifications may be altered without notice and we recommend that no apertures are cut nor holes drilled until the item is in the hands of the fitter.

Terms of business and conditions of sale may be found in our current price list.

Marine companies wishing to open a credit account with Davey & Company should apply to us on their headed paper for an application form.



# **D L**

# Introduction



In February 1885 Arthur Christopher Davey began a venture that throughout the 20th century evolved into a culture in the manufacture and supply of marine equipment.

From humble beginnings in Leadenhall Street, the company soon moved to its famous address at 88, West India Dock Road, London E 14, where it successfully traded for over 100 years. As one of the UK's oldest marine companies, it is fitting that we are now based in Britain's oldest recorded town of Colchester

88 West India Dock Road London E14

Throughout our long history we have endeavoured to give good service with quality, and as yesterdays courtesies become today's traditions, we continue to serve the industry with due care and deference. This philosophy is underpinned by our position as an MOD supplier since our inception.

Within the covers of this catalogue you will find many items that have been in production throughout most of the last century, and are still produced in the same way, from the same patterns, today. Largely made in the midlands of England, we offer genuine cast bronze, brass and galvanised fittings, that do today's job, with a touch of history.

#### **CONTENTS**

|     | SECTION                           | PAGE |
|-----|-----------------------------------|------|
| 1.  | Metals & Fastening Guide          | 3    |
| 2.  | Deck Hardware & Exterior Fittings | 5    |
| 3.  | Rigging & Sail Handling           | 27   |
| 4.  | Anchors & Anchoring               | 43   |
| 5.  | Pumps                             | 44   |
| 6.  | Lighting                          | 45   |
| 7.  | Door, Hatch & Interior Fittings   | 53   |
| 8.  | Solid Fuel Stoves                 | 64   |
| 9.  | Signal, Sound & Safety            | 66   |
| 10. | Tools                             | 68   |
| 11. | Boat Care                         | 70   |
| 12. | Fastenings                        | 72   |
| 13. | Index                             | 78   |

# Metals & Fastenings Guide



At Davey & Company we specialise in the production of traditional fittings using traditional materials. This means that we try to avoid the use of stainless steel and aluminium, which are widely used on modern craft, and favour instead the bronzes, brass, copper and galvanised iron. Apart from being more pleasing to the eye, these materials offer different qualities than their modern counterparts and are perhaps these days less well understood. To help answer some of the more frequently asked questions and to support our product descriptions, the following notes are offered as guidance.

# **METALS**

#### Gunmetal

The first and most important thing to say here is that **gunmetal is bronze**, or to be more accurate, it is one of the bronzes and is a nice warm 'browny-gold' colour. Its designation is LG2 (LG stands for leaded gunmetal) and consists of copper (85%), lead (5%), tin (5%) and zinc (5%). Gunmetal is a favoured material to use for traditional boat fittings because it takes casting, machining and polishing very well, is relatively strong and very resistant to salt water, so it does it's job for a very long time. All Davey products made from gunmetal include the letters GM in the part number.

Incidentally, 'polishing', in foundry terms, just means that after the item is knocked from the sand mould with its very rough surface, it is sanded down using progressively finer abrasive and polishing belts until it has a mirror smooth and shiny finish. This surface will, on contact with sea air, slowly patinate to a pleasing darker brown colour with tinges of green, but this does not effect its strength, performance or life expectancy and is, in fact, its natural state. If a gleaming polished finish is preferred then any good metal polish can be used to keep it 'as new' and perhaps a smear of petroleum jelly will keep the polished finish longer where the function of the fitting allows.

#### **Aluminium Bronze**

For fittings which need a higher strength as well as excellent seawater resistance we use aluminium bronze, designation AB2, which is an alloy consisting of copper (83%), aluminium (10%), nickel (5%) and iron (3%). This is a paler yellow/gold colour and having more than twice the strength of gunmetal is ideal for manufacturing our 'Grabit' boathook and reefing claws. For this material our part numbers include the letters AB.

#### **Brass**

There are many alloys in use in the world today called brass, with some being better than others. As we are primarily listing brass items made in England, where the controls are quite stringent, the quality of the brass used is of a high standard. However, it should be noted that brass is best used for interior fittings and should never be used in a submerged position. Brass items contain the letters BR in the number.

#### **Chrome Plate**

Many items in this catalogue are produced and listed with a chrome plated finish (usually on top of brass), and carry the letters CP in the number. Many others that we list only in gunmetal or brass can also be chrome plated to order, and we would be pleased to quote for this service. It should be noted, however, that gravity sand cast items (which is how many of our products are made) can sometimes have small pits on the surface which all but disappear when they are finally polished in the foundry. It is possible when chrome plating these items that these blemishes can sometimes re-appear.



# Metals & Fastenings Guide

#### Galvanised Iron

For working boats and certain designs of leisure craft, galvanised fittings offer a very strong and resilient alternative to bronze. Initially cast in iron, these fittings are then put into the annealing ovens for 3-6 days to make them malleable (less brittle) and much stronger. They are then galvanised, normally using the 'hot dip' process, which gives many years of protection against corrosion and is far superior to electro-plating or sherardizing. Our part number designation for these items is GA.

# **FASTENINGS**

#### **Galvanic Corrosion Avoidance**

It is very important that the correct fastenings are used to attach each fitting to the boat. It is not enough that the fastenings themselves are of marine quality, they must also be close in the Galvanic Series to the metal the fitting is made from. If they are too dissimilar, the less noble one will corrode.

The following table shows those combinations that are suitable and those that are not. A selection of our traditional marine fastenings can be found towards to end of this catalogue.

| Fitting Material | Fastenings                        |                 |  |  |  |
|------------------|-----------------------------------|-----------------|--|--|--|
|                  | Suitable                          | Not Suitable    |  |  |  |
| Gunmetal         | Silicon Bronze or Stainless Steel | Brass           |  |  |  |
| Brass            | Brass or Silicon Bronze           | Stainless Steel |  |  |  |
| Galvanised Iron  | Galvanised or Stainless Steel     | Silicon Bronze  |  |  |  |

#### **Silicon Bronze**

This is an excellent material for the production of marine fastenings. It is high in strength and corrosion resistance and can be formed and machined into most kinds of fastenings including wood screws, machine screws, coach bolts, coach screws and nails. It is more expensive than most other materials, but this is paid back through its high strength and long life.

### **Fastening Type**

For some of our items in this catalogue we have stated a fastening type or size as a guide in relation to normal use and method of fixing. It is recommended, however, that fittings that could take a heavy prolonged or snatch load should be bolted rather than screwed, with reinforcing pads underneath, if required, to spread the load.





**Portlights** Ventilators

Deck Prisms Chain Pipes

Cleats Deck Screws

**Bollards** Rowlocks

Fairleads Boathooks

**Stanchions** Rudder Gear

**Keel Band** Stem Fittings

Flagstaff Sockets Fender Eyes



CE

# **Polished Bronze Portlights**

These heavy duty Davey portlights are traditionally hand made in England to the highest quality and CE approved for upper hull areas and cabin sides. Supplied with outside finishing rings they are fitted with toughened glass and have a polished finish. The 8" round opening and all three oval opening portlights have two closures for additional security. Chrome plate finish and reduced spigot lengths are available to special order.

#### 3035



# **Round Opening**

| New | Deeper | <b>Spigots</b> |
|-----|--------|----------------|
|     |        |                |

| Gunmetal    | Glass    |       | Flange   |       | Spigot   |       | Spigot |      |
|-------------|----------|-------|----------|-------|----------|-------|--------|------|
|             | Diameter |       | Diameter |       | Diameter |       | Depth  |      |
| 3035/GM/100 | 4"       | 100mm | 61/2"    | 170mm | 51/4"    | 134mm | 13/8"  | 34mm |
| 3035/GM/125 | 5"       | 125mm | 73/4"    | 195mm | 53/4"    | 146mm | 13/4"  | 44mm |
| 3035/GM/150 | 6"       | 150mm | 91/16"   | 230mm | 67/8"    | 175mm | 13/4"  | 44mm |
| 3035/GM/200 | 8"       | 200mm | 12"      | 310mm | 10"      | 250mm | 2"     | 52mm |

#### 3036



#### **Round Fixed**

### **New Deeper Spigots**

| Gunmetal    | Glass<br>Diameter |       | Flange<br>Diameter |       | Spigot<br>Diameter |       | Spigot<br>Depth |      |
|-------------|-------------------|-------|--------------------|-------|--------------------|-------|-----------------|------|
| 3036/GM/100 | 4"                | 100mm | 6%16"              | 167mm | 47/8"              | 123mm | 13/8"           | 35mm |
| 3036/GM/125 | 5"                | 125mm | 75/8"              | 195mm | 53/4"              | 146mm | 13/4 "          | 44mm |
| 3036/GM/150 | 6"                | 150mm | 91/16"             | 222mm | 67/8"              | 175mm | 13/4 "          | 44mm |
| 3036/GM/200 | 8"                | 200mm | 12"                | 310mm | 10"                | 250mm | 2"              | 52mm |

#### 3033



### **Oval Opening**

| Gunmetal    | Glass Size    | Flange Size  | Spigot Size   | Spigot |
|-------------|---------------|--|---|--------|
|             |               |  |   | Depth  |
| 3033/GM/168 | 63/8" x 33/4" | 9¾" x 7"   | 8" x 51/4"  | 11/4"  |
|             | 165 x 93mm    | 250 x 180mm  | 203 x 132mm   | 32mm   |
| 3033/GM/218 | 8½" x 4½"     | 11 <sup>3</sup> / <sub>4</sub> " x 8 <sup>1</sup> / <sub>8</sub> " | 9 <sup>3</sup> / <sub>4</sub> " x 6 <sup>1</sup> / <sub>8</sub> " | 11/8"  |
|             | 218 x 125mm   | 300 x 206mm  | 248 x 155mm   | 28mm   |
| 3033/GM/275 | 11" x 61/4"   | 14¼" x 9¾"   | 121/8" x 73/8"  | 11/4"  |
|             | 280 x 160mm   | 362 x 248mm  | 308 x 187mm   | 32mm   |

### 3039



#### **Oval Fixed**

| Gunmetal    | Glass Size  | Flange Size     | Spigot Size   | Spigot |
|-------------|-------------|-----------------|---------------|--------|
|             |             |                 |               | Depth  |
| 3039/GM/168 | 67/8" x 4"  | 81/8"x 6"       | 7½"x 45/8"    | 11/4"  |
|             | 175 x 100mm | 225 x 150mm     | 192 x 117mm   | 32mm   |
| 3039/GM/218 | 8½" x 4½"   | 10½" x 6¾"      | 93/8" x 55/8" | 11/4"  |
|             | 215 x 125mm | 270 x 175mm     | 238 x 143mm   | 32mm   |
| 3039/GM/275 | 10¾" x 6"   | 141/8 " x 91/4" | 12" x 71/8"   | 13/4"  |
|             | 272 x 150mm | 358 x 237mm     | 304 x 182mm   | 45mm   |



### **Ships Portlights**

We are also able to supply larger portlights in steel or brass, either single or double opening.



# **Lightweight Portlight Frames**

Cast in brass with a polished finish, these frames are ideal for inland craft, interior vision panels and many other applications where full portlight standards are not required. Supplied without glass unless requested.



**Section Through Frame** 




| Brass       | Inside Diameter |       | Outside | e Diameter |
|-------------|-----------------|-------|---------|------------|
| 2424/BR/070 | 23/4"           | 70mm  | 5"      | 125mm      |
| 2424/BR/150 | 6"              | 150mm | 9"      | 230mm      |
| 2424/BR/185 | 71/4"           | 185mm | 10"     | 254mm      |
| 2424/BR/200 | 8"              | 200mm | 111/4"  | 285mm      |
| 2424/BR/230 | 9"              | 230mm | 113/4"  | 300mm      |
| 2424/BR/280 | 11"             | 280mm | 14½"    | 370mm      |

#### **Deck Prisms**

From the early 1900s, Davey & Company has been producing a range of deck prisms to bring natural light down below, transforming the darkest of cabins. Manufactured in England these prisms are solid glass with bronze deep frames, suitable for thinner decks, or flat frames for when the glass is rabetted into thicker decks first. Frames are also availabe chrome plated or in polished stainless steel.

2411 Rabetted



| Gunmetal        | Glass Size             | Overall Size   | Depth |
|-----------------|------------------------|----------------|-------|
| 2411/GM/225/075 | 9" x 3" 10¼" x 4⅓"     |                | 21/4" |
|                 | 229 x 75mm 260 x 124mm |                | 57mm  |
| 2411/GM/250/087 | 10" x 3½"              | 113/8" x 53/8" | 21/4" |
|                 | 254 x 89mm             | 290 x 137mm    | 57mm  |
| 2411/GM/312/112 | 12½" x 4½"             | 14½" x 6½"     | 21/2" |
|                 | 318 x 114mm            | 368 x 165mm    | 64mm  |

2414 Deep Frame



| Gunmetal    | Glass Size  | Overall Size   | Depth |
|-------------|-------------|--|-------|
| 2414/GM/225 | 9" x 3"     | 11" x 5"   | 2"    |
|             | 229 x 75mm  | 229 x 75mm 279 x 127mm   |       |
| 2414/GM/250 | 10" x 3½"   | 12 <sup>1</sup> / <sub>4</sub> " x 5 <sup>3</sup> / <sub>4</sub> " | 21/4" |
|             | 254 x 89mm  | 311 x 146mm  | 57mm  |
| 2414/GM/300 | 12" x 4"    | 14½" x 6½"   | 2½"   |
|             | 305 x 100mm | 368 x 165mm  | 64mm  |

2412 Round Prism



| Gunmetal    | Glass Diameter |       | Overal | ll Diameter | Depth |      |
|-------------|----------------|-------|--------|-------------|-------|------|
| 2412/GM/162 | 43/8"          | 112mm | 61/8"  | 156mm       | 3/4"  | 19mm |
| 2412/GM/194 | 51/2"          | 140mm | 75/8"  | 190mm       | 3/4"  | 19mm |
| 2412/GM/250 | 8"             | 200mm | 10"    | 250mm       | 3/4"  | 19mm |

2413 Melon



| Gunmetal | Glass Diameter |       | Overal | ll Diameter | Depth |       |
|----------|----------------|-------|--------|-------------|-------|-------|
| 2413/GM  | 51/2"          | 140mm | 71/2"  | 190mm       | 51/2" | 140mm |

2417 Bulls Eye-Deep Frame



| Gunmetal        | Glass Diameter |       | Overall | Diameter | Depth |      |
|-----------------|----------------|-------|---------|----------|-------|------|
| 2417/GM/206/COM | 6"             | 150mm | 81/8"   | 206mm    | 13/4" | 45mm |
| 2417/GM/260/COM | 8"             | 200mm | 101/4"  | 260mm    | 2"    | 50mm |



#### **Mushroom Ventilators**

Manufactured in gunmetal, we produce low profile vents for the coach roof and higher patterns for areas that could become awash. The high patterns have a through deck spigot and inner neoprene seal for added water protection and all vents have a 'T' handle for opening and closing.

2454 Low Pattern



| Gunmetal    | Insid | Inside Diameter |       | Inside Diameter   Flange Diameter |       | Closed Height |       | Fastenings |
|-------------|-------|-----------------|-------|-----------------------------------|-------|---------------|-------|------------|
| 2454/GM/075 | 3"    | 75mm            | 41/8" | 105mm                             | 13/8" | 35mm          | No. 8 |            |
| 2454/GM/100 | 4"    | 100mm           | 51/2" | 140mm                             | 13/8" | 35mm          | No. 8 |            |
| 2454/GM/125 | 5"    | 125mm           | 67/8" | 175mm                             | 1¾"   | 45mm          | No. 8 |            |

2453 High Pattern



| Gunmetal    | nmetal Inside Diameter Flange Diameter |       | Diameter | Closed Height |       | Fastenings |        |
|-------------|--|-------|----------|---------------|-------|------------|--------|
| 2453/GM/075 | 3"                                     | 75mm  | 51/2"    | 140mm         | 31/4" | 82mm       | No. 10 |
| 2453/GM/100 | 4"                                     | 100mm | 63/4"    | 170mm         | 33/4" | 95mm       | No. 12 |
| 2453/GM/125 | 5"                                     | 125mm | 73/4"    | 197mm         | 4"    | 100mm      | No. 12 |
| 2453/GM/150 | 6"                                     | 150mm | 81/2"    | 216mm         | 51/4" | 133mm      | No. 12 |

#### **Glazed Gunmetal Ventilator**

A versatile vent with two glazed segments in the top admitting both light and air to the cabin. Fitted with 'T' handle.

| Gunmetal | Inside | Diameter | Flang | e Diameter | Close | ed Height | Fastenings |
|----------|--------|----------|-------|------------|-------|-----------|------------|
| 2452/GM  | 41/2"  | 114mm    | 7"    | 178mm      | 23/8" | 60mm      | No. 10     |



#### **Shell Ventilator**

This attractive vent is especially popular for ventilating the engine area.

| Gunmetal   | Width |       | L   | ength | Н     | eight | Fastenings |
|------------|-------|-------|-----|-------|-------|-------|------------|
| 2467/GM/01 | 43/4" | 122mm | 6"  | 150mm | 25/8" | 65mm  | No. 8      |
| 2467/GM/02 | 63/8" | 163mm | 7½" | 190mm | 23/4" | 70mm  | No. 8      |



#### **Half Cowl Ventilator**

Cast from gunmetal, these vents are designed to fit to the sides of engine compartments. They are usually fitted in pairs, but are listed separately so that either port or starboard may be supplied individually.

| Port       | Starboard  | Height | Width | Depth | Fastenings |
|------------|------------|--------|-------|-------|------------|
| 2475/GM/LH | 2475/GM/RH | 51/2"  | 3½"   | 2½"   | No. 4      |
|            |            | 140mm  | 90mm  | 65mm  |            |





## **Spun Cowl Ventilator**

Manufactured from spun brass or stainless steel complete with polished bronze or stainless steel base and blanking cap. Vent can be locked in any direction.

| Brass       | Stainless Steel | I  | Internal |        | Flange |        | eight | Cowl  | Diameter |
|-------------|-----------------|----|----------|--------|--------|--------|-------|-------|----------|
|             |                 | D  | iameter  | Dia    | ameter |        |       |       |          |
| 2477/BR/075 | 2477/SS/075     | 3" | 75mm     | 45/8"  | 117mm  | 91/4"  | 235mm | 61/4" | 160mm    |
| 2477/BR/100 | 2477/SS/100     | 4" | 100mm    | 5"     | 125mm  | 111/4" | 286mm | 81/2" | 216m     |
| 2477/BR/125 | 2477/SS/125     | 5" | 125mm    | 75/16" | 185mm  | 143/4" | 375mm | 97/8" | 250mm    |



#### **Cast Cowl Ventilator**

Available in polished brass or chrome finish, these cast vents are supplied with matching raised deck fittings. Blanking caps are available as an optional extra.

| Brass   | Chrome  | Internal | Flange    | Height      | Cowl Diameter |
|---------|---------|----------|-----------|-------------|---------------|
|         |         | Diameter | Diameter  |             |               |
| 5400/BR | 5400/CP | 2½" 63mm | 4½" 115mm | 85/8" 220mm | 51/8" 130mm   |
| Blankir | ng Caps | Brass 5  | 5401/BR   | Chrome      | 5401/CP       |

#### **Deck Screws**

Heavy duty cast brass without spigot, polished finish. Available chrome plated to order. Supplied with key.



| Brass       | Aperture |       | Dia    | meter | Fastenings |
|-------------|----------|-------|--------|-------|------------|
| 2430/BR/050 | 2"       | 50mm  | 35/8"  | 92mm  | No. 8      |
| 2430/BR/062 | 21/2"    | 64mm  | 41/4"  | 108mm | No. 8      |
| 2430/BR/075 | 3"       | 75mm  | 43/4"  | 120mm | No. 8      |
| 2430/BR/100 | 4"       | 100mm | 61/2"  | 165mm | No. 8      |
| 2430/BR/150 | 6"       | 150mm | 81/2"  | 215mm | No. 10     |
| 2430/BR/200 | 8"       | 200mm | 105/8" | 270mm | No. 10     |



Heavy duty cast brass with BSP threaded spigot, polished finish. Available chrome plated to order. Supplied with key..

| Brass       | BSP Thread | Dia   | ameter | Fastening |  |
|-------------|------------|-------|--------|-----------|--|
| 2433/BR/037 | 1½"        | 35/8" | 93mm   | No. 8     |  |
| 2433/BR/050 | 2"         | 41/4" | 110mm  | No. 8     |  |
| 2433/BR/062 | 2½"        | 5"    | 125mm  | No. 8     |  |
| 2433/BR/075 | 3"         | 55/8" | 144mm  | No. 8     |  |
| 2433/BR/100 | 4"         | 7"    | 180mm  | No. 8     |  |



Polished brass or chrome plated, marked, 'diesel' or 'water' on the cap. The spigot takes flexible tubing and is long enough for double clamping.

| Brass      | Chrome     | Legend | Hose  | e Size | Fastenings |
|------------|------------|--------|-------|--------|------------|
| 0701/BR/36 | 0701/CP/36 | Diesel | 1½"   | 38mm   | No. 8      |
| 0701/BR/52 | 0701/CP/52 | Diesel | 2"    | 50mm   | No. 8      |
| 0702/BR    | 0702/CP    | Water  | 11/2" | 38mm   | No. 8      |

# **Brass Nameplates**



**NEW** 

| 9523/BR/DIESEL | Diesel Nameplate |
|----------------|------------------|
| 9523/BR/WATER  | Water Nameplate  |



#### **Fuel Tank Vent**

Brass finish or chrome plated.

| Brass                | Chrome  |  |  |  |  |
|----------------------|---------|--|--|--|--|
| 2435/BR              | 2435/CP |  |  |  |  |
| For 5/8" / 16mm hose |         |  |  |  |  |



#### **Cleats**

Davey & Co. produce a wide range of bronze and galvanised cleats. The items on these pages are those currently in production, but other patterns and sizes are available to special order. Please enquire if the item you need is not shown here. Most gunmetal items can be chrome plated on request.

1084 Pillar Cleat



| Gunmetal    | Galvanised  | Length |       | Base Width |      | Fastenings |     |
|-------------|-------------|--------|-------|------------|------|------------|-----|
| 1084/GM/100 | 1084/GA/100 | 4"     | 100mm | 7/8"       | 22mm | 3/16"      | 5mm |
| 1084/GM/125 | 1084/GA/125 | 5"     | 125mm | 1"         | 25mm | 1/4"       | 6mm |
| 1084/GM/150 | 1084/GA/150 | 6"     | 150mm | 11/8"      | 28mm | 1/4"       | 6mm |
| 1084/GM/200 | 1084/GA/200 | 8"     | 200mm | 13/8"      | 36mm | 5/16"      | 8mm |
| 1084/GM/250 | 1084/GA/250 | 10"    | 250mm | 15/8"      | 40mm | 5/16"      | 8mm |

1073 Jamb Cleat



| Gunmetal    | Length    |       | Base Width |      | Fastenings   |
|-------------|-----------|-------|------------|------|--------------|
| 1073/GM/075 | 3" 75mm   |       | 5/8"       | 16mm | No. 6 screw  |
| 1073/GM/100 | 4½" 105mm |       | 3/4"       | 19mm | No. 8 screw  |
| 1073/GM/125 | 5"        | 125mm | 1"         | 25mm | No. 10 screw |
| 1073/GM/150 | 6"        | 150mm | 1"         | 25mm | No. 12 screw |
| 1073/GM/175 | 7"        | 175mm | 1"         | 25mm | No. 14 screw |

1077 Flat Top Cleat



| Gunmetal    | Galvanised  | Length |       | Base Width |      | Fastenings   |
|-------------|-------------|--------|-------|------------|------|--------------|
| 1077/GM/100 | 1077/GA/100 | 4"     | 100mm | 11/4"      | 32mm | No. 8 screw  |
| 1077/GM/125 | 1077/GA/125 | 5"     | 125mm | 1½"        | 38mm | No. 8 screw  |
| 1077/GM/150 | 1077/GA/150 | 57/8"  | 150mm | 15/8"      | 40mm | No. 10 screw |

1078 Open Top Cleat



| Gunmetal    | Length |       | Base Width |      | Fastenings |     |
|-------------|--------|-------|------------|------|------------|-----|
| 1078/GM/100 | 4"     | 100mm | 7/8"       | 22mm | 3/16"      | 5mm |
| 1078/GM/125 | 5"     | 125mm | 1"         | 25mm | 1/4"       | 6mm |
| 1078/GM/150 | 6"     | 150mm | 11/8"      | 28mm | 1/4"       | 6mm |
| 1078/GM/175 | 7"     | 175mm | 11/4"      | 32mm | 5/16"      | 8mm |

1089/BR/048



1089 Tubular Jamb Cleat



Part No. Length **Base Width** Max. **Fastenings** Line Size 1089/BR/048 11/8" 48mm 19mm 6mm No. 6 screw 1089/GM/LH/081 31/4" 82mm 22mm 10mm No. 8 screw 1089/GM/LH/087 31/2" 89mm 7/8" 22 mm12mm No. 8 screw 31/4" <sup>7</sup>∕8" 1089/GM/RH/081 No. 8 screw 82mm 22 mm10mm 7/8" 1089/GM/RH/087 89mm 22mm No. 8 screw

1070 Horn Cleat



1075 Tall Horn Cleat



The  $3\frac{1}{4}$ " and  $3\frac{1}{2}$ " cleats are available in left or right hand. The  $1\frac{1}{8}$ " is forged brass and the rope is cleated from the top.

| Gunmetal    | Length |       | Base Width |      | Fastenings       |  |
|-------------|--------|-------|------------|------|------------------|--|
| 1070/GM/075 | 31/8"  | 79mm  | 7/8"       | 22mm | No. 6 screw (x2) |  |
| 1070/GM/100 | 4"     | 100mm | 11/8"      | 28mm | No. 8 screw (x2) |  |
| 1070/GM/150 | 6"     | 150mm | 11/4"      | 32mm | No. 8 screw (x4) |  |
| 1075/GM/100 | 4"     | 100mm | 13/8 "     | 35mm | No. 8 screw (x2) |  |
| 1075/GM/125 | 5"     | 125mm | 15/8"      | 42mm | No.10 screw (x2) |  |
| 1075/GM/150 | 53/4"  | 148mm | 2"         | 50mm | No.10 screw (x4) |  |

The 1075 pattern is much heavier duty than the 1070 pattern. Some of the horn cleats are also available in galvanised iron.



#### 1098 Torpedo Cleat



| Gunmetal    | Head Length | Base Length | Base Width | Fastenings  |
|-------------|-------------|-------------|------------|-------------|
| 1098/GM/087 | 3½" 89mm    | 21/8" 73mm  | 11/4" 32mm | No. 6 screw |
| 1098/GM/112 | 4½" 114mm   | 43/8" 112mm | 1½" 38mm   | No. 8 screw |
| 1098/CP/087 | 3½" 89mm    | 21/8" 73mm  | 1¼" 32mm   | No. 6 screw |
| 1098/CP/112 | 4½" 114mm   | 43/8" 112mm | 1½" 38mm   | No. 8 screw |

Also available with a smaller head in relation to the base, in CP only.

1086 Thames Cleat



| Gunmetal    | Horn Length |       | <b>Base Dimensions</b>               | Fastenings |     |
|-------------|-------------|-------|--------------------------------------|------------|-----|
| 1086/GM/150 | 6"          | 150mm | 5" x 1¾"                             | 3/16"      | 5mm |
|             |             |       | 125mm x 45mm                         |            |     |
| 1086/GM/200 | 8"          | 200mm | 7" x 2 <sup>1</sup> / <sub>4</sub> " | 5/16"      | 8mm |
|             |             |       | 175mm x 56mm                         |            |     |

Please note a 10" size is also available to special order.

1088 Bar Cleat - Bolt Through



| Gunmetal    | O.A. Height      |      | O.A. Height Base Dimensions |              |
|-------------|------------------|------|-----------------------------|--------------|
|             | Above Base Plate |      |                             |              |
| 1088/GM/162 | 2½"              | 64mm | 6½" x 2¼"                   | 4" x ½6"     |
|             |                  |      | 165mm x 57mm                | 100mm x 11mm |
| 1088/GM/238 | 31/4"            | 82mm | 9½" x 2½"                   | 6" x 5/8"    |
|             |                  |      | 241mm x 64mm                | 150mm x 16mm |

Please note that the oval teak bar is not supplied with this item.

1099 Bar Cleat – Screw Down



| Gunmetal | O.A. Height | <b>Base Dimensions</b> | Fasteners                          |  |
|----------|-------------|------------------------|------------------------------------|--|
| 1099/GM  | 2½" 64mm    | 21/8" x 11/2"          | <sup>3</sup> / <sub>16</sub> " 5mm |  |
|          |             | 73mm x 38mm            |                                    |  |

Please note that the oval teak bar is not supplied with this item. Brackets are sold singularly, therefore two need to be ordered to make one cleat.

#### **NEW**



#### **Tufnol Cleats**

Strong, lightweight and resistant to the marine environment, these genuine Tufnol cleats will give excellent service for many years.

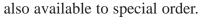


|             | Type                       | Le    | ngth  |
|-------------|----------------------------|-------|-------|
| 1091/00/105 | Jamming Cleat with base    | 41/4" | 107mm |
| 1091/00/135 | Jamming Cleat with base    | 5"    | 125mm |
| 1091/00/150 | Jamming Cleat without base | 6"    | 150mm |
| 1091/00/200 | Double Cleat               | 8"    | 200mm |
| 1091/00/280 | Double Cleat               | 11"   | 280mm |



#### **Wooden Cleats**

In teak or varnished ash, these cleats add warmth and style to any vessel. Larger sizes up to 20" are





| Ash         | Teak        | Length |       | Length Base |      | Width |
|-------------|-------------|--------|-------|-------------|------|-------|
| 1097/AH/100 | 1097/TK/100 | 4"     | 100mm | 5/8"        | 16mm |       |
| 1097/AH/125 | 1097/TK/125 | 5"     | 125mm | 3/4"        | 19mm |       |
| 1097/AH/150 | 1097/TK/150 | 6"     | 150mm | 3/4"        | 19mm |       |
| 1097/AH/200 | 1097/TK/200 | 8"     | 200mm | 15/16"      | 24mm |       |
| 1097/AH/250 | 1097/TK/250 | 10"    | 150mm | 11/4"       | 32mm |       |
| 1097/AH/300 | 1097/TK/300 | 12"    | 300mm | 1½"         | 38mm |       |



# **Bollard Cleats**

1079



| Gunmetal    | Galvanised  | Length   |       | Base Dia. |       | Fastenings |     |
|-------------|-------------|----------|-------|-----------|-------|------------|-----|
| 1079/GM/125 | 1079/GA/125 | 5" 125mm |       | 21/2"     | 65mm  | 1/4"       | 6mm |
| 1079/GM/150 | 1079/GA/150 | 6" 150mm |       | 31/2"     | 90mm  | 1/4"       | 6mm |
| 1079/GM/187 | 1079/GA/187 | 7½"      | 187mm | 43/4"     | 120mm | 5/16"      | 8mm |
| 1079/GM/225 | 1079/GA/225 | 9" 225mm |       | 5"        | 125mm | 5/16"      | 8mm |

1080



| Gunmetal    | Galvanised  | I        | Length |       | e Dia. | Bolt Size    |
|-------------|-------------|----------|--------|-------|--------|--------------|
| 1080/GM/100 | 1080/GA/100 | 4" 100mm |        | 21/4" | 57mm   | 3½" x ½"     |
|             |             |          |        |       |        | 89mm x 11mm  |
| 1080/GM/125 | 1080/GA/125 | 5"       | 125mm  | 25/8" | 67mm   | 4" x ½"      |
|             |             |          |        |       |        | 100mm x 12mm |
| 1080/GM/150 | 1080/GA/150 | 6"       | 150mm  | 23/4" | 70mm   | 4½" x ½"     |
|             |             |          |        |       |        | 108mm x 12mm |

1081



| Gunmetal    | Galvanised  | Length   |       | Base Dia. |      | Fastenings  |     |
|-------------|-------------|----------|-------|-----------|------|-------------|-----|
| 1081/GM/062 | -           | 2½" 62mm |       | 2"        | 50mm | No. 8 screw |     |
| 1081/GM/100 | 1081/GA/100 | 4" 100mm |       | 23/4"     | 70mm | No.10 screw |     |
| 1081/GM/125 | 1081/GA/125 | 5"       | 125mm | 3"        | 75mm | 3/16"       | 5mm |
| 1081/GM/150 | 1081/GA/150 | 6" 150mm |       | 31/4"     | 83mm | 1/4"        | 6mm |

1082



| Part Number |            | Length | Base Dia. | Bolt Size    |
|-------------|------------|--------|-----------|--------------|
| 1082/GM/150 | Galvanised | 6"     | 33/8"     | 4½" x 3/8"   |
|             |            | 150mm  | 85mm      | 115mm x 10mm |
| 1082/GM/150 | Gunmetal   | 6"     | 33/8"     | 4½" x ½"     |
| 1082/CP/150 | Chrome     | 150mm  | 85mm      | 115mm x 12mm |

This relatively new addition to the Davey range allows for the security of both bolt and screw fixing on the same cleat.



# **Mooring Bitt**

| Gunmetal | Arm Length | <b>Base Dimensions</b> | Height | Fastenings |
|----------|------------|------------------------|--------|------------|
| 1150/GM  | 6½"        | 5" x 5"                | 41/8"  | 5/16"      |
|          |            | 125mm x 125mm          | 105mm  | 8mm        |



### **Bollards**

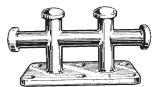
Davey bollards come in a variety of shapes and sizes, in both polished gunmetal and galvanised iron. In addition to those shown here, we have a selection of other sizes and patterns available for casting to special order. Please enquire if the item, or size, you need is not shown here.





| Gunmetal    | Galvanised  | Arm                                    | Base          | Height | Fastenings |
|-------------|-------------|--|---------------|--------|------------|
|             |             | Length                                 | Dimensions    |        |            |
| 1137/GM/118 | 1137/GA/118 | <b>4</b> <sup>5</sup> / <sub>8</sub> " | 5" x 3¾"      | 5"     | 1/4"       |
|             |             | 117mm                                  | 125mm x 95mm  | 125mm  | 6mm        |
| 1137/GM/150 | 1137/GA/150 | 61/4"                                  | 57/8" x 45/8" | 7"     | 5/16"      |
|             |             | 159mm                                  | 149mm x 117mm | 178mm  | 8mm        |
| 1137/GM/187 | 1137/GA/187 | 7½"                                    | 7" x 5½"      | 81/4"  | 3/8"       |
|             |             | 190mm                                  | 178mm x 140mm | 210mm  | 10mm       |

1138




| Part Number |            | Length | Height | Base L x W  | Fastenings |
|-------------|------------|--------|--------|-------------|------------|
| 1138/GM/220 | Gunmetal   | 81/2"  | 43/8"  | 7" x 2¾"    | 1/4"       |
| 1138/BR/220 | Brass      | 220mm  | 110mm  | 180 x 70mm  | 6mm        |
| 1138/GA/360 | Galvanised | 141/4" | 81/12" | 12" x 4½"   | 3/8"       |
|             |            | 360mm  | 215mm  | 300 x 115mm | 10mm       |

1127 Raked 12"



| Gunmetal    | Galvanised  | Length | <b>Base Dimensions</b> | Fastenings |
|-------------|-------------|--------|------------------------|------------|
| 1127/GM/300 | 1127/GA/300 | 12"    | 113/8" x 31/2"         | 3/8"       |
|             |             | 300mm  | 290mm x 89mm           | 10mm       |
| 1127/GM/450 | 1127/GA/450 | 18"    | 18" x 5½"              | 1/2"       |
|             |             | 457mm  | 457mm x 140mm          | 12mm       |

1127



This bollard is also available in 24" to special order. Please note that the 12" version has raked pillars and the 18" and 24" are upright.



| Gunmetal    | Galvanised  | Length   | n Bas    | se Width | Fastenings |     |
|-------------|-------------|----------|----------|----------|------------|-----|
| 1126/GM/100 | 1126/GA/100 | 4" 1001  | mm 1½"   | 28mm     | 3/16"      | 5mm |
| 1126/GM/150 | 1126/GA/150 | 6" 1501  | mm 1½"   | 38mm     | 1/4"       | 6mm |
| 1126/GM/200 | 1126/GA/200 | 8" 2001  | mm 17/8" | 48mm     | 5/16"      | 8mm |
| 1126/GM/250 | 1126/GA/250 | 10" 2501 | mm 2½"   | 57mm     | 5/16"      | 8mm |



The 1132 high pattern bollard is also available to special order in sizes 13", 15" and 18", in both gunmetal and galvanised iron.



### **Deck Fairleads**

Davey & Company produce a wide range of fairleads in both gunmetal and galvanised iron. In addition to those shown here, we have other patterns available for casting to special order. Most gunmetal items can be chrome plated on request.

1111 Straight Fairlead



1112 Handed Fairlead



# **Straight Pattern**

| Gunmetal    | Galvanised  | Length |       | W      | idth | Ap             | erture     | Fastenings |
|-------------|-------------|--------|-------|--------|------|----------------|------------|------------|
| 1111/GM/100 | 1111/GA/100 | 4"     | 100mm | 7/8"   | 22mm | 13/8" x 5/8"   | 35 x 16mm  | No. 8      |
| 1111/GM/125 | 1111/GA/125 | 5"     | 125mm | 1"     | 25mm | 11/8" x 3/4"   | 48 x 20mm  | No. 10     |
| 1111/GM/150 | 1111/GA/150 | 6"     | 150mm | 13/16" | 30mm | 21/4" x 15/16" | 57 x 24mm  | No. 12     |
| 1111/GM/175 | -           | 7"     | 175mm | 13/8"  | 34mm | 2½" x 1"       | 64 x 25mm  | No. 14     |
| 1111/GM/200 | 1111/GA/200 | 8"     | 200mm | 13/8"  | 35mm | 21/8" x 11/8"  | 74 x 30mm  | 6mm        |
| 1111/GM/225 | -           | 9"     | 228mm | 1½"    | 38mm | 31/4" x 11/4"  | 82 x 31mm  | 8mm        |
| 1111/GM/250 | 1111/GA/250 | 10"    | 255mm | 13/4"  | 45mm | 3¾" x 1½"      | 97 x 35mm  | 8mm        |
| 1111/GM/300 | 1111/GA/300 | 12"    | 300mm | 21/16" | 55mm | 4½" x 2"       | 115 x 50mm | 8mm        |

We can also produce larger, heavy duty straight fairleads 14" to 24". Part No. 1104.

### **Handed Pattern - Gunmetal**

| Left Hand      | Right Hand     | Length |       | V     | Vidth | Aperture      |            | Fastenings |
|----------------|----------------|--------|-------|-------|-------|---------------|------------|------------|
| 1112/GM/LH/100 | 1112/GM/RH/100 | 4"     | 100mm | 3/4"  | 19mm  | 11/8" x 5/8"  | 28 x 16mm  | No. 8      |
| 1112/GM/LH/125 | 1112/GM/RH/125 | 5"     | 127mm | 1"    | 25mm  | 1½" x ¾"      | 38 x 20mm  | No. 10     |
| 1112/GM/LH/150 | 1112/GM/RH/150 | 6"     | 150mm | 11/4" | 32mm  | 13/4" x 7/8"  | 44 x 22mm  | No. 12     |
| 1112/GM/LH/200 | 1112/GM/RH/200 | 8"     | 203mm | 1½"   | 37mm  | 2½" x 1¼"     | 64 x 32mm  | 6mm        |
| 1112/GM/LH/225 | 1112/GM/RH/225 | 9"     | 228mm | 1½"   | 38mm  | 21/8" x 13/8" | 73 x 34mm  | 8mm        |
| 1112/GM/LH/250 | 1112/GM/RH/250 | 10"    | 255mm | 17/8" | 48mm  | 31/4" x 11/2" | 83 x 38mm  | 8mm        |
| 1112/GM/LH/300 | 1112/GM/RH/300 | 113/4" | 300mm | 21/8" | 55mm  | 3¾" x 1½"     | 95 x 48mm  | 8mm        |
| 1112/GM/LH/350 | 1112/GM/RH/350 | 14"    | 360mm | 23/4" | 70mm  | 4½" x 2½"     | 114 x 64mm | 12mm       |

### Handed Pattern - Galvanised

| Left Hand      | Right Hand     | Length |       | V     | Vidth | Apo           | erture     | Fastenings |
|----------------|----------------|--------|-------|-------|-------|---------------|------------|------------|
| 1112/GA/LH/100 | 1112/GA/RH/100 | 4"     | 100mm | 3/4"  | 19mm  | 11/8" x 5/8"  | 28 x 16mm  | No. 8      |
| 1112/GA/LH/125 | 1112/GA/RH/125 | 5"     | 127mm | 1"    | 25mm  | 1½" x ¾"      | 38 x 20mm  | No. 10     |
| 1112/GA/LH/150 | 1112/GA/RH/150 | 6"     | 150mm | 11/4" | 32mm  | 13/4" x 7/8"  | 44 x 22mm  | No. 12     |
| 1112/GA/LH/200 | 1112/GA/RH/200 | 8"     | 203mm | 1½"   | 37mm  | 2½" x 1¼"     | 64 x 32mm  | 6mm        |
| 1112/GA/LH/250 | 1112/GA/RH/250 | 10"    | 255mm | 11/8" | 48mm  | 31/4" x 11/2" | 83 x 38mm  | 8mm        |
| 1112/GA/LH/300 | 1112/GA/RH/300 | 11¾"   | 300mm | 21/8" | 55mm  | 3¾" x 1¾"     | 95 x 48mm  | 8mm        |
| 1112/GA/LH/350 | 1112/GA/RH/350 | 14"    | 360mm | 23/4" | 70mm  | 4½" x 2½"     | 114 x 64mm | 12mm       |

1102 Closed Fairlead



| Gunmetal     | Length |                   | Width       | Aperture    | Fastenings                                       |
|--------------|--------|-------------------|-------------|-------------|--|
| 1102/GM/100  | 4"     | 100mm             | 11/16" 18mm | <u> </u>    | <del>                                     </del> |
| 1102/GM1/100 | 4      | 10011111          | 716 1011111 | 178 X 78    | No. 8 (x2)                                       |
|              |        |                   |             | 35mm x 15mm |  |
| 1102/GM/150  | 6"     | 150mm 15/16" 24mi |             | 2" x 1/8"   | No. 10 (x2)                                      |
|              |        |                   |             | 50mm x 22mm |  |
| 1102/GM/200  | 8"     | 200mm             | 13/8" 35mm  | 3½" x 1½"   | No. 14 (x4)                                      |
|              |        |                   |             | 90mm x 28mm |  |



1109 Straight Lipped Fairlead



| Gunmetal    | I  | Length |      | Vidth  | Aperture     | Fastenings |
|-------------|----|--------|------|--------|--------------|------------|
| 1109/GM/100 | 4" | 100mm  | 7/8" | 22mm   | 13/8" x 1/2" | No. 8      |
|             |    |        |      |        | 35 x 13mm    |            |
| 1109/GM/150 | 6" | 150mm  | 1"   | 25mm   | 2" x 1/8"    | No. 8      |
|             |    |        |      |        | 50 x 22mm    |            |
| 1109/GM/200 | 8" | 203mm  | 1½'  | ' 38mm | 3" x 11/8"   | No. 12     |
|             |    |        |      |        | 75 x 30mm    |            |

1113 Handed Lipped Fairlead



| Gunmetai       |                |        |       |              |            |
|----------------|----------------|--------|-------|--------------|------------|
| Left Hand      | Right Hand     | Length | Width | Aperture     | Fastenings |
| 1113/GM/LH/100 | 1113/GM/RH/100 | 4"     | 7/8"  | 11/4" x 5/8" | No. 8      |
|                |                | 100mm  | 22mm  | 32 x 16mm    |            |
| 1113/GM/LH/150 | 1113/GM/RH/150 | 6"     | 1"    | 2" x 1/8"    | No. 8      |
|                |                | 150mm  | 25mm  | 50 x 22mm    |            |
| 1113/GM/LH/200 | 1113/GM/RH/200 | 8"     | 11/4" | 2½" x 1½"    | No. 14     |
|                |                | 203mm  | 32mm  | 65 x 28mm    |            |

1115 Lock Over Handed Lipped Fairlead



| Gunmetal       |                |        |       |   |            |
|----------------|----------------|--------|-------|---|------------|
| Left Hand      | Right Hand     | Length | Width | Aperture  | Fastenings |
| 1115/GM/LH/100 | 1115/GM/RH/100 | 4"     | 7/8"  | 13/4" x 5/8"  | No. 8      |
|                |                | 100mm  | 22mm  | 45 x 16mm   |            |
| 1115/GM/LH/150 | 1115/GM/RH/150 | 6"     | 11/4" | 2" x 1/8"   | No. 10     |
|                |                | 150mm  | 32mm  | 50 x 22mm   |            |
| 1115/GM/LH/165 | 1115/GM/RH/165 | 7"     | 11/4" | 21/4" x 1"  | No. 12     |
|                |                | 180mm  | 32mm  | 57 x 25mm   |            |
| 1115/GM/LH/200 | 1115/GM/RH/200 | 8"     | 1½"   | 2 <sup>3</sup> / <sub>4</sub> " x 1 <sup>1</sup> / <sub>8</sub> " | No. 14     |
|                |                | 205mm  | 38mm  | 70 x 28mm   |            |

1120 & 1121 Straight Sunken Fairlead

NEW

**NEW** 



| Gunmetal    | Length |       | Width |      | Aperture  | Fastenings |           |        |
|-------------|--------|-------|-------|------|-----------|------------|-----------|--------|
| 1120/GM/200 | 8"     | 203mm | 1"    | 25mm | 3¾" x 1¼" | No. 12     |           |        |
| 1121/GM/200 | 8"     | 203mm | 1½"   | 38mm | 95 x 32mm | No. 14     |           |        |
| Galvanised  | 8"     |       | 1½"   |      | 3¾" x 1¼" |            |           |        |
| 1121/GA/200 | 2      | 203mm | 38mm  |      | 38mm      |            | 95 x 32mm | No. 14 |

1122 Handed Sunken Fairlead



| Left Hand      | Right Hand     | Length | Width | Aperture      | Fastenings |
|----------------|----------------|--------|-------|---------------|------------|
| Gunmetal       | Gunmetal       |        |       |               |            |
| 1122/GM/LH/200 | 1122/GM/RH/200 | 9"     | 1½"   | 31/8" x 11/4" | No.14      |
| Galvanised     | Galvanised     | 228mm  | 38mm  | 79 x 32mm     |            |
| 1122/GA/LH/200 | 1122/GA/RH/200 |        |       |               |            |

1124 Semi Sunk Fairlead



| Gunmetal    | Length | Width | Aperture  | Fastenings |
|-------------|--------|-------|-----------|------------|
| 1124/GM/180 | 71/4"  | 11/4" | 2½" x 1½" | No.12      |
|             | 184mm  | 31mm  | 54 x 34mm |            |

1107 Fairlead with Roller



| Gunmetal    | Galvanised  | Length | Width | Aperture   | Fastenings |
|-------------|-------------|--------|-------|------------|------------|
| 1107/GM/300 | 1107/GA/300 | 121/4" | 23/4" | 4½" x 2¼"  | 16mm       |
|             |             | 310mm  | 70mm  | 115 x 55mm |            |
| 1107/GM/400 | 1107/GA/400 | 16"    | 31/4" | 6½" x 2¾"  | 18mm       |
|             |             | 405mm  | 83mm  | 160 x 70mm |            |



# **Windscreen Fittings**

The set consists of one centre and one pair of side brackets cast in gunmetal and chrome plated. Supplied without glass.



|             | Centre Bracket | Side Bracket |  |
|-------------|----------------|--------------|--|
|             | Height Heigh   |              |  |
| 8750/CP/222 | 93/8" 238mm    | 3½" 89mm     |  |
| 8750/CP/287 | 12" 300mm      | 3½" 89mm     |  |

#### **Sheet Leads**

Polished gunmetal leads to pass sheets and control lines along side decks or through cockpit coamings etc.







Gunmetal Internal Width Height Dia Overall Overall 9401/GM 15/8" 1½" 1/2" 12mm41mm 38mm 9408/GM 5/8" 21/4" 1" 16mm 58mm 25mm 9412/GM 5/8" 2" 21/8" 16mm 50mm 54mm

# **Bronze U-Bolts & Lignum Vitae Sheet Leads**

Lignum Vitae bullseyes secured with phosphor bronze U-bolts or gunmetal screwdown bindings. The U-bolts are also available for use on their own.








| U-Bolt      | 9400/PB/06 | 9400/PB/08 |  |
|-------------|------------|------------|--|
| only        |            |            |  |
| U-Bolt      | 9402/PB/12 | 9402/PB/16 |  |
| Sheet Lead  |            |            |  |
| Screwdown   | 9400/GM/12 | 9400/GM/16 |  |
| Sheet Lead  |            |            |  |
| U-Bolt Stud | 13/4"      | 2"         |  |
| Length      | 44mm       | 50mm       |  |
| U-Bolt      | 1/4"       | 5/16"      |  |
| Size        | 6mm        | 8mm        |  |
| Bullseye    | 1/2"       | 5/8"       |  |
| Hole Size   | 12mm       | 16mm       |  |

#### **Coaming Leads**

These leads, which are cast in gunmetal and then polished, are invaluable for passing lines through coamings. The two sheaved variety is designed for applications where the required lead is obliquely through the coaming.





| Gunmetal        | No of   | Max  | Size Overall | Coaming   |
|-----------------|---------|------|--------------|-----------|
|                 | Sheaves | Rope |              | Thickness |
| 9415/GM/012/019 | 1       | 8mm  | 2¾" x 1½"    | 1/2"      |
|                 |         |      | 70 x 41mm    | 12mm      |
| 9415/GM/016/031 | 1       | 10mm | 3½6" x 2"    | 5/8"      |
|                 |         |      | 87 x 50mm    | 15mm      |
| 9416/GM/012/019 | 2       | 8mm  | 4" x 1%6"    | 1/2"      |
|                 |         |      | 100 x 40mm   | 12mm      |
| 9416/GM/016/031 | 2       | 10mm | 5" x 2"      | 5/8"      |
|                 |         |      | 125 x 50mm   | 15mm      |



### **Chain Pipes**

Traditional curved pattern chain pipes cast in gunmetal or galvanised iron. Chrome available to special order.



| Gunmetal    | Galvanised  | Internal Dia |      | Height |       | Chain Size |       |
|-------------|-------------|--------------|------|--------|-------|------------|-------|
| 2633/GM/037 | 2633/GA/037 | 11/2"        | 38mm | 31/4"  | 83mm  | 1/4"       | 6mm   |
| 2633/GM/044 | 2633/GA/044 | 13/4"        | 44mm | 31/2"  | 92mm  | 5/16"      | 8mm   |
| 2633/GM/050 | 2633/GA/050 | 2"           | 50mm | 4"     | 100mm | 3/8"       | 9.5mm |
| 2633/GM/062 | 2633/GA/062 | 21/2"        | 64mm | 41/2"  | 114mm | 7/16"      | 11mm  |
| 2633/GM/075 | 2633/GA/075 | 3"           | 75mm | 51/4"  | 133mm | %16"       | 14mm  |

# **Hawse Pipes**

Cast only in galvanised iron. The pipe is at an angle of approximately 50° to the flanges and the holes in the flanges are drilled to allow through bolting.



| Galvanised  | Pipe Dia |       | Bulwark Max Thickness |       |
|-------------|----------|-------|-----------------------|-------|
| 2638/GA/075 | 3"       | 75mm  | 3"                    | 75mm  |
| 2638/GA/100 | 4"       | 100mm | 4"                    | 100mm |
| 2638/GA/125 | 5"       | 125mm | 43/4"                 | 120mm |
| 2638/GA/150 | 6"       | 150mm | 51/2"                 | 140mm |

# **Through Bulwark Fairleads**

These fairleads are cast in gunmetal in two equal halves and supplied undrilled. For screw fixing the holes should be drilled un-aligned and for through bolting, or through riveting with copper nails, the holes should be aligned. After riveting with copper nails, careful polishing will render the fastenings almost invisible.





| Gunmetal    | Aperture      | Overall Size  | Bulwark   |
|-------------|---------------|---------------|-----------|
|             | Dimensions    |               | Thickness |
| 2639/GM/110 | 23/8" x 13/4" | 41/4" x 31/4" | 3/4"      |
|             | 60mm x 45mm   | 108mm x 83mm  | 20mm      |
| 2639/GM/145 | 3½" x 2"      | 55/8" x 41/8" | 11/4"     |
|             | 88mm x 50mm   | 142mm x 105mm | 32mm      |

# **Drain Plug**

Cast in gunmetal with washer fitted. If leaving a dinghy or launch afloat, this fitting does allow for a positively closed drain.



| Gunmetal   | ]     | Bore | Cut-   | out Dia | Flange | Diameter | Hull  | Thickness |
|------------|-------|------|--------|---------|--------|----------|-------|-----------|
| 1441/GM/12 | 1/2"  | 12mm | 3/4"   | 19mm    | 15/8"  | 42mm     | 5/16" | 8mm       |
| 1441/GM/19 | 3/4"  | 19mm | 1"     | 25mm    | 2"     | 50mm     | 3/8"  | 10mm      |
| 1441/GM/25 | 1"    | 25mm | 13/16" | 30mm    | 21/8"  | 54mm     | 3/8"  | 10mm      |
| 1441/GM/32 | 11/4" | 32mm | 1½"    | 38mm    | 21/2"  | 65mm     | 3/8"  | 10mm      |


# D L

# **Deck Hardware & Exterior Fittings**

### Rudder Gear

We have a large selection of rudder gear, in both polished gunmetal and galvanised iron, to suit a wide range of craft from small dinghies to larger day boats and small cruisers.







Available in gunmetal to suit lightweight dinghies up to about 8' long. This item is sold as a set, consisting of two transom gudgeons and two rudder pintles. The rudder pintles have an offset single strap, which can either be fitted to one side of a narrow rudder blade or within a wider one.

| Gunmetal    | Pintle Diameter | Length of Strap |
|-------------|-----------------|-----------------|
| 1589/GM/WBI | 5/16" 8mm       | 2½" 64mm        |



Suitable for the wider rudder, this set is still relatively lightweight and ideal for the heavier, small to medium size dinghy.

| Gunmetal    | Pintle   | Inside Strap Length |        | Inside Strap |
|-------------|----------|---------------------|--------|--------------|
|             | Diameter | Gudgeon             | Pintle | Width        |
| 1589/GM/MCN | 5/16"    | 4"                  | 21/2"  | 21/8"        |
|             | 8mm      | 100mm               | 64mm   | 54mm         |

## **Standard Duty Rudder Gear**

Available in cast and polished gunmetal in four sizes and galvanised iron in 1" strap width. Sold as a 4-part set.



| Gunmetal    | Galvanised  | Pintle<br>Diameter | Inside Strap Length |        | Inside<br>Strap |
|-------------|-------------|--------------------|---------------------|--------|-----------------|
|             |             |                    | Gudgeon             | Pintle | Width           |
| 1589/GM/019 | -           | 7/16"              | 7/14"               | 41/4"  | 3/4"            |
|             |             | 11mm               | 185mm               | 105mm  | 19mm            |
| 1589/GM/025 | 1589/GA/025 | 1/2"               | 7"                  | 4"     | 1"              |
|             |             | 12mm               | 175mm               | 100mm  | 25mm            |
| 1589/GM/044 | -           | 1/2"               | 81/4"               | 5"     | 13/4"           |
|             |             | 12mm               | 210mm               | 125mm  | 44mm            |
| 1589/GM/056 | -           | 1/2"               | 6½"                 | 6½"    | 23/16"          |
|             |             | 12mm               | 165mm               | 165mm  | 56mm            |





# **Heavy Duty Rudder Gear**

Cast in gunmetal for the larger day boat or small cruiser, this range has heavy duty straps and ½" pins for additional strength. The rudder gudgeon is canted by approximately 3 degrees.

| Part No. | Description | Pintle / Hole       | Between     | Inside Strap |
|----------|-------------|---------------------|-------------|--------------|
|          |             | Diameter Straps Len |             | Length       |
| 1916/GM  | Rudder      | ½" 12.5mm           | 41/8" 105mm | 4" 100mm     |
|          | pintle      |                     |             |              |
| 1917/GM  | Rudder      | ½" 12.5mm           | 2½" 65mm    | 4" 100mm     |
|          | pintle      |                     |             |              |
| 1918/GM  | Rudder      | ½" 12.5mm           | 2½" 65mm    | 6" 150mm     |
|          | gudgeon     |                     |             |              |
| 1919/GM  | Transom     | ½" 12.5mm           | -           | -            |
|          | gudgeon     |                     |             |              |
| 1920/GM  | Transom     | ½" 12.5mm           | -           | -            |
|          | pintle      |                     |             |              |



# **Tiller Fitting**

Cast in gunmetal and ready to fit an insert appropriate to your rudder stock.



| Gunmetal | Between Straps | Length Overall |  |
|----------|----------------|----------------|--|
| 1909/GM  | 15/16" 35mm    | 8" 200mm       |  |



### **Gallows**

| Gunmetal       | Item              | Tube Size |      |
|----------------|-------------------|-----------|------|
| 9592/GM/32     | 81/4" Frame 11/4" |           | 32mm |
| 9592/GM/SKT/32 | Small Socket      | 11/4"     | 32mm |
| 9592/GM/39     | 9½" Frame         | 1½" 39mm  |      |
| 9592/GM/SKT/39 | Large Socket      | 1½" 39mm  |      |



# **Boom Crutch Sockets**

| Gunmetal | Galvanised | Base Dims.    | Inside Dims. |
|----------|------------|---------------|--------------|
| 9591/GM  | 9591/GA    | 53/8" x 23/4" | 2½" x 1"     |
|          |            | 137 x 68mm    | 64 x 25mm    |



# **Bronze Centreboard Winch**

| Drum Diameter   | 83/4"  | 220mm |
|-----------------|--------|-------|
| Shaft Diameter  | 13/16" | 22mm  |
| Base Jaw Width  | 27/8"  | 72mm  |
| Base Jaw Length | 61/4"  | 158mm |
| Power Advantage | 10:1   |       |

Part No. 3769/GM

# **Keel or Rubbing Band**

Available in brass or galvanised iron with feather edge rather than the thicker half round style. Supplied in lengths of approximately 3 metres.



| Brass       | V     | Vidth | Thi   | ckness |
|-------------|-------|-------|-------|--------|
| 5081/BR/010 | 3/8"  | 10mm  | 1/8"  | 3mm    |
| 5081/BR/012 | 1/2"  | 12mm  | 1/8"  | 3mm    |
| 5081/BR/015 | 5/8"  | 15mm  | 3/16" | 5mm    |
| 5081/BR/019 | 3/4"  | 20mm  | 3/16" | 5mm    |
| 5081/BR/025 | 1"    | 25mm  | 3/16" | 5mm    |
| Galvanised  |       |       |       |        |
| 5087/GA/019 | 3/4"  | 20mm  | 1/4"  | 6mm    |
| 5087/GA/025 | 1"    | 25mm  | 1/4"  | 6mm    |
| 5087/GA/031 | 11/4" | 32mm  | 1/4"  | 6mm    |
| 5087/GA/037 | 1½"   | 38mm  | 1/4"  | 6mm    |
| 5087/GA/050 | 2"    | 50mm  | 3/8"  | 10mm   |





#### **Bronze Stanchions**

Cast in gunmetal and with a polished finish, these tapered stanchions are 1" diameter at the base and are available in three heights. A separate triangular base fitting suits all three stanchions.

| STANCHIONS  |            |
|-------------|------------|
| Gunmetal    | Height     |
| 1655/GM/500 | 19½" 500mm |
| 1655/GM/625 | 24½" 625mm |
| 1655/GM/750 | 29½" 750mm |
| BASE        |            |
| 1657/GM     | 2½" 65mm   |

### **Bronze Stanchions with Fixed Base**

We can supply two models cast in one piece. Pattern 1652 is with a round base and pattern 1653 has a heavy duty square base with upstand to allow fixing to deck and wash strake or toerail.

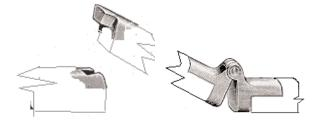
| Gunmetal    | Height |       | Holes | Base Dims   |               |  |
|-------------|--------|-------|-------|-------------|---------------|--|
| 1652/GM/457 | 18"    | 457mm | 1     | 3"          | 75mm Diameter |  |
| 1653/GM/480 | 18½"   | 480mm | 1     | 3¾" x 2¼"   | 95 x 57mm     |  |
| 1653/GM/700 | 27½"   | 700mm | 2     | 3¾" x 25/8" | 95 x 67mm     |  |

### **Rail Hinge**

1652

Cast in gunmetal and polished.

1653



| Gunmetal    | To Suit Rail Size   |
|-------------|---|
| 8956/GM/082 | 31/4" x 13/4"   |
|             | 82 x 44mm   |
| 8956/GM/094 | 3 <sup>3</sup> / <sub>4</sub> " x 1 <sup>1</sup> / <sub>2</sub> " |
|             | 95 x 38mm   |

#### **Handrail Stanchions**

Cast in brass with a choice of heavy duty or a lighter pattern, these stanchions are available as open brackets and with closed ends. All types can be supplied chrome plated to special order.



# **Heavy Duty**

| Open       | Closed     | Rail Diameter | Base Dia | Height | Fastenings  |
|------------|------------|---------------|----------|--------|-------------|
| 1663/BR/31 | 1664/BR/31 | 11/4"         | 21/4"    | 23/4"  | 4 off No 10 |
|            |            | 32mm          | 58mm     | 70mm   |             |
| 1663/BR/37 | 1664/BR/37 | 1½"           | 21/4"    | 3"     | 4 off No 10 |
|            |            | 38mm          | 58mm     | 78mm   |             |



### **Lighter Pattern**

| Open    | Closed  | Rail Diameter | Base Dia | Height | Fastenings |
|---------|---------|---------------|----------|--------|------------|
| 0470/BR | 0471/BR | 13/16"        | 25/8"    | 23/4"  | 3 off No 8 |
|         |         | 30mm          | 67mm     | 70mm   |            |



# **Flagstaff Sockets**

Available in polished gunmetal or galvanised, raked or straight. The 9575 pattern is raked and has a cast cleat and button.



### **Straight**

| Gunmetal    | Galvanised  | Sta   | aff Dia | Bas   | se Dia | Не    | eight | Faste | nings |
|-------------|-------------|-------|---------|-------|--------|-------|-------|-------|-------|
| 9570/GM/016 | -           | 5/8"  | 16mm    | 21/4" | 58mm   | 21/4" | 58mm  | 4 off | No 8  |
| 9570/GM/019 | 9570/GA/019 | 3/4"  | 19mm    | 21/4" | 58mm   | 21/2" | 63mm  | 4 off | No 8  |
| 9570/GM/025 | 9570/GA/025 | 1"    | 25mm    | 21/2" | 63mm   | 27/8" | 72mm  | 4 off | No 8  |
| 9570/GM/031 | 9570/GA/031 | 11/4" | 31mm    | 3"    | 75mm   | 27/8" | 72mm  | 4 off | No 8  |



#### Raked

| Gunmetal    | Galvanised  | Sta   | aff Dia | Bas   | se Dia | He    | eight | Faste | enings |
|-------------|-------------|-------|---------|-------|--------|-------|-------|-------|--------|
| 9571/GM/019 | 9571/GA/019 | 3/4"  | 19mm    | 21/4" | 58mm   | 21/2" | 65mm  | 4 off | No 8   |
| 9571/GM/025 | 9571/GA/025 | 1     | 25mm    | 21/2" | 63mm   | 23/4" | 70mm  | 4 off | No 8   |
| 9571/GM/031 | 9571/GA/031 | 11/4" | 31mm    | 3"    | 75mm   | 23/4" | 70mm  | 4 off | No 10  |



#### **Raked with Cleat and Button**

| Gunmetal    | Staf  | f Dia | Bas   | se Dia | Н     | eight | Fast  | enings |
|-------------|-------|-------|-------|--------|-------|-------|-------|--------|
| 9575/GM/025 | 1"    | 25mm  | 3     | 75mm   | 23/4" | 70mm  | 4 off | No 8   |
| 9575/GM/031 | 11/4" | 31mm  | 31/2" | 90mm   | 31/8" | 78mm  | 4 off | No 10  |
| 9575/GM/037 | 1½"   | 38mm  | 33/4" | 95mm   | 31/2" | 90mm  | 4 off | No 10  |

### **Dutch Style Flagstaff Sockets**

Designed for traditional Dutch Vessels, these gunmetal flagstaff sockets are mounted on the trailing edge of the rudder. The mounting faces are slightly curved to allow for the rudder shape.



| Gunmetal    | Type    | Staff Diameter | Length O.A.                             | Faste | nings |
|-------------|---------|----------------|---|-------|-------|
| 9567/GM/034 | Upright | 11/4"          | 11/4" 73/4"                             |       | No.8  |
|             |         | 34mm           | 198mm                                   |       |       |
| 9568/GM/025 | Raked   | 1"             | <b>5</b> <sup>3</sup> / <sub>4</sub> '' | 3 off | No.8  |
|             |         | 25mm           | 145mm                                   |       |       |
| 9569/GM/034 | Raked   | 11/4"          | <b>7</b> <sup>3</sup> / <sub>4</sub> '' | 3 off | No.8  |
|             |         | 25mm           | 198mm                                   |       |       |



# **Engine Control Lever**

A simple but well proven engine control lever with an effective twist lock action. Available in polished brass or chrome plated.

| Brass   | Chrome  | <b>Base Dimensions</b> | Height |
|---------|---------|------------------------|--------|
| 9626/BR | 9626/CP | 3½" x ½"               | 5"     |
|         |         | 90 x 22mm              | 125mm  |



## **Binnacle Rings**

Cast in brass or galvanised iron. Note that the corner detail varies with material.



8781/BR



Corner detail for galvanised rings

| Brass   | Galvanised  | Base Size   |           |  |
|---------|-------------|---|-----------|--|
| 8781/BR | -           | 2½ x 2"   | 64 x 50mm |  |
| -       | 8781/GA/056 | 2½ x 1¾"  | 57 x 44mm |  |
| -       | 8781/GA/069 | 2 <sup>3</sup> / <sub>4</sub> x 2 <sup>1</sup> / <sub>8</sub> " | 70 x 54mm |  |

### **Lacing Hooks and Eyes**

The low profile pattern is cast in gunmetal and the standard pattern stamped in brass. Both are also available in a chrome plate finish.

Low Profile





|      | Gunmetal | Chrome  | Length     | Width      | Height    |
|------|----------|---------|------------|------------|-----------|
| Hook | 9502/GM  | 9502/CP | 1¾" 45mm   | 5/8" 16mm  | 5/16" 8mm |
| Eye  | 9504/GM  | 9504/CP | 15/8" 41mm | 7/16" 11mm | 3/8" 9mm  |

**Standard Pattern** 





|      | Brass   | Chrome  | Length     | Width     | Height     |
|------|---------|---------|------------|-----------|------------|
| Eye  | 9507/BR | 9507/CP | 1¾" 45mm   | %16" 13mm | ½" 12mm    |
| Hook | 9508/BR | 9508/CP | 15/8" 41mm | 5/8" 16mm | 7/16" 11mm |

# **Stanchion Eyebolt/Tensioner**

Cast brass eyes with a stainless steel stud.



|         | Stud Length |      | Stu   | d Dia | Eye ID |      |
|---------|-------------|------|-------|-------|--------|------|
| 1779/BR | 23/4"       | 70mm | 5/16" | 8mm   | 11/16" | 17mm |

# **Mooring or Bow Eye**

A heavy duty cast brass eye complete with stainless steel stud.



|         | Stud Length |     | Stud Dia |      | Eye ID |      |
|---------|-------------|-----|----------|------|--------|------|
| 1780/BR | 3 "         | 75m | 3/8"     | 10mm | 1"     | 25mm |

### **Fender Eye Plates**

Available in square or diamond pattern, in barrelled gunmetal, polished gunmetal, chrome plate and galvanised finishes.



| Square Pattern wi | th 4 fixing holes | Eye Dia | Base Dims   | Fastenings |
|-------------------|-------------------|---------|-------------|------------|
| 9384/CP           | Chrome Plated     |         |             |            |
| 9384/GA           | Galvanised Iron   | 3/4"    | 1¾" x 1½6"  | 4 off      |
| 9384/GM           | Gunmetal          | 19mm    | 44mm x 37mm | No. 8      |
| 9384/GM/POL       | Polished Gunmetal |         |             |            |



| Diamond Pattern  | with 2 fixing holes | Eye Dia | Base Dims     | Fastenings |
|------------------|---------------------|---------|---------------|------------|
| 9385/CP          | Chrome Plated       |         |               |            |
| 9385/GA          | Galvanised Iron     | 1/2"    | 11/8" x 11/8" | 2 off      |
| 9385/GM Gunmetal |                     | 13mm    | 28mm x 28mm   | No. 8      |
| 9385/GM/POL      | Polished Gunmetal   |         |               |            |



# **Silicon Bronze Eyebolts**

#### NEW



|            | Shaft Diameter |      | Shaft I | Length | Eye I.D.                       |      |
|------------|----------------|------|---------|--------|--------------------------------|------|
| 1707/SB/08 | 5/16"          | 8mm  | 31/8"   | 32mm   | <sup>7</sup> / <sub>16</sub> " | 11mm |
| 1707/SB/10 | 3/8"           | 10mm | 4"      | 100mm  | 1/2"                           | 12mm |
| 1707/SB/12 | 1/2"           | 12mm | 41/2"   | 11.5mm | 1/2"                           | 13mm |

# **Galvanised Eyebolts and Screws**



|            | Type  | Sha   | nk dia | Shai  | nk length | Ey     | ye ID |
|------------|-------|-------|--------|-------|-----------|--------|-------|
| 1708/GA/06 | bolt  | 1/4"  | 6mm    | 21/2" | 64mm      | 3/8"   | 10mm  |
| 1708/GA/08 | bolt  | 5/16" | 8mm    | 41/4" | 108mm     | 3/8"   | 10mm  |
| 1708/GA/10 | bolt  | 3/8"  | 10mm   | 41/2" | 114mm     | 7/16"  | 11mm  |
| 1708/GA/12 | bolt  | 1/2"  | 12mm   | 51/4" | 133mm     | 11/16" | 18mm  |
| 1708/GA/16 | bolt  | 5/8"  | 16mm   | 6"    | 150mm     | 7/8"   | 22mm  |
| 1708/GA/20 | bolt  | 3/4"  | 20mm   | 61/2" | 165mm     | 1"     | 25mm  |
|            |       |       |        |       |           |        |       |
| 1709/GA/06 | screw | 1/4"  | 6mm    | 2"    | 50mm      | 3/8"   | 10mm  |
| 1709/GA/08 | screw | 5/16" | 8mm    | 21/2" | 64mm      | 7/16"  | 11mm  |
| 1709/GA/10 | screw | 3/8"  | 10mm   | 3"    | 75mm      | 1/2"   | 12mm  |
| 1709/GA/12 | screw | 1/2"  | 12mm   | 4"    | 100mm     | 9/16"  | 14mm  |

# **Galvanised Ringbolts and Screws**



|            | Type  | Sha   | nk dia | Shai  | nk length | Ri    | ng ID |
|------------|-------|-------|--------|-------|-----------|-------|-------|
| 1774/GA/06 | bolt  | 1/4"  | 6mm    | 21/2" | 64mm      | 13/4" | 44mm  |
| 1774/GA/08 | bolt  | 5/16" | 8mm    | 41/4" | 108mm     | 2"    | 50mm  |
| 1774/GA/10 | bolt  | 3/8"  | 10mm   | 41/2" | 114mm     | 21/2" | 64mm  |
| 1774/GA/12 | bolt  | 1/2"  | 12mm   | 51/4" | 133mm     | 21/2" | 64mm  |
| 1774/GA/16 | bolt  | 5/8"  | 16mm   | 6"    | 150mm     | 3"    | 75mm  |
| 1774/GA/20 | bolt  | 3/4"  | 20mm   | 61/2" | 165mm     | 31/2" | 75mm  |
|            |       |       |        |       |           |       |       |
| 1773/GA/06 | screw | 1/4"  | 6mm    | 2"    | 50mm      | 1½"   | 38mm  |
| 1773/GA/08 | screw | 5/16" | 8mm    | 21/4" | 57mm      | 13/4" | 44mm  |
| 1773/GA/10 | screw | 3/8"  | 10mm   | 3"    | 75mm      | 2"    | 50mm  |
| 1773/GA/12 | screw | 1/2"  | 12mm   | 4"    | 100mm     | 21/2" | 64mm  |

# Ringbolt

Cast in brass and available in brass or chrome plate finish.



|   | Brass   | Chrome  | Sha  | ank dia | Shan  | k Length | Ri    | ng ID |
|---|---------|---------|------|---------|-------|----------|-------|-------|
| Ī | 0631/BR | 0631/CP | 3/8" | 10mm    | 21/8" | 55mm     | 11/4" | 32mm  |
| Ī | 0630/BR | 0630/CP | 1/2" | 12mm    | 23/4" | 72mm     | 13/4" | 45mm  |



**Boarding Ladder Fittings** 

Supplied in polished gunmetal and sold as a 4-piece set. Brass hinges for longer ladders and spare eyes also available.

| Part No.    | Item         |
|-------------|--------------|
| 9622/GM/SET | Complete Set |
| 9622/GM/E   | Spare Eyes   |
| 9622/BR/H   | Brass Hinges |



## **Stemhead Fittings**

The Davey range of bow fittings will suit craft from dinghies to substantial keel boats and work boats. Manufactured in gunmetal and galvanised iron, they suit a chain range from ½" to ½".



# **Stemhead Fitting**

Cast in gunmetal with a polished finish, this strong stemhead fitting takes the load down the front of the stem and is suitable for craft up to around 18 foot.

| Gunmetal | Inside | Inside     | Width | Height     |
|----------|--------|------------|-------|------------|
|          | Length | Angle      |       | Above Stem |
| 3727/GM  | 6"     | 85 degrees | 1"    | 15/16"     |
|          | 150mm  |            | 25mm  | 34mm       |



### **Lightweight Stemhead Fitting**

Cast in gunmetal this stemhead fitting is suitable for dinghies up to around 12 foot.

| Gunmetal | Length    | Front Strap | Width                              |  |
|----------|-----------|-------------|------------------------------------|--|
| 3729/GM  | 4¼" 110mm | 2½" 60mm    | <sup>3</sup> / <sub>4</sub> " 20mm |  |



#### **Side Fitting Stemhead Roller**

Available in gunmetal or galvanised iron to suit chain from  $\frac{1}{4}$ " to  $\frac{3}{8}$ ". The outer cheek curves inwards to help chain retention. Can be screwed or through bolted to the stem.

| Gunmetal   | Galvanised | Length | Width | Chain Size | Roller Size |
|------------|------------|--------|-------|------------|-------------|
| 1108/GM/08 | 1108/GA/08 | 61/2"  | 2"    | 5/16"      | 2" x 1½"    |
|            |            | 156mm  | 50mm  | 8mm        | 50 x 38mm   |
| 1108/GM/10 | 1108/GA/10 | 71/8"  | 21/2" | 3/8"       | 2½ x 1¾"    |
|            |            | 183mm  | 62mm  | 10mm       | 62 x 44mm   |



#### **Side Fitting Stemhead Roller-Through Bolt**

In galvanised iron only, this rugged fitting has a higher outer cheek and fixing bolt through the brass bushed roller.

| Galvanised | Length | Width | Chain Size | Roller Size |
|------------|--------|-------|------------|-------------|
| 1106/GA/08 | 7½"    | 1½"   | 5/16"      | 1½" x 1¼"   |
|            | 190mm  | 38mm  | 8mm        | 38 x 32mm   |



### **Centre Fitting Stemhead Roller**

In gunmetal and galvanised iron this fitting will suit a wide variety of foredecks. The base of the larger size has a small lip to the front.

| Gunmetal   | Galvanised | Roller Size | Base Length | Base Width |
|------------|------------|-------------|-------------|------------|
| 1125/GM/06 | 1125/GA/06 | 1¾" x 1¼"   | 4½" 110mm   | 3½" 75mm   |
|            |            | 45 x 32mm   |             |            |
| 1125/GM/08 | 1125/GA/08 | 2" x 1½"    | 4" 100mm    | 3¾" 95mm   |
|            |            | 50 x 38mm   |             |            |



#### **Rowlocks**

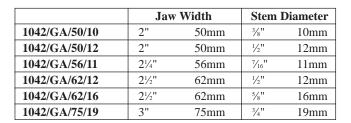
We have a wide variety of galvanised and gunmetal rowlocks to suit most rowing craft. All come complete with sockets, which we also list separately for ordering as spares or additions. Please note that we supply rowlocks as singles, **not** as pairs.

### **Galvanised**









| 1049/GA/50/10 | 2"    | 50mm | 3/8"  | 10mm |
|---------------|-------|------|-------|------|
| 1049/GA/50/12 | 2"    | 50mm | 1/2"  | 12mm |
| 1049/GA/56/11 | 21/4" | 56mm | 7/16" | 11mm |
| 1049/GA/62/12 | 21/2" | 62mm | 1/2"  | 12mm |
| 1049/GA/62/16 | 2½"   | 62mm | 5/8"  | 16mm |

### **Captive Rowlocks**

| 1057/GA/50/12 | 2"    | 50mm | 1/2" | 12mm |
|---------------|-------|------|------|------|
| 1057/GA/62/12 | 21/2" | 62mm | 1/2" | 12mm |

#### **Sockets**

| <b>Top Mount Socket</b> | Side Mount Socket | Stem Diameter |
|-------------------------|-------------------|---------------|
| 1046/GA/10              | 1051/GA/10        | 3/8"          |
| 1046/GA/11              | 1051/GA/11        | 7/16"         |
| 1046/GA/12              | 1051/GA/12        | 1/2"          |
| 1046/GA/16              | _                 | 5/8"          |
| 1046/GA/19              | _                 | 3/4"          |

#### Gunmetal

1051/GA





**NEW** 









Gunmetal rowlocks are a delightful addition to any fine rowing craft. It should be noted however that as this is a softer material it is not suitable for heavy rowing. If additional strength is required, moving up to a larger size would be worth considering.

|            | Jaw Width |      | Stem Diameter |      |
|------------|-----------|------|---------------|------|
| 1066/GM/45 | 13/4"     | 45mm | 7/16"         | 11mm |
| 1066/GM/50 | 2"        | 50mm | 1/2"          | 12mm |
| 1040/GM    | 21/2"     | 62mm | 5/8"          | 16mm |
| 1056/GM    | 15/8"     | 42mm | 9/16"         | 15mm |
| 1049/GM/50 | 2"        | 50mm | 1/2"          | 12mm |

# **Captive Rowlocks**

|  | 1050/GM | 2" | 50mm | 1/2" | 12mm |
|--|---------|----|------|------|------|
|--|---------|----|------|------|------|

#### **Sockets**

| <b>Top Mount Socket</b> | Side Mount Socket | Stem | Diameter |
|-------------------------|-------------------|------|----------|
| 1066/GM/SKT             | 1051/GM           | 1/2" | 12mm     |
| 1040/GM/SKT             | _                 | 5/8" | 16mm     |
| _                       | 1910/GM           | 1/2" | 12mm     |




### **Boathooks and Staves**

Boathook ends are supplied in polished gunmetal or galvanised iron and are all cast except for 1015, which is fabricated from sheet steel.



| Gunmetal    | Galvanised  | Length | Stave |
|-------------|-------------|--------|-------|
|             |             |        | Dia   |
| 1000/GM     | -           | 6"     | 11/4" |
|             |             | 150mm  | 32mm  |
| -           | 1001/GA/150 | 6"     | 11/8" |
|             |             | 150mm  | 29mm  |
| 1001/GM/200 | 1001/GA/200 | 8"     | 1½"   |
|             |             | 200mm  | 38mm  |
| 1001/GM/250 | 1001/GA/250 | 10"    | 1½"   |
|             |             | 250mm  | 38mm  |
| -           | 1015/GA/200 | 8"     | 11/2" |
|             |             | 200mm  | 38mm  |
| -           | 1015/GA/250 | 10"    | 1½"   |
|             |             | 250mm  | 38mm  |
| -           | 1015/GA/300 | 12"    | 13/4" |
|             |             | 300mm  | 44mm  |
| -           | 1015/GA/350 | 14"    | 2"    |
|             |             | 350mm  | 50mm  |
| 1018/GM/150 | 1018/GA/150 | 6"     | 11/4" |
|             |             | 150mm  | 32mm  |
| 1018/GM/200 | 1018/GA/200 | 8"     | 1½"   |
|             |             | 200mm  | 38mm  |
| 1019/GM/200 | 1019/GA/200 | 8"     | 1½"   |
|             |             | 200mm  | 38mm  |



### 'Grabit' Boathook

The original, and still the best boathook for attaching a line to a mooring buoy or ring. Cast in aluminium bronze, which is as tough as steel, one sweep with the grabit leaves the boat secure whilst a permanent mooring is attached.

|             | L   | ength | For St | tave Dia. |
|-------------|-----|-------|--------|-----------|
| 1025/AB/250 | 10" | 250mm | 1½"    | 38mm      |

#### **Boathook Staves**

Made from the finest quality ash, one end is rounded and the other is left plain for fitting to the boathook head.

|                 | Length     | Diameter   |                 | Length     | Diameter |
|-----------------|------------|------------|-----------------|------------|----------|
| 1012/OO/1800/28 | 6' 1800mm  | 11/8" 29mm | 1012/OO/3000/37 | 10' 3000mm | 1½" 38mm |
| 1012/OO/1800/32 | 6' 1800mm  | 1¼" 32mm   | 1012/OO/3600/37 | 12' 3600mm | 1½" 38mm |
| 1012/OO/2400/32 | 8' 2400mm  | 1¼" 32mm   | 1012/OO/4200/37 | 14' 4200mm | 1½" 38mm |
| 1012/OO/2400/37 | 8' 2400mm  | 1½" 38mm   | 1012/OO/4800/37 | 16' 4800mm | 1½" 38mm |
| 1012/OO/3000/32 | 10' 3000mm | 1¼" 32mm   |                 |            |          |



#### **Boat Badge**

The finishing touch for a small dinghy or launch, this badge is sandblasted ready for painting. Traditionally, the hollow centre would frame a miniature picture of the club or owners burgee.

|         | Out       | side Oval     | Inside Oval |             |  |
|---------|-----------|---------------|-------------|-------------|--|
| 9525/BR | 5½" x 4½" | 138mm x 110mm | 3½" x 2½"   | 90mm x 65mm |  |





**Wykeham Martin Furling Gear** 

**Mast Bands** 

**Davey Ash Blocks** 

**Deck Leads** 

**Shroud Plates** 

**Gaff Span Shackles** 

**Brass Track & Slides** 

**Spinnaker Pole Fittings** 

**Highfield Levers** 

**Rigging Screws** 

**Tufnol Type Blocks** 

**Belaying Pins** 


**Bowsprit Plates** 

**Shackles & Thimbles** 

**Snap Shackles** 

**Parrel Beads** 

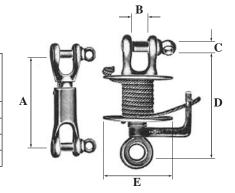




# **Wykeham Martin Furling Gear**

In continuous production for around 100 years, this traditional furling gear has been successfully fitted to thousands of boats worldwide. Cast in bronze from the original patterns, the parts are carefully machined, polished and assembled by English craftsmen to produce a beautiful and efficient furling system. Fitted with stainless steel thrust races to ensure free running and easy sail furling. An information leaflet is available on request.

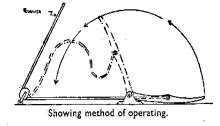
|               |               |      |           |       | L   | )IIIICII | 510115 1 | 11 111111 | 3   |
|---------------|---------------|------|-----------|-------|-----|----------|----------|-----------|-----|
| Top Swivel    | Drum          | Size | Approx.   |       | A   | В        | C        | D         | E   |
|               |               |      | Sail Area |       |     |          |          |           |     |
|               |               |      | sq. ft    | sq. m |     |          |          |           |     |
| 9443/GM/01/TS | 9443/GM/01/DR | 1    | 50        | 5     | 72  | 10       | eye      | 85        | 62  |
| 9443/GM/2B/TS | 9443/GM/2B/DR | 2B   | 100       | 10    | 100 | 18       | 11       | 128       | 85  |
| 9443/GM/3B/TS | 9443/GM/3B/DR | 3B   | 200       | 20    | 110 | 20       | 12       | 135       | 95  |
| 9443/GM/4B/TS | 9443/GM/4B/DR | 4B   | 350       | 35    | 150 | 28       | 16       | 165       | 150 |



### **Highfields Pattern Running Backstay Lever**

Gunmetal channel section, polished outside and pivoted with two side bolts leaving the channel clear for the wire to lie in. When the lever is down the wire is below the pivot point therefore the greater the stress, the more firmly the runner is locked. Quick release devise also available.






| Lever      | Size No | Wire | Lever Length |       | Base Size   |            |  |
|------------|---------|------|--------------|-------|---|------------|--|
| 2655/GM/00 | 0       | 5mm  | 8" 200mm     |       | 3½" x 1¾6"  | 89 x 30mm  |  |
| 2655/GM/01 | 1       | 6mm  | 10"          | 250mm | 3¾" x 1¾"   | 95 x 35mm  |  |
| 2655/GM/02 | 2       | 8mm  | 16"          | 406mm | 5" x 1¾"  | 125 x 46mm |  |
| 2655/GM/03 | 3       | 10mm | 23½" 597mm   |       | 7 <sup>3</sup> / <sub>4</sub> " x 2 <sup>5</sup> / <sub>8</sub> " | 196 x 67mm |  |

# **Traditional Ash Mast Hoops**

Traditional mast hoops made from ash and copper riveted, finished with 2 coats of linseed oil. Also available with stainless steel bolts so that the hoop can be fitted to a stepped mast. Other sizes also available.



#### **NEW**

| Inside   | Copper      | Bolted      |
|----------|-------------|-------------|
| Diameter | Riveted     |             |
| 6"       | 0960/AH/150 | 0961/AH/150 |
| 7"       | 0960/AH/175 | 0961/AH/175 |
| 8"       | 0960/AH/200 | 0961/AH/200 |
| 9"       | 0960/AH/225 | 0961/AH/225 |
| 10"      | 0960/AH/250 | 0961/AH/250 |
| 12"      | 0960/AH/300 | 0961/AH/300 |



#### **Mast Bands**

Cast in gunmetal or galvanised iron, they are available with either two or four eyes.





| Gunmetal    | Galvanised  | No of | Inte  | rnal dia. |
|-------------|-------------|-------|-------|-----------|
|             |             | Eyes  |       |           |
| 3416/GM/038 | -           | 2     | 1½"   | 38mm      |
| 3416/GM/050 | 3416/GA/050 | 2     | 2"    | 50mm      |
| 3416/GM/062 | 3416/GA/062 | 2     | 21/2" | 62mm      |
| 3416/GM/075 | 3416/GA/075 | 2     | 3"    | 75mm      |
| 3416/GM/087 | 3416/GA/087 | 2     | 31/2" | 87mm      |
| 3416/GM/100 | 3416/GA/100 | 2     | 4"    | 100mm     |
| 3418/GM/050 | 3418/GA/050 | 4     | 2"    | 50mm      |
| 3418/GM/062 | 3418/GA/062 | 4     | 21/2" | 62mm      |
| 3418/GM/075 | 3418/GA/075 | 4     | 3"    | 75mm      |
| 3418/GM/087 | 3418/GA/087 | 4     | 3½"   | 87mm      |
| 3418/GM/100 | 3418/GA/100 | 4     | 4"    | 100mm     |

# **Sliding Gooseneck**



This all brass dinghy fitting consists of a spike on a gooseneck with tangs and thumb screw for adjustment. Supplied with 12" (300mm) of brass internal track, size %" (16mm).

Part No. 3401/BR

# Halfband & Spike

Available in gunmetal or galvanised iron.



| Gunmetal    | Galvanised  | Jaw   | width |
|-------------|-------------|-------|-------|
| 3402/GM/050 | -           | 2"    | 50mm  |
| 3402/GM/062 | 3402/GA/062 | 21/2" | 62mm  |
| 3402/GM/075 | 3402/GA/075 | 3"    | 75mm  |
| 3402/GM/087 | 3402/GA/087 | 31/2" | 87mm  |

Tack







#### **Boom Fittings**

Tack and clew fittings cast in gunmetal. The clew fitting has a double swivel tang, and the tack has a square hole for use with roller reefing.

| Part No       | Description           | Diameter |      |  |
|---------------|-----------------------|----------|------|--|
| 9446/GM/T/050 | Tack Boom End Fitting | 2"       | 50mm |  |
| 9446/GM/C/050 | Clew Boom End Fitting | 2"       | 50mm |  |



# **Bronze Reefing Claw**

Cast in aluminium bronze, which is a very tough alloy, this product is particularly suited to its purpose, being very stiff and strong yet without excessive bulk.

| Part No     | Inside Diameter |        |  |  |  |
|-------------|-----------------|--------|--|--|--|
| 9447/AB/100 | 4"              | 100 mm |  |  |  |
| 9447/AB/125 | 5"              | 125 mm |  |  |  |



#### **Parrel Beads**

Turned from Ash and treated with Linseed Oil.

| Part No.    | Length x   | Bore      |      |
|-------------|--|-----------|------|
| 0924/00/022 | 7/8" x 7/8"  | 22 x 22mm | 6mm  |
| 0924/00/035 | 13/8" x 11/8"  | 35 x 28mm | 8mm  |
| 0924/00/044 | 1¾" x 1¾"  | 44 x 35mm | 10mm |
| 0924/00/050 | 2"x 15/8"  | 50 x 42mm | 12mm |
| 0924/00/070 | 2 <sup>3</sup> / <sub>4</sub> " x 2 <sup>3</sup> / <sub>16</sub> " | 70 x 55mm | 18mm |



### **Shroud and Bowsprit Plates**

Manufactured in gunmetal and galvanised iron. To ensure correct positioning of the plates to the vessel, the gunmetal versions are now supplied undrilled, thus allowing the fitter to drill fixing holes that correspond to the boats strong points.



| Gunmetal    | Galvanised  | Type           | Lengt | th Overall |
|-------------|-------------|----------------|-------|------------|
| 9471/GM/075 | _           | Shroud plate   | 3"    | 75mm       |
| 9471/GM/100 | 9471/GA/100 | Shroud plate   | 4"    | 100mm      |
| 9471/GM/150 | 9471/GA/150 | Shroud plate   | 6"    | 150mm      |
| 9471/GM/200 | 9471/GA/200 | Shroud plate   | 8"    | 200mm      |
| 9471/GM/250 | 9471/GA/250 | Shroud plate   | 10"   | 250mm      |
| 9471/GM/300 | 9471/GA/300 | Shroud plate   | 12"   | 300mm      |
| 9471/GM/400 | 9471/GA/400 | Shroud plate   | 16"   | 400mm      |
|             |             |                |       |            |
| 9472/GM/100 | 9472/GA/100 | Bowsprit plate | 4"    | 100mm      |
| 9472/GM/150 | 9472/GA/150 | Bowsprit plate | 6"    | 150mm      |
| 9472/GM/200 | 9472/GA/200 | Bowsprit plate | 8"    | 200mm      |
| 9472/GM/250 | 9472/GA/250 | Bowsprit plate | 10"   | 250mm      |
| 9472/GM/300 | 9472/GA/300 | Bowsprit plate | 12"   | 300mm      |

### **Bronze Rigging Screws & Toggles**

Manufactured from high tensile silicon aluminium bronze, the bodies are forged and the forks and toggles are machined from solid bar for extra strength. They are fitted with stainless steel clevis pins as standard, although bronze pins could be supplied at special request. These rigging screws and toggles exceed the breaking loads of modern high strength wire ropes and are equally suited to more traditional materials. Supplied in a polished bronze finish, this range has the strength and beauty to suit all types of fine craft.



| Rigging    | UNF                | Wire   | Length Fully |                        | Lengt  | Length Fully |                                | Fork   |       | Pin    | Min. Break |
|------------|--------------------|--------|--------------|------------------------|--------|--------------|--------------------------------|--------|-------|--------|------------|
| Screw      | Thread             | Size   | (            | Open Closed Width Dia. |        | Dia.         | Load. kgs                      |        |       |        |            |
| 1387/SA/06 | 1/4"               | 3-4mm  | 9"           | 228mm                  | 57/8"  | 149mm        | 1/4"                           | 6.3mm  | 1/4"  | 6.2mm  | 1447       |
| 1387/SA/08 | 5/16"              | 4-5mm  | 101/8"       | 258mm                  | 63/4"  | 172mm        | 5/16"                          | 8.0mm  | 5/16" | 7.9mm  | 2343       |
| 1387/SA/10 | 3/8"               | 5-6mm  | 11"          | 280mm                  | 73/8"  | 188mm        | 3/8"                           | 9.5mm  | 3/8"  | 9.4mm  | 3597       |
| 1387/SA/11 | 7/ <sub>16</sub> " | 6-7mm  | 13"          | 330mm                  | 9"     | 228mm        | <sup>7</sup> / <sub>16</sub> " | 11.2mm | 7/16" | 10.9mm | 4853       |
| 1387/SA/12 | 1/2"               | 7-8mm  | 14"          | 355mm                  | 93/4"  | 247mm        | 1/2"                           | 12.7mm | 1/2"  | 12.7mm | 6599       |
| 1387/SA/16 | 5/8"               | 8-10mm | 161/4"       | 414mm                  | 113/8" | 287mm        | 5/8"                           | 16.0mm | 5/8"  | 15.6mm | 10631      |
| 1387/SA/19 | 3/4"               | 12mm   | 21½"         | 548mm                  | 141/4" | 361mm        | 3/4"                           | 19.1mm | 3/4"  | 18.5mm | 14467      |

All lengths are given as pin centre to pin centre.



| Toggle     | Size  | Length  |           | Fo    | rk Width | Pin Dia. |        |  |
|------------|-------|---------|-----------|-------|----------|----------|--------|--|
| 1388/SA/06 | 1/4"  | 11/8"   | 28.5mm    | 1/4"  | 6.3mm    | 1/4"     | 6.2mm  |  |
| 1388/SA/08 | 5/16" | 1½"     | ½" 38.1mm |       | 8.0mm    | 5/16"    | 7.9mm  |  |
| 1388/SA/10 | 3/8"  | 13/4"   | 44.0mm    | 3/8"  | 9.5mm    | 3/8"     | 9.4mm  |  |
| 1388/SA/11 | 5/16" | 25/16"  | 58.0mm    | 7/16" | 11.2mm   | 7/16"    | 10.9mm |  |
| 1388/SA/12 | 1/2"  | 211/16" | 68.0mm    | 1/2"  | 12.7mm   | 1/2"     | 12.7mm |  |
| 1388/SA/16 | 3/4"  | 23/4"   | 70.0mm    | 3/4"  | 16.0mm   | 5/8"     | 15.6mm |  |
| 1388/SA/19 | 3/4"  | 31/4"   | 82.0mm    | 3/4"  | 129.1mm  | 3/4"     | 18.5mm |  |

All lengths are given as pin centre to hole centre.



# **Galvanised Rigging Screw**

Closed body fork and fork rigging screw with lock nuts. Hot dipped galvanised.



| Galvanised     | Thread Size |      | Lengt | th of Body |
|----------------|-------------|------|-------|------------|
| 1371/GA/06/100 | 1/4"        | 6mm  | 4"    | 100mm      |
| 1371/GA/08/112 | 5/16"       | 8mm  | 41/2" | 112mm      |
| 1371/GA/10/125 | 3/8"        | 10mm | 5"    | 125mm      |
| 1371/GA/12/200 | 1/2"        | 12mm | 8"    | 200mm      |
| 1371/GA/16/225 | 5/8"        | 16mm | 9"    | 225mm      |

# **Ships Pattern Rigging Screw**

Galvanised tubular fork & eye rigging screw with metric threads. Shackle and thimble optional extras. Available tested and stamped with certificate to special order.



| Galvanised     | Thread Size |      | <b>Body Length</b> |       | Proof    |  |
|----------------|-------------|------|--------------------|-------|----------|--|
|                |             |      |                    |       | Load kgs |  |
| 1370/GA/10/150 | 3/8"        | 10mm | 6"                 | 152mm | 400      |  |
| 1370/GA/12/225 | 1/2"        | 12mm | 9"                 | 229mm | 1000     |  |
| 1370/GA/16/225 | 5/8"        | 16mm | 9"                 | 229mm | 1400     |  |
| 1370/GA/19/225 | 3/4"        | 20mm | 9"                 | 229mm | 2000     |  |

Larger sizes available to order.



#### **Pelican Hook**

Cast in gunmetal and polished. 4" (100mm) long overall. Part No. 1390/GM

### **Belaying Pins**

Available in gunmetal, brass, galvanised iron and turned ash.



| Gunmetal    | Brass       | Galvanised  | O.A.   | Stem   | Stem     |
|-------------|-------------|-------------|--------|--------|----------|
|             |             |             | Length | Length | Diameter |
| -           | 1634/BR/156 | 1634/GA/156 | 61/4"  | 33/4"  | 3/8"     |
|             |             |             | 158mm  | 95mm   | 10mm     |
| -           | 1634/BR/187 | 1634/GA/187 | 7½"    | 41/2"  | 1/2"     |
|             |             |             | 190mm  | 114mm  | 12mm     |
| 1634/GM/231 | -           | 1634/GA/231 | 83/4"  | 5"     | 5/8"     |
|             |             |             | 222mm  | 125mm  | 16mm     |



| Ash            | O.A.<br>Length |       | Stem<br>Length |       | Stem<br>Diameter |      |
|----------------|----------------|-------|----------------|-------|------------------|------|
| 1636/AH/280/25 | 11"            | 280mm | 61/2"          | 165mm | 15/16"           | 24mm |
| 1636/AH/360/29 | 141/2"         | 365mm | 83/4"          | 223mm | 11/8"            | 29mm |
| 1636/AH/500/32 | 20"            | 500mm | 12"            | 305mm | 11/4"            | 32mm |





| Galvanised  | Rope Diameter | Galvanised  | Rope Diameter |
|-------------|---------------|-------------|---------------|
| 1190/GA/003 | 3             | 1190/GA/014 | 14            |
| 1190/GA/005 | 5             | 1190/GA/016 | 16            |
| 1190/GA/006 | 6             | 1190/GA/018 | 18            |
| 1190/GA/008 | 8             | 1190/GA/020 | 20            |
| 1190/GA/010 | 10            | 1190/GA/022 | 22            |
| 1190/GA/012 | 12            | 1190/GA/025 | 25            |

#### **Galvanised Round Thimbles**

| Galvanised  | Outside | e Diameter | Inside | Diameter | So     | core |
|-------------|---------|------------|--------|----------|--------|------|
| 1160/GA/039 | 1½"     | 39mm       | 1"     | 24mm     | 9/16"  | 14mm |
| 1160/GA/045 | 13/4"   | 45mm       | 13/16" | 30mm     | 9/16"  | 15mm |
| 1160/GA/050 | 2"      | 50mm       | 17/16" | 35mm     | 11/16" | 17mm |
| 1160/GA/065 | 21/2"   | 64mm       | 13/4"  | 45mm     | 7/8"   | 22mm |
| 1160/GA/080 | 31/8"   | 80mm       | 2"     | 52mm     | 1"     | 25mm |





# **Gaff Span Shackles**

Available in gunmetal and galvanised iron.

| Gunmetal   | Galvanised | Jaw Width |      | Pin Diameter |      | Length |      |
|------------|------------|-----------|------|--------------|------|--------|------|
| 1227/GM/06 | -          | 1/4"      | 6mm  | 5/16"        | 8mm  | 2"     | 50mm |
| 1227/GM/10 | 1227/GA/10 | 3/8"      | 10mm | 3/8"         | 10mm | 2½"    | 64mm |
| 1227/GM/12 | 1227/GA/12 | 1/2"      | 12mm | 7/16"        | 11mm | 27/8"  | 75mm |
| 1227/GM/16 | 1227/GA/16 | 5/8"      | 16mm | 1/2"         | 12mm | 35/8"  | 93mm |





# **Stamped Brass Snap Shackles**

| Fixed Eye   | Length |       | s.w.l. | Swivel with | Length |       | s.w.l. |
|-------------|--------|-------|--------|-------------|--------|-------|--------|
|             |        |       | kg     | Lanyard Eye |        |       | kg     |
| 3435/MB/031 | 11/4"  | 32mm  | 100    | 3439/MB/069 | 23/4"  | 69mm  | 250    |
| 3435/MB/041 | 15/8"  | 41mm  | 150    | 3439/MB/081 | 31/4"  | 81mm  | 350    |
| 3435/MB/050 | 2"     | 50mm  | 250    | 3439/MB/100 | 4"     | 100mm | 500    |
| 3435/MB/062 | 21/2"  | 62mm  | 350    | 3439/MB/137 | 51/2"  | 137mm | 1000   |
| 3435/MB/075 | 3"     | 75mm  | 500    | -           | -      | -     |        |
| 3435/MB/100 | 4"     | 100mm | 1000   | -           | ı      | -     |        |







| Dee        | Approx Break | Harp       | Approx Break | Pin Dia | Shackle |
|------------|--------------|------------|--------------|---------|---------|
|            | Strain       |            | Strain       |         | Dia.    |
| 1219/MB/03 | 400kg        | -          | -            | 3mm     | 3mm     |
| 1219/MB/04 | 500kg        | -          | -            | 4mm     | 4mm     |
| 1219/MB/05 | 600kg        | 1218/MB/05 | 400kg        | 5mm     | 5mm     |
| 1219/MB/06 | 1000kg       | 1218/MB/06 | 800kg        | 6mm     | 6mm     |
| 1219/MB/08 | 1600kg       | 1218/MB/08 | 1200kg       | 8mm     | 8mm     |
| 1219/MB/10 | 2400kg       | 1218/MB/10 | 1600kg       | 10mm    | 10mm    |

### **Galvanised Shackles - Standard Pattern**

Shackle bow and pin are the same diameter.





| Dee         | Harp        | Bow   | Bow Diameter |       | Diameter |
|-------------|-------------|-------|--------------|-------|----------|
| 1249/GA/005 | 1251/GA/005 | 3/16" | 5mm          | 3/16" | 5mm      |
| 1249/GA/006 | 1251/GA/006 | 1/4"  | 6mm          | 1/4"  | 6mm      |
| 1249/GA/008 | 1251/GA/008 | 5/16" | 8mm          | 5/16" | 8mm      |
| 1249/GA/010 | 1251/GA/010 | 3/8"  | 10mm         | 3/8"  | 10mm     |
| 1249/GA/011 | 1251/GA/011 | 7/16" | 11mm         | 7/16" | 11mm     |
| 1249/GA/012 | 1251/GA/012 | 1/2"  | 12mm         | 1/2"  | 12mm     |
| 1249/GA/016 | 1251/GA/016 | 5/8"  | 16mm         | 5/8"  | 16mm     |
| 1249/GA/019 | 1251/GA/019 | 3/4"  | 19mm         | 3/4"  | 19mm     |



# **Shackle Key**

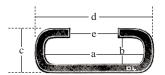
A lightweight anodised aluminium key to suit shackles up to  $\frac{1}{2}$ ". **Part No. 1189/AL** 



#### Track and Slides

Our track is extruded from brass and supplied in undrilled lengths of approx. 3 mtrs (10 foot). The slides are formed from brass sheet or cast in gunmetal and polished.

#### **Internal Track and Slides**



| Brass        | Nomin | al Size (a) | b      | c    | d    | e      |
|--------------|-------|-------------|--------|------|------|--------|
| 1321/BR/T/16 | 5/8"  | 16mm        | 3.25mm | 8mm  | 21mm | 9mm    |
| 1321/BR/T/19 | 3/4"  | 19mm        | 3.5mm  | 8mm  | 25mm | 13.5mm |
| 1321/BR/T/25 | 1"    | 25mm        | 5.5mm  | 12mm | 31mm | 12.5mm |





| Brass        | Size                               |  |  |  |
|--------------|------------------------------------|--|--|--|
| 1320/BR/S/16 | 5/8" 16mm                          |  |  |  |
| 1320/BR/S/19 | <sup>3</sup> / <sub>4</sub> " 19mm |  |  |  |





| Gunmetal     | Size |      |  |
|--------------|------|------|--|
| 1321/GM/S/19 | 3/4" | 19mm |  |
| 1321/GM/S/25 | 1"   | 25mm |  |

#### **External Track and Slides**



| Brass        | Size |      |  |
|--------------|------|------|--|
| 1296/BR/T/16 | 5/8" | 16mm |  |
| 1296/BR/T/19 | 3/4" | 19mm |  |





| Brass        |      | Size |
|--------------|------|------|
| 1296/BR/S/16 | 5/8" | 16mm |
| 1296/BR/S/19 | 3/4" | 19mm |



### **Hatch Slides**

Our ¾" brass tracks, **1296/BR/T/19** and **1321/BR/T/19**, mate perfectly together to provide secure, smooth running hatch sliding gear.



### **Sliding Decklead**

Cast in gunmetal with a polished finish, this decklead fits the 1" (25mm) internal track. and has a knurled thumb screw to secure it at any point of its travel.

Part No. 3446/GM/025



# Spinnaker Pole Slide

Cast in gunmetal with a polished finish, this spinnaker pole slide fits the 1" (25mm) internal track. A knurled thumb screw locks it at the desired position.

Part No. 3443/GM/025



### Spinnaker Pole End

Polished gunmetal end socket to fit to a wooden spar. Sprung piston end.

| Gunmetal    | Strap Length Spar Diar |       | Diameter |      |
|-------------|------------------------|-------|----------|------|
| 3422/GM/100 | 4"                     | 100mm | 13/4"    | 45mm |
| 3422/GM/125 | 5"                     | 125mm | 21/4"    | 58mm |



## **Davey Ash Blocks**

Inspired by our 1928 range, we have carefully developed these blocks to have the right proportions for the efficient use with ropes from 10mm to 14mm. They are strong, simple and functional but at the same time have the beauty and elegance to enhance the finest of craft.

### **Key Features**

• Bindings: Heavy gauge stainless steel - internal. Fixed and swivel head.

• Sheaves: Tufnol type material as standard, aluminium bronze as an option.

Bearings: Plain on oversized SS spindles to spread the load and ensure smooth running.

• Shell: High quality ash, formed into a smooth oval shape and varnished.

• Maintenance: By removing just one machine screw the block can easily be disassembled for

inspection and maintenance without damaging the wooden shell.

• Appearance: Just beautiful!



| Single Block |        |       |           |             |      |  |  |
|--------------|--------|-------|-----------|-------------|------|--|--|
|              | 9      | Shell | Rope Size | Sheave size | SWL  |  |  |
|              | Length |       | mm        | mm          | Kg   |  |  |
| 0610/AH/075  | 3"     | 75mm  | 8 - 10    | 40          | 1500 |  |  |
| 0610/AH/088  | 31/2"  | 88mm  | 10 - 12   | 50          | 1750 |  |  |
| 0610/AH/100  | 4"     | 100mm | 12 - 14   | 60          | 2000 |  |  |

| Single Block & Becket |            |           |             |      |  |  |  |
|-----------------------|------------|-----------|-------------|------|--|--|--|
|                       | Shell      | Rope Size | Sheave size | SWL  |  |  |  |
|                       | Length     | mm        | mm          | Kg   |  |  |  |
| 0611/AH/075           | 3" 75mm    | 8 - 10    | 40          | 1500 |  |  |  |
| 0611/AH/088           | 31/2" 88mm | 10 - 12   | 50          | 1750 |  |  |  |
| 0611/AH/100           | 4" 100mm   | 12 - 14   | 60          | 2000 |  |  |  |

| Double Block |                 |       |           |             |           |  |  |
|--------------|-----------------|-------|-----------|-------------|-----------|--|--|
|              | Shell<br>Length |       | Rope Size | Sheave size | SWL<br>Kg |  |  |
|              |                 |       | mm        | mm          |           |  |  |
| 0612/AH/075  | 3"              | 75mm  | 8 - 10    | 40          | 1500      |  |  |
| 0612/AH/088  | 31/2"           | 88mm  | 10 - 12   | 50          | 1750      |  |  |
| 0612/AH/100  | 4"              | 100mm | 12 - 14   | 60          | 2200      |  |  |

| Double Block & Becket |                                     |           |             |      |  |  |  |
|-----------------------|-------------------------------------|-----------|-------------|------|--|--|--|
|                       | Shell                               | Rope Size | Sheave size | SWL  |  |  |  |
|                       | Length                              | mm        | mm          | Kg   |  |  |  |
| 0613/AH/075           | 3" 75mm                             | 8 - 10    | 40          | 1500 |  |  |  |
| 0613/AH/088           | 3 <sup>1</sup> / <sub>2"</sub> 88mm | 10 - 12   | 50          | 1750 |  |  |  |
| 0613/AH/100           | 4" 100mm                            | 12 - 14   | 60          | 2200 |  |  |  |

| Fiddle Block |                                 |         |         |      |  |  |  |
|--------------|---------------------------------|---------|---------|------|--|--|--|
|              | Shell Rope Size Sheave size SWL |         |         |      |  |  |  |
|              | Length                          | mm      | mm      | Kg   |  |  |  |
| 0614/AH/175  | 7" 175mm                        | 10 - 12 | 68 & 40 | 1750 |  |  |  |
| 0614/AH/206  | 8 <sup>-</sup> 206mm            | 12 - 14 | 80 & 48 | 2000 |  |  |  |

| Fiddle Block | Fiddle Block & Becket |       |           |             |      |  |  |  |
|--------------|-----------------------|-------|-----------|-------------|------|--|--|--|
|              | Shell                 |       | Rope Size | Sheave size | SWL  |  |  |  |
|              | Length                |       | mm        | mm          | Kg   |  |  |  |
| 0615/AH/175  | 7"                    | 175mm | 10 - 12   | 68 & 40     | 1750 |  |  |  |
| 0615/AH/206  | 8                     | 206mm | 12 - 14   | 80 & 48     | 2000 |  |  |  |





| Single Block with Swivel |                                     |                                 |    |      |  |  |  |
|--------------------------|-------------------------------------|---------------------------------|----|------|--|--|--|
|                          | Shell                               | Shell Rope Size Sheave size SWL |    |      |  |  |  |
|                          | Length                              | mm                              | mm | Kg   |  |  |  |
| 0620/AH/075              | 3" 75mm                             | 8 - 10                          | 40 | 1500 |  |  |  |
| 0620/AH/088              | 3 <sup>1</sup> / <sub>2"</sub> 88mm | 10 - 12                         | 50 | 1750 |  |  |  |
| 0620/AH/100              | 4" 100mm                            | 12 - 14                         | 60 | 2000 |  |  |  |

| Single Block with Swivel & Becket |                                     |                                 |    |      |  |  |  |  |
|-----------------------------------|-------------------------------------|---------------------------------|----|------|--|--|--|--|
|                                   | Shell                               | Shell Rope Size Sheave size SWL |    |      |  |  |  |  |
|                                   | Length                              | mm                              | mm | Kg   |  |  |  |  |
| 0621/AH/075                       | 3" 75mm                             | 8 - 10                          | 40 | 1500 |  |  |  |  |
| 0621/AH/088                       | 3 <sup>1</sup> / <sub>2"</sub> 88mm | 10 - 12                         | 50 | 1750 |  |  |  |  |
| 0621/AH/100                       | 4" 100mm                            | 12 - 14                         | 60 | 2000 |  |  |  |  |

| Double Block with Swivel |                                     |           |             |      |   |
|--------------------------|-------------------------------------|-----------|-------------|------|---|
|                          | Shell                               | Rope Size | Sheave size | SWL  |   |
|                          | Length                              | mm        | mm          | Kg   |   |
| 0622/AH/075              | 3" 75mm                             | 8 - 10    | 40          | 1750 |   |
| 0622/AH/088              | 3 <sup>1</sup> / <sub>2"</sub> 88mm | 10 - 12   | 50          | 2000 |   |
| 0622/AH/100              | 4" 100mm                            | 12 - 14   | 60          | 2200 | ] |

| Double Block with Swivel & Becket |                                     |           |             |      |  |  |
|-----------------------------------|-------------------------------------|-----------|-------------|------|--|--|
|                                   | Shell                               | Rope Size | Sheave size | SWL  |  |  |
|                                   | Length                              | mm        | mm          | Kg   |  |  |
| 0623/AH/075                       | 3" 75mm                             | 8 - 10    | 40          | 1750 |  |  |
| 0623/AH/088                       | 3 <sup>1</sup> / <sub>2"</sub> 88mm | 10 - 12   | 50          | 2000 |  |  |
| 0623/AH/100                       | 4" 100mm                            | 12 - 14   | 60          | 2200 |  |  |

| Single Block Stand-up |       |       |    |         | NEV         |      |   |
|-----------------------|-------|-------|----|---------|-------------|------|---|
|                       | S     | Shell | Ro | pe Size | Sheave size | SWL  |   |
|                       | Lo    | ength | 1  | mm      | mm          | Kg   |   |
| 0624/AH/075           | 3"    | 75mm  | 8  | - 10    | 40          | 1500 |   |
| 0624/AH/088           | 31/2" | 88mm  | 10 | - 12    | 50          | 1750 | ] |
| 0624/AH/100           | 4"    | 100mm | 12 | - 14    | 60          | 2000 | 1 |

| Single Strop Block |                                     |           |             |     |  |  |
|--------------------|-------------------------------------|-----------|-------------|-----|--|--|
|                    | Shell                               | Rope Size | Sheave size | SWL |  |  |
|                    | Length                              | mm        | mm          | Kg  |  |  |
| 0617/AH/075        | 3" 75mm                             | 8 - 10    | 40          | 575 |  |  |
| 0617/AH/088        | 3 <sup>1</sup> / <sub>2"</sub> 88mm | 10 - 12   | 50          | 635 |  |  |
| 0617/AH/100        | 4" 100mm                            | 12 - 14   | 60          | 700 |  |  |

| Double Strop Block |                                     |           |             |     |  |  |
|--------------------|-------------------------------------|-----------|-------------|-----|--|--|
|                    | Shell                               | Rope Size | Sheave size | SWL |  |  |
|                    | Length                              | mm        | mm          | Kg  |  |  |
| 0618/AH/075        | 3" 75mm                             | 8 - 10    | 40          | 635 |  |  |
| 0618/AH/088        | 3 <sup>1</sup> / <sub>2"</sub> 88mm | 10 - 12   | 50          | 700 |  |  |
| 0618/AH/100        | 4" 100mm                            | 12 - 14   | 60          | 800 |  |  |

| Size<br>Dia. x Width x Bore | Tufnol Type<br>Sheave | Aluminium Bronze<br>Sheave |
|-----------------------------|-----------------------|----------------------------|
| 40 x 12 x 10                | 0619/00/040           | 0619/AB/040                |
| 50 x 14 x 12                | 0619/00/050           | 0619/AB/050                |
| 60 x 16 x 12                | 0619/00/060           | 0619/AB/060                |

NEW

NEW



#### **ALL NEW**

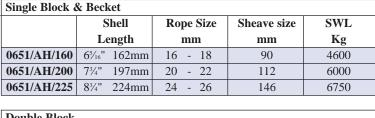
### **Large Ash Blocks**

Built to the same high standard, and similar construction method, as our smaller ash blocks but with larger ash shells in relation to the rope size, for use with larger craft. The high strength is derived from the heavy gauge stainless steel bindings and oversized spindles, on which the hard wearing ertalon sheaves run smoothly. The blocks are supplied varnished and suit ropes up to 26mm.





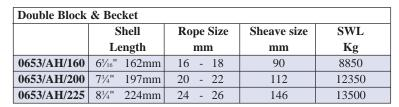
| Single Block |              |           |             |      |
|--------------|--------------|-----------|-------------|------|
|              | Shell        | Rope Size | Sheave size | SWL  |
|              | Length       | mm        | mm          | Kg   |
| 0650/AH/160  | 65/16" 162mm | 16 - 18   | 90          | 4600 |
| 0650/AH/200  | 7¾" 197mm    | 20 - 22   | 112         | 6000 |
| 0650/AH/225  | 8¾" 224mm    | 24 - 26   | 146         | 6750 |







| <b>Double Block</b> |                                       |           |             |       |
|---------------------|---------------------------------------|-----------|-------------|-------|
|                     | Shell                                 | Rope Size | Sheave size | SWL   |
|                     | Length                                | mm        | mm          | Kg    |
| 0652/AH/160         | 65/16" 162mm                          | 16 - 18   | 90          | 8850  |
| 0652/AH/200         | 7¾" 197mm                             | 20 - 22   | 112         | 12350 |
| 0652/AH/225         | 8 <sup>3</sup> / <sub>4</sub> " 224mm | 24 - 26   | 146         | 13500 |







| Triple Block |                                       |           |             |       |
|--------------|---------------------------------------|-----------|-------------|-------|
|              | Shell                                 | Rope Size | Sheave size | SWL   |
|              | Length                                | mm        | mm          | Kg    |
| 0654/AH/160  | 65/16" 162mm                          | 16 - 18   | 90          | 8250  |
| 0654/AH/200  | 7¾" 197mm                             | 20 - 22   | 112         | 10750 |
| 0654/AH/225  | 8 <sup>3</sup> / <sub>4</sub> " 224mm | 24 - 26   | 146         | 13250 |

| Triple Block & Becket |                                       |           |             |       |  |  |
|-----------------------|---------------------------------------|-----------|-------------|-------|--|--|
|                       | Shell                                 | Rope Size | Sheave size | SWL   |  |  |
|                       | Length                                | mm        | mm          | Kg    |  |  |
| 0655/AH/160           | 65/16" 162mm                          | 16 - 18   | 90          | 8250  |  |  |
| 0655/AH/200           | 7¾" 197mm                             | 20 - 22   | 112         | 10750 |  |  |
| 0655/AH/225           | 8 <sup>3</sup> / <sub>4</sub> " 224mm | 24 - 26   | 146         | 13250 |  |  |

Also available to special order Snatch and Swivel Blocks for rope sizes 16-26mm.









#### **Wooden Blocks with Roller Bearings**

Manufactured in ash or teak with stainless steel bindings, these blocks have brass sheaves with roller bearings. Also available in larger sizes for ropes up to 20mm.



#### Single Block

| Teak        | Ash         | Rope Size | Shell  | Sheave Size | Breaking |
|-------------|-------------|-----------|--------|-------------|----------|
|             |             |           | Length |             | Load daN |
| 0580/TK/060 | 0580/AH/060 | 10mm      | 60mm   | 30 x 12mm   | 1000     |
| 0580/TK/070 | 0580/AH/070 | 12mm      | 70mm   | 35 x 14mm   | 1300     |
| 0580/TK/080 | 0580/AH/080 | 14mm      | 80mm   | 40 x 16mm   | 2000     |
| 0580/TK/105 | 0580/AH/105 | 18mm      | 105mm  | 55 x 20mm   | 2200     |
| 0580/TK/120 | 0580/AH/120 | 20mm      | 120mm  | 65 x 22mm   | 2500     |



#### **Single Block and Becket**

| Teak        | Ash         | Rope Size | Shell  | Sheave Size | Breaking |
|-------------|-------------|-----------|--------|-------------|----------|
|             |             |           | Length |             | Load daN |
| 0581/TK/060 | 0581/AH/060 | 10mm      | 60mm   | 30 x 12mm   | 1000     |
| 0581/TK/070 | 0581/AH/070 | 12mm      | 70mm   | 35 x 14mm   | 1300     |
| 0581/TK/080 | 0581/AH/080 | 14mm      | 80mm   | 40 x 16mm   | 2000     |



#### **Double Block**

| Teak        | Ash         | Rope Size | Shell  | Sheave Size | Breaking |
|-------------|-------------|-----------|--------|-------------|----------|
|             |             |           | Length |             | Load daN |
| 0582/TK/060 | 0582/AH/060 | 10mm      | 60mm   | 30 x 12mm   | 1000     |
| 0582/TK/070 | 0582/AH/070 | 12mm      | 70mm   | 35 x 14mm   | 2000     |
| 0582/TK/080 | 0582/AH/080 | 14mm      | 80mm   | 40 x 16mm   | 2000     |



#### **Double Block and Becket**

| Teak        | Ash         | Rope Size | Shell  | Sheave Size | Breaking |
|-------------|-------------|-----------|--------|-------------|----------|
|             |             |           | Length |             | Load daN |
| 0583/TK/060 | 0583/AH/060 | 10mm      | 60mm   | 30 x 12mm   | 1000     |
| 0583/TK/070 | 0583/AH/070 | 12mm      | 70mm   | 35 x 14mm   | 2000     |
| 0583/TK/080 | 0583/AH/080 | 14mm      | 80mm   | 40 x 16mm   | 2000     |



#### **Bronze Blocks**

| Without     | With        | Rope Size | Sheave   |      | S      | hell |
|-------------|-------------|-----------|----------|------|--------|------|
| Becket      | Becket      |           | Diameter |      | Length |      |
| 0500/GM/037 | -           | 6mm       | 7/8"     | 22mm | 1½"    | 38mm |
| 0500/GM/050 | 0501/GM/050 | 8mm       | 11/4"    | 32mm | 2"     | 50mm |



A range of deckleads in three configurations to suit wire up to 6mm.



| Gunmetal    | Galvanised  | Type           | Sheave Size |
|-------------|-------------|----------------|-------------|
| 9456/GM/050 | 9456/GA/050 | Single Cheek   |             |
|             |             |                | 2" x 3/8"   |
| 9458/GM/050 | 9458/GA/050 | Single Standup |             |
|             |             |                | 50 x 10mm   |
| 9460/GM/050 | -           | Swivel         |             |



#### **Tufnol Type Plastic Laminated Blocks**

These traditional laminated plastic blocks are both strong in use and competitively priced. They incorporate a strong AISI 304 stainless steel frame and brass bush bearings, and all breaking loads have been certified by Germanischer Lloyd in Hamburg. (1 daN equals approximately 1 kilo). Larger blocks up to 22mm are also available to special order.





# Single Block with Bow Part No. Rope Dia Sheav

| Part No.   | Rope Dia | Sheave Dia | Breaking | s.w.l. |
|------------|----------|------------|----------|--------|
|            |          |            | Load daN | daN    |
| 4300/00/10 | 10mm     | 30mm       | 880      | 440    |
| 4300/00/12 | 12mm     | 35mm       | 1120     | 560    |
| 4300/00/14 | 14mm     | 50mm       | 2010     | 1005   |
| 4300/00/16 | 16mm     | 63mm       | 2210     | 1105   |



#### **Single Block with Eye**

| Part No.   | Rope Dia | Sheave Dia | Breaking | s.w.l. |
|------------|----------|------------|----------|--------|
|            |          |            | Load daN | daN    |
| 4305/00/10 | 10mm     | 30mm       | 800      | 400    |
| 4305/00/12 | 12mm     | 35mm       | 1110     | 555    |
| 4305/00/14 | 14mm     | 50mm       | 2000     | 1000   |
| 4305/00/16 | 16mm     | 63mm       | 2190     | 1095   |



#### Single Block with Swivel

| Part No.   | Rope Dia | Sheave Dia | Breaking | s.w.l. |
|------------|----------|------------|----------|--------|
|            |          |            | Load daN | daN    |
| 4310/00/10 | 10mm     | 30mm       | 810      | 405    |
| 4310/00/12 | 12mm     | 35mm       | 1110     | 555    |
| 4310/00/14 | 14mm     | 50mm       | 2050     | 1025   |
| 4310/00/16 | 16mm     | 63mm       | 2140     | 1070   |



#### Single Block with Bow and Becket

| Part No.   | Rope Dia | Sheave Dia | Breaking | s.w.l. |
|------------|----------|------------|----------|--------|
|            |          |            | Load daN | daN    |
| 4315/00/10 | 10mm     | 30mm       | 820      | 410    |
| 4315/00/12 | 12mm     | 35mm       | 1250     | 625    |
| 4315/00/14 | 14mm     | 50mm       | 2210     | 1105   |
| 4315/00/16 | 16mm     | 63mm       | 2800     | 1400   |





#### **Single Block with Eve and Becket**

| O          |          | •          |          |        |
|------------|----------|------------|----------|--------|
| Part No.   | Rope Dia | Sheave Dia | Breaking | s.w.l. |
|            |          |            | Load daN | daN    |
| 4320/00/10 | 10mm     | 30mm       | 820      | 410    |
| 4320/00/12 | 12mm     | 35mm       | 1250     | 625    |
| 4320/00/14 | 14mm     | 50mm       | 2210     | 1105   |
| 4320/00/16 | 16mm     | 63mm       | 2800     | 1400   |



#### Single Block with Swivel and Becket

| ~ <b>8</b> -0 =-00 |          |            |          |        |  |  |
|--------------------|----------|------------|----------|--------|--|--|
| Part No.           | Rope Dia | Sheave Dia | Breaking | s.w.l. |  |  |
|                    |          |            | Load daN | daN    |  |  |
| 4325/0010          | 10mm     | 30mm       | 830      | 415    |  |  |
| 4325/00/12         | 12mm     | 35mm       | 1350     | 675    |  |  |
| 4325/00/14         | 14mm     | 50mm       | 2020     | 1010   |  |  |
| 4325/00/16         | 16mm     | 63mm       | 2200     | 1100   |  |  |











#### **Double Block with Bow**

| Part No.   | Rope Dia | Sheave Dia | Breaking | s.w.l. |
|------------|----------|------------|----------|--------|
|            |          |            | Load daN | daN    |
| 4330/00/10 | 10mm     | 30mm       | 600      | 300    |
| 4330/00/12 | 12mm     | 35mm       | 900      | 450    |
| 4330/00/14 | 14mm     | 50mm       | 1720     | 860    |
| 4330/00/16 | 16mm     | 63mm       | 2000     | 1000   |

#### **Double with Swivel**

| Part No.   | Rope Dia | Sheave Dia | Breaking | s.w.l. |
|------------|----------|------------|----------|--------|
|            |          |            | Load daN | daN    |
| 4335/00/10 | 10mm     | 30mm       | 630      | 315    |
| 4335/00/12 | 12mm     | 35mm       | 960      | 480    |
| 4335/00/14 | 14mm     | 50mm       | 1740     | 870    |
| 4335/00/16 | 16mm     | 63mm       | 2030     | 1015   |



#### **Double Block with Bow and Becket**

| Part No.   | Rope Dia | Sheave Dia | Breaking | s.w.l. |
|------------|----------|------------|----------|--------|
|            |          |            | Load daN | daN    |
| 4340/00/10 | 10mm     | 30mm       | 610      | 305    |
| 4340/00/12 | 12mm     | 35mm       | 910      | 455    |
| 4340/00/14 | 14mm     | 50mm       | 1700     | 850    |
| 4340/00/16 | 16mm     | 63mm       | 2040     | 1020   |



#### **Double Block with Swivel and Becket**

| Part No.       | Rope Dia | Sheave Dia | Breaking | s.w.l. |
|----------------|----------|------------|----------|--------|
|                |          |            | Load daN | daN    |
| 4345/00/10     | 10mm     | 30mm       | 630      | 315    |
| 4345/00/12     | 12mm     | 35mm       | 970      | 485    |
| 4345/00/14     | 14mm     | 50mm       | 1710     | 855    |
| 4345/00/16     | 16mm     | 63mm       | 2010     | 1005   |
| With Cam Cleat |          |            |          |        |
| 4370/00/16     | 16mm     | 63mm       | 2170     | 1085   |



#### **Fiddle Blocks**

| Part No.   | Rope Dia                          | Sheave Dia  | Breaking | s.w.l. |  |  |
|------------|-----------------------------------|-------------|----------|--------|--|--|
|            |                                   |             | Load daN | daN    |  |  |
|            |                                   | With Bow    |          |        |  |  |
| 4350/00/10 | 10mm                              | 42mm & 20mm | 760      | 380    |  |  |
| 4350/00/12 | 12mm                              | 48mm & 25mm | 1370     | 685    |  |  |
|            |                                   | With Eye    |          |        |  |  |
| 4355/00/10 | 10mm                              | 42mm & 20mm | 710      | 355    |  |  |
| 4355/00/12 | 12mm                              | 48mm & 25mm | 1200     | 600    |  |  |
|            |                                   | With Swivel |          |        |  |  |
| 4360/00/10 | 10mm                              | 42mm & 20mm | 720      | 360    |  |  |
| 4360/00/12 | 12mm                              | 48mm & 25mm | 1200     | 600    |  |  |
|            | With Swivel, Becket and Cam Cleat |             |          |        |  |  |
| 4365/00/10 | 10mm                              | 42mm & 20mm | 740      | 370    |  |  |
| 4365/00/12 | 12mm                              | 48mm & 25mm | 1210     | 605    |  |  |

#### **Cheek Block**

| Part No.   | Rope Dia | Sheave Dia | Breaking | s.w.l. |
|------------|----------|------------|----------|--------|
|            |          |            | Load daN | daN    |
| 4395/00/10 | 10mm     | 30mm       | 600      | 300    |
| 4395/00/12 | 12mm     | 35mm       | 860      | 430    |
| 4395/00/14 | 14mm     | 50mm       | 1500     | 750    |
| 4395/00/16 | 16mm     | 63mm       | 1810     | 905    |







# **Snubbing Winch**

| Part No.   | Base Dia | Height |
|------------|----------|--------|
| 4460/00/75 | 3"       | 23/4"  |
|            | 75mm     | 70mm   |





**Cam Cleat** 

| Part No.   | Rope Dia | Base Size  |
|------------|----------|------------|
| 4450/00/10 | 8-10mm   | 76 x 35mm  |
| 4450/00/14 | 12-14mm  | 105 x 45mm |

**Cam Cleat with Lead** 

| Part No.   | Rope Dia | Base Size |
|------------|----------|-----------|
| 4455/00/10 | 8 - 10mm | 80 x 45mm |

Flag Line Block

| Part No.  | Rope<br>Dia | Sheave<br>Dia |
|-----------|-------------|---------------|
| 4611/00/8 | 5mm         | 20mm          |



# **Single Wire Rope Block**

| _          | _        |            |          |        |
|------------|----------|------------|----------|--------|
| Part No.   | Wire Dia | Sheave Dia | Breaking | s.w.l. |
|            |          |            | Load daN | daN    |
| 4405/00/04 | 4mm      | 60mm       | 1130     | 565    |
| 4405/00/05 | 5mm      | 75mm       | 1200     | 600    |
| 4405/00/06 | 6mm      | 90mm       | 2040     | 1020   |
| 4405/00/08 | 8mm      | 100mm      | 2010     | 1005   |



# **Rope Sheave**

| Part No.    | Rope Dia | Sheave Dia | Sheave | Bore |
|-------------|----------|------------|--------|------|
|             | •        |            | Width  |      |
| 4470/00/25  | 10mm     | 25mm       | 11mm   | 6mm  |
| 4470/00/30  | 10mm     | 30mm       | 11mm   | 6mm  |
| 4470/00/35  | 10mm     | 35mm       | 11mm   | 6mm  |
| 4470/00/40  | 10mm     | 40mm       | 11mm   | 6mm  |
| 4470/00/50  | 12mm     | 50mm       | 13mm   | 8mm  |
| 4470/00/60  | 12mm     | 60mm       | 13mm   | 8mm  |
| 4470/00/70  | 14mm     | 70mm       | 16mm   | 10mm |
| 4470/00/80  | 14mm     | 80mm       | 16mm   | 10mm |
| 4470/00/90  | 16mm     | 90mm       | 18mm   | 10mm |
| 4470/00/100 | 16mm     | 100mm      | 18mm   | 10mm |



#### Wire Rope Sheave

| Part No.    | Wire Dia | Sheave Dia  | Sheave | Bore |
|-------------|----------|-------------|--------|------|
| Tart 140.   | Wife Dia | Silcave Dia |        | Dorc |
|             |          |             | Width  |      |
| 4475/00/25  | 4mm      | 25mm        | 9mm    | 6mm  |
| 4475/00/30  | 4mm      | 30mm        | 9mm    | 6mm  |
| 4475/00/35  | 4mm      | 35mm        | 9mm    | 6mm  |
| 4475/00/40  | 4mm      | 40mm        | 9mm    | 6mm  |
| 4475/00/50  | 5mm      | 50mm        | 11mm   | 8mm  |
| 4475/00/60  | 5mm      | 60mm        | 11mm   | 8mm  |
| 4475/00/70  | 6.5mm    | 70mm        | 13mm   | 10mm |
| 4475/00/80  | 6.5mm    | 80mm        | 13mm   | 10mm |
| 4475/00/90  | 8mm      | 90mm        | 15mm   | 10mm |
| 4475/00/100 | 8mm      | 100mm       | 15mm   | 10mm |



#### **ALL NEW**

#### **Large Tufnol Type Blocks**

Manufactured to the same high standard as the smaller range, these extremely strong blocks are suitable for ropes sizes 13mm to 22mm. They are internally bound with stainless steel and come in four configurations to suit most applications. Approved by Germanischer Lloyd in Hamburg.



| Single<br>with Bow | SWL<br>daN | Single<br>with Swivel | SWL<br>daN | Rope<br>Diameter | Sheave<br>Diameter |
|--------------------|------------|-----------------------|------------|------------------|--------------------|
| 4410/OO/13         | 905        | -                     |            | 13mm             | 75mm               |
| 4410/OO/16         | 2075       | 4430/OO/16            | 1845       | 16mm             | 90mm               |
| 4410/OO/20         | 2260       | 4430/OO/20            | 2435       | 20mm             | 100mm              |
| 4410/OO/22         | 3155       | 4430/OO/22            | 3290       | 22mm             | 120mm              |



| Single<br>with Bow<br>& Becket | SWL<br>daN | Single<br>with Swivel<br>& Becket | SWL<br>daN | Rope<br>Diameter | Sheave<br>Diameter |
|--------------------------------|------------|-----------------------------------|------------|------------------|--------------------|
| 4415/00/13                     | 980        | -                                 |            | 13mm             | 75mm               |
| 4415/OO/16                     | 2105       | 4435/OO/16                        | 1850       | 16mm             | 90mm               |
| 4415/OO/20                     | 2340       | 4435/OO/20                        | 2415       | 20mm             | 100mm              |
| 4415/OO/22                     | 3210       | 4435/OO/22                        | 3290       | 22mm             | 120mm              |



| Double<br>with Bow | SWL<br>daN | Double<br>with Swivel | SWL<br>daN | Rope<br>Diameter | Sheave<br>Diameter |
|--------------------|------------|-----------------------|------------|------------------|--------------------|
| 4420/OO/13         | 1100       | -                     |            | 13mm             | 75mm               |
| 4420/OO/16         | 2400       | 4440/OO/16            | 2105       | 16mm             | 90mm               |
| 4420/OO/20         | 2585       | 4440/OO/20            | 2555       | 20mm             | 100mm              |
| 4420/OO/22         | 3155       | 4440/OO/22            | 3300       | 22mm             | 120mm              |



| Double<br>with Bow<br>& Becket | SWL<br>daN | Double<br>with Swivel<br>& Becket | SWL<br>daN | Rope<br>Diameter | Sheave<br>Diameter |
|--------------------------------|------------|-----------------------------------|------------|------------------|--------------------|
| 4425/OO/13                     | 1005       | -                                 |            | 13mm             | 75mm               |
| 4425/OO/16                     | 2400       | 4445/OO/16                        | 2105       | 16mm             | 90mm               |
| 4425/OO/20                     | 2600       | 4445/OO/20                        | 2555       | 20mm             | 100mm              |
| 4425/OO/22                     | 3210       | 4445/OO/22                        | 3265       | 22mm             | 120mm              |

We are also able to supply triple blocks with various types of head and a range of high strength blocks in 316 stainless steel and black nylon with SWL up to 3.5 tonnes.



#### **ALL NEW**

#### **Large Tufnol Type Blocks**

Manufactured to the same high standard as the smaller range, these extremely strong blocks are suitable for ropes sizes 13mm to 22mm. They are internally bound with stainless steel and come in four configurations to suit most applications. Approved by Germanischer Lloyd in Hamburg.



| Single<br>with Bow | SWL<br>daN | Single<br>with Swivel | SWL<br>daN | Rope<br>Diameter | Sheave<br>Diameter |
|--------------------|------------|-----------------------|------------|------------------|--------------------|
| 4410/OO/13         | 905        | -                     |            | 13mm             | 75mm               |
| 4410/OO/16         | 2075       | 4430/OO/16            | 1845       | 16mm             | 90mm               |
| 4410/OO/20         | 2260       | 4430/OO/20            | 2435       | 20mm             | 100mm              |
| 4410/OO/22         | 3155       | 4430/OO/22            | 3290       | 22mm             | 120mm              |



| Single<br>with Bow<br>& Becket | SWL<br>daN | Single<br>with Swivel<br>& Becket | SWL<br>daN | Rope<br>Diameter | Sheave<br>Diameter |
|--------------------------------|------------|-----------------------------------|------------|------------------|--------------------|
| 4415/00/13                     | 980        | -                                 |            | 13mm             | 75mm               |
| 4415/OO/16                     | 2105       | 4435/OO/16                        | 1850       | 16mm             | 90mm               |
| 4415/OO/20                     | 2340       | 4435/OO/20                        | 2415       | 20mm             | 100mm              |
| 4415/OO/22                     | 3210       | 4435/OO/22                        | 3290       | 22mm             | 120mm              |



| Double<br>with Bow | SWL<br>daN | Double<br>with Swivel | SWL<br>daN | Rope<br>Diameter | Sheave<br>Diameter |
|--------------------|------------|-----------------------|------------|------------------|--------------------|
| 4420/OO/13         | 1100       | -                     |            | 13mm             | 75mm               |
| 4420/OO/16         | 2400       | 4440/OO/16            | 2105       | 16mm             | 90mm               |
| 4420/OO/20         | 2585       | 4440/OO/20            | 2555       | 20mm             | 100mm              |
| 4420/OO/22         | 3155       | 4440/OO/22            | 3300       | 22mm             | 120mm              |




| Double<br>with Bow<br>& Becket | SWL<br>daN | Double<br>with Swivel<br>& Becket | SWL<br>daN | Rope<br>Diameter | Sheave<br>Diameter |
|--------------------------------|------------|-----------------------------------|------------|------------------|--------------------|
| 4425/OO/13                     | 1005       | -                                 |            | 13mm             | 75mm               |
| 4425/OO/16                     | 2400       | 4445/OO/16                        | 2105       | 16mm             | 90mm               |
| 4425/OO/20                     | 2600       | 4445/OO/20                        | 2555       | 20mm             | 100mm              |
| 4425/OO/22                     | 3210       | 4445/OO/22                        | 3265       | 22mm             | 120mm              |

We are also able to supply triple blocks with various types of head and a range of high strength blocks in 316 stainless steel and black nylon with SWL up to 3.5 tonnes.

# **Anchors & Anchoring**





#### Davey 'Thames' Anchor

This anchor, proven in independent tests, has been in production for over 80 years. Its popularity has been justified by its versatility, holding power and ease of stowage.

| 2565/GA/04 | 4½lb | 2kg |
|------------|------|-----|
| 2565/GA/07 | 7lb  | 3kg |
| 2565/GA/11 | 11lb | 5kg |
| 2565/GA/14 | 14lb | 6kg |



#### Fisherman Anchor

Traditional pattern anchor in galvanised iron. The folding stock allows for easy stowage on board. Larger sizes available to order.

| 2560/GA/02 | 4½lb | 2kg  |
|------------|------|------|
| 2560/GA/04 | 9lb  | 4kg  |
| 2560/GA/06 | 13lb | 6kg  |
| 2560/GA/07 | 15lb | 7kg  |
| 2560/GA/10 | 22lb | 10kg |
| 2560/GA/12 | 26lb | 12kg |
| 2560/GA/14 | 30lb | 14kg |
| 2560/GA/16 | 35lb | 16kg |



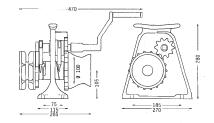
#### **Halls Pattern Stockless Anchor**

This anchor is available in a range of sizes from 25kg to 200kg. The finish can either be black or galvanised, please specify when ordering. **Part No. 2576** 



#### **Anchor Windlass**

A particularly robust windlass complete with winding handle, break-out lever, brake and warping drum. To be used only with calibrated chain, which can be supplied to order.





| Galvanised  | Chain | Height     | Width inc. Handle | Deck Space  |
|-------------|-------|------------|-------------------|-------------|
| 3820/GA/008 | 5/16" | 11¼" 285mm | 18" 457mm         | 10½" x 10½" |
|             |       |            |                   | 267 x 267mm |
| 3820/GA/010 | 3/8"  | 11¼" 285mm | 18" 457mm         | 10½" x 10½" |
|             |       |            |                   | 267 x 267mm |



#### **Anchor Weight Traveller Shackle**

Passed down the anchor rode with a weight attached, this device will increase holding power and reduce snatching.

Part No. 1239/GA

| Length       | 6½"    | 165mm |
|--------------|--------|-------|
| Width Inside | 3"     | 75mm  |
| Jaw Width    | 21/4"  | 57mm  |
| Weight       | 41/4lb | 1.9kg |





#### **Rollers**

| Galvanised      | Ro    | ller Dia | Rolle | Roller Width |       | e Diameter |
|-----------------|-------|----------|-------|--------------|-------|------------|
| 3154/GA/037/028 | 1½"   | 37mm     | 11/8" | 28mm         | 3/8"  | 9.5mm      |
| 3154/GA/045/031 | 13/4" | 45mm     | 11/4" | 32mm         | 5/16" | 8mm        |
| 3154/GA/050/037 | 2"    | 50mm     | 1½"   | 37mm         | 1/2"  | 12.5mm     |
| 3154/GA/062/044 | 21/2" | 62mm     | 13/4" | 45mm         | 5/8"  | 16mm       |
| 3154/GA/075/050 | 3"    | 75mm     | 2"    | 50mm         | 5/8"  | 16mm       |
| 3154/GA/075/075 | 3"    | 75mm     | 3"    | 75mm         | 5/8"  | 16mm       |
| 3154/GA/100/100 | 4"    | 100mm    | 4"    | 100mm        | 3/4"  | 19mm       |
| 3154/GA/125/125 | 5"    | 125mm    | 5"    | 125mm        | 1"    | 25mm       |



#### **Traditional Brass Pumps**

The galley pumps shown here are able to pump both fresh and salt water and are available in either polished finish or chrome plated. The bilge pumps have a high capacity and are able to withstand high concentrations of oil. Available in polished brass only.



#### **Lever Galley Pump**

This is a very traditional pattern lever action galley pump with a polished brass finish. Efficient in use and classic in style.

Height above counter 8½" (218mm)

Hose connection ½" (13mm)

Part No. 2596



#### **Helford Galley Pump**

High level galley pump to allow for the filling of kettles etc. Solid construction and practical design. Available chrome plated only.

Height above counter 6½" (163mm)

Hose connection ½" (13mm)

**Part No. 2394/CP** 



#### **Galley Pump & Faucet Set**

Manufactured in brass with all above counter parts chrome plated, this well designed set allows for the pump and swivelling faucet to be mounted separately. Faucet Height  $4\frac{1}{2}$ " (114mm)

Hose connection <sup>3</sup>/<sub>4</sub>" (19mm)

Part No. 2598/CP



#### **Brass Bilge Pumps**

Available in two sizes, these solid brass bilge pumps are of traditional design and offer a pumping capacity up to 40 litres per minute. Supplied complete with two bulkhead straps. Polished finish.

| Part Number | Le   | ength | Barrel | Diameter | Hose C | onnection | Litres per minute |
|-------------|------|-------|--------|----------|--------|-----------|-------------------|
| 2600/BR/09  | 12"  | 310mm | 11/4"  | 35mm     | 3/4"   | 19mm      | 9                 |
| 2600/BR/40  | 17½" | 450mm | 21/2"  | 63mm     | 11/4"  | 32mm      | 40                |

#### **Semi-Rotary Pumps**

In continuous production since 1919, this is one of the original types of semi-rotary pump. The pumps double action and wing valves produce a self-priming lift of 7 metres, and a total head of approximately 30 metres. Listed here with bronze bodies for maximum corrosion resistance, these pumps are also available in cast iron.



|   | Bronze    | Pump Size | Pipe Size | Approx. Capacity. | Weight |
|---|-----------|-----------|-----------|-------------------|--------|
|   |           |           |           | Litres per Minute | kg     |
|   | 2586/BR/0 | 0         | 1/2"      | 12                | 3.1    |
| Π | 2586/BR/1 | 1         | 3/4"      | 18                | 4.3    |
| П | 2586/BR/2 | 2         | 1"        | 24                | 5.5    |
|   | 2586/BR/3 | 3         | 11/4"     | 34                | 8.3    |

Available in cast iron to special order.





Oil Navigation lamps
Hurricane Lamp
Electric Navigation Lamps
E S Sorensen Lamps
Electric Berth Lights
Spare Lamp Chimney's

Oil Globe Lamp Copper Converters Guarded Bulkhead Lights Gimbal Lamps Switches Spare Lamp Wick





#### E. S. Sorensen

Davey & Company is proud to be the exclusive UK distributors for the world renowned Sorensen brass oil lamps. From patterns dating back to the 19th century, each traditional lamp is meticulously hand crafted by silversmiths in Denmark from the finest materials and individually numbered. These pages show only part of the extensive Sorensen collection and a separate catalogue is available showing the full range on request.



#### **Passenger Lamp**

Non gimballing lamp often found in 19th century trains and ships cabins.

Burn time: 9 hours Height: 340mm ES 50 01 01



#### **Classic Yacht Lamp**

This versatile lamp can be used in its gimbals or put on the table for cosy meal times.

Burn time: 23 hours Height: 360mm

**ES 50 10 03** Compass ES 50 10 04 Ship



Ship's Lamp

Perhaps the most distinctive of the Sorensen range, the ship's lamp has been re-vitalised by the option of the chrome plated finish. Also known as The Hundred Years Lamp.

Burn time: 9 hours. Height: 350mm

ES 50 02 01 Brass



ES 50 02 02 Chrome



Captain's Cabin Lamp

Originally designed for lighting the officers' cabins in the late 19th century, this lamp is now available in brass or chrome with a choice of acid etched globes.

Burn time: 9 hours. Height: 390mm

**Brass Lamps** 

ES 50 03 03 Compass Globe **ES 50 03 04** Ship Globe

**Chrome Lamp** ES 50 03 28 Half Matt Globe





NEW

# KØBENHAVN DANMARK

#### Lighting





#### **Old Danish Lamp**

This well proportioned oil lamp with its vesta shade, will add style and warmth to any interior.

Burn time: 34 hours Height: 310mm ES 50 11 09



#### Ellipse Lamp

Classic Scandinavian design to suit all types of interior. Available now in chrome with a frosted glass.

NEW

Burn time: 17 hours **ES 50 12 11** Brass **ES 50 12 12** Chrome



**Smoke Bell** 

For use with all oil lamps. Brass or chrome. ES 10 05 00 Brass ES 10 05 02 Chrome



#### Smoke Bell - Clip on

Brass shade that clips onto the top of the chimney. ES 10 06 00 Small ES 10 06 01 Large





#### **Stormglass**

**NEW** 

Dating from 1750, this unique and interesting instrument can indicate changes in the weather up to two days in advance. A version of this device was used on 'The Beagle' with Darwin in 1831.

Height: 140mm Stormglass ES 55 01 01 Brass ES 55 01 02 Chrome

Holder ES 55 02 01 Brass

ES 55 02 01 Brass ES 55 02 02 Chrome

#### Spares



#### Chimneys

ES 10 00 01 Passenger/Ship's lamps ES 10 19 00 Captain's/Pigeon/Galley/Classic ES 10 20 00 Engineers/Old Danish

#### Spare Wicks

ES 10 15 35 No.6 for Passenger/Ships Captains/Pigeon/Galley/Classic ES 10 15 42 No.8 for Ellipse ES 10 15 48 No.10 for Engineers/ Old Danish.

#### **Globes & Shades**

ES 10 00 03 Compass for Captains/Pigeon/ ES 10 07 00 Burner 6 for Passenger/ Classic Ships/Captains/Pigeon/Galley/Classic

ES 10 00 04 Ship for Captain's/Pigeon/Galley/ ES 10 08 00 Burner 8 for Ellipse Classic ES 10 09 00 Burner 10 for Eng

ES 10 00 09 Vesta for Old Danish/Engineer

#### **Spare Burners**

ES 10 07 00 Burner 6 for Passenger/ Ships/Captains/Pigeon/Galley/Classic ES 10 08 00 Burner 8 for Ellipse ES 10 09 00 Burner 10 for Engineers/ Old Danish.







#### **Miniature Bracket Light (without switch)**

Cast in brass with a polished finish and supplied with a frosted bell glass and SBC bulb holder -max 18w. To be switched remotely. Also available in chrome. Height with glass:  $4\frac{1}{4}$ " (108mm). Projection:  $3\frac{1}{2}$ " (89mm)

Part No. 7215/BR Brass Part No. 7215/CP Chrome



#### **Brass Bracket Light (with switch)**

Cast in brass and polished, this light comes complete with switch, frosted bell glass and SBC bulb holder - max 18w. Also available in chrome. Height 5" (125mm). Projection 5" (125mm).

Part No. 0396/BR Brass Part No. 0396/CP Chrome



#### **Teardrop Berth Light**

Cast brass and polished in a smooth and pleasing teardrop shape, this unique light is fitted with a switch and frosted glass. SBC bulb holder.

| Brass | Height    | Width   | Projection |  |
|-------|-----------|---------|------------|--|
| 7246  | 5¾" 145mm | 3" 75mm | 2" 50mm    |  |



#### **Cast Brass Square Berth Light**

A heavy cast and polished light with switch and frosted glass. SBC bulb holder. This recessed pattern requires a depth of approximately 1" (25mm).

| Brass   | Dimensions  | Recess Dimensions  | Projection |
|---------|-------------|--------------------|------------|
| 7614/BR | 5½" x 5"    | 51/4" x 41/8" x 1" | 1½"        |
|         | 140 x 125mm | 134 x 105 x 25mm   | 38mm       |



#### **NEW Art Deco Interior Light**

This attractive period light comes fitted with the original moonstone glass and chrome plated trim. SBC lamp holder - max 25w.

| Part No. | Length    | Width      | Projection |  |
|----------|-----------|------------|------------|--|
| 7502     | 8½" 215mm | 21/8" 73mm | 25/8" 66mm |  |

A limited stock of other styles is also available.



#### Pillar Light

Available in brass or chrome, this light is constructed in brass and has an opal acrylic diffuser. Fitted E14 lamp holder. Max 40w. For vertical use only.

| Brass       | Chrome      | Length    | Width |      | Projection |      |
|-------------|-------------|-----------|-------|------|------------|------|
| 7218/BR/E14 | 7218/CP/E14 | 10" 250mm | 3"    | 75mm | 33/8"      | 85mm |





#### **Gem Gimbal Lamp**

British made from polished brass, the fount is weighted to maintain a vertical alignment and it comes complete with a ½" burner and chimney. Overall height with glass: 9" (230mm). Projection: 6" (150mm).

Part No. 0307/BR

#### **Smoke Shade & Arm**

This polished brass smoke shade & arm is designed to suit the 0307 gimbal lamp and is recommended to protect the deckhead from the heat of the lamp. The arm is 6" (150mm) long and the shade is 4" (100mm) in diameter.

Part No. Arm: 0320/BR/A/150 Part No. Shade: 0320/BR/S/100



#### **Roof Light (without switch)**

Coated metal back plate with pressed brass front bezel and frosted glass. SBC bulb holder - max 12w. Available in brass or chrome.

| Brass   | Chrome  | Diameter  | Projection |  |
|---------|---------|-----------|------------|--|
| 0390/BR | 0390/CP | 6½" 168mm | 2" 50mm    |  |



#### **Mast Light**

Cast in bronze or aluminium in a variety of finishes, this light is wired to accept a reflector type halogen bulb up to 20w. It has a hinged, glazed door and brass or chrome cable gland. Also available for wiring through the back.

| Part No.   | Material               | Height | Width  | Projection |
|------------|------------------------|--------|--------|------------|
| 0751/GM/SD | Bronze / sand blasted  |        |        |            |
| 0751/GM/PO | Bronze / polished      | 5"     | 31/16" | 3½"        |
| 0751/CP    | Bronze / chrome plated | 125mm  | 80mm   | 85mm       |
| 0751/AN    | Aluminium / anodised   |        |        |            |



#### **Weatherproof Guarded Light**

In two sizes, these traditional lights are of all brass construction with a polished finish. The strong guard screws onto a seal in the base and protects the clear glass.

| Part No.     | L     | Length |        | Diameter | <b>Bulb Holder</b> |
|--------------|-------|--------|--------|----------|--------------------|
| 7203/BR/M/CL | 41/8" | 105mm  | 31/16" | 80mm     | SBC                |
| 7203/BR/CL   | 7½"   | 190mm  | 5"     | 125mm    | BC                 |



#### Weatherproof Guarded Light (bulkhead fitting)

Similar to the above, these lights are of all brass construction with a 90 degree bracket for fixing to a bulkhead.

| Part No.     | O.A.Length |       | Pro   | jection | Bulb Holder |
|--------------|------------|-------|-------|---------|-------------|
| 7207/BR/M/CL | 61/2"      | 165mm | 31/2" | 85mm    | SBC         |
| 7207/BR/CL   | 113/8"     | 290mm | 41/8" | 105mm   | BC          |





#### Weatherproof Guarded Bulkhead Light

Cast in brass, the outside is polished and the inside is painted white to aid reflection. The hinged front door has a clear glass, which is protected by a brass wire guard, and is secured onto its seal with three evenly spaced wing nuts. The SBC bulb holder is wired though a brass cable gland and the unit is surfaced mounted on three legs.

| Brass   | <b>Body Diameter</b> | O.A.Diameter | Projection |
|---------|----------------------|--------------|------------|
| 7425/BR | 4½" 114mm            | 6" 150mm     | 2½" 64mm   |



#### **Aluminium Guarded Bulkhead Light**

Similar to the above, this light is cast in aluminium and painted white inside and out. The clear glass front has aluminium guards and is held in place with four screws. A brass gland is fitted to wire the SBC bulb holder.

A semi-recessed version is also available to special order.

| Aluminium | Body Diameter | O.A.Diameter | Projection |
|-----------|---------------|--------------|------------|
| 7425/AL   | 4½" 114mm     | 5½" 140mm    | 2¾" 70mm   |

#### **Step Light**

Guarded step light with heavy ribbed glass, covered by a cast brass guard - polished finish. The rear box is recessed into the bulkhead with only 1" (24mm) projecting forwards. Ideal for low level lighting of stairways or other vulnerable interior or sheltered areas. Fitted SBC bulb holder. Max 15w.




#### **NEW**

| Brass       | Chrome      | Width | Height | Recess |
|-------------|-------------|-------|--------|--------|
| 7576/BR/B15 | 7576/CP/B15 | 5½"   | 43/8"  | 1½"    |
|             |             | 140mm | 111mm  | 38mm   |

#### **Copper Converters**

A range of copper casings that fit over Aqua Signal series 40 lights to give them a pleasing traditional appearance. Ideal for classic and traditional boats where modern lights look out of place. The copper converter simply slips over the light and is permanently held in place by the bulb holder securing nut. The result is a light that looks, feels and weathers like a genuine old pattern lamp but, as the converter only covers the body of the light, all the approved aspects of the bulb and lens remain intact.



| Part No.   | Туре      |
|------------|-----------|
| 0185/CO/PO | Port      |
| 0185/CO/ST | Starboard |
| 0185/CO/MH | Masthead  |
| 0185/CO/SN | Stern     |
| 0185/CO/BI | Bi-colour |



#### **Navigation Lights - Oil**

Although strictly speaking not approved to current regulations, these oil navigation lamps are still very effective at night and could be considered as a backup to any other electric navigation lights fitted. Manufactured in copper with a polished unlacquered finish, they will complement traditional craft and give many years of good service. Fitted with 4" (100mm) dioptric lens (unless otherwise stated).





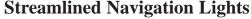
# NEW

| Part Number    | Lamp              | Overall Height |
|----------------|-------------------|----------------|
| 0151/CO/100/PO | Port              |                |
| 0151/CO/100/ST | Starboard         | 9½"            |
| 0152/CO/100    | Masthead          | 240mm          |
| 0157/CO/100    | Stern             |                |
| 0153/CO/100    | Anchor (plain)    | 93/4"          |
| 0156/CO/100    | Anchor (dioptric) | 248mm          |

#### **Navigation Lights - Electric**

A selection of traditional electric navigation lights in gunmetal or brass.





Port, starboard and masthead electric lights in classic streamlined design. Cast in gunmetal and then polished, they are also available chrome plated, and come fitted with a dioptric lens and SBC bulb holder.



| Gunmetal   | Chrome     | Type      | Base Dimensions |            |
|------------|------------|-----------|-----------------|------------|
| 9738/GM/PO | 9738/CP/PO | Port      | 6½" x 2½"       | 160 x 72mm |
| 9738/GM/ST | 9738/CP/ST | Starboard |                 |            |
| 9739/GM    | 9739/CP    | Masthead  | 6½" x 3½"       | 160 x 89mm |



#### **Miniature Navigation Lights**

Cast in gunmetal with a polished finish and also available chrome plated. These electric navigation lights have a plain lens and SBC bulb holder. Available in masthead and stern.

| Gunmetal | Chrome  | Type     | Dimensions |               |
|----------|---------|----------|------------|---------------|
|          |         |          | O.A. Heigl | nt x Diameter |
| 9733/GM  | 9733/CP | Masthead | 51/4" x 3" | 133 x 75mm    |
| 9734/GM  | 9734/CP | Stern    |            |               |

#### **Brass Navigation Lights**

This range of cast brass navigation lights are approved by the Italian RINA for boats up to 12 metres. They are supplied complete with 12v 18w bulbs and are available brass or chrome finish.



| Brass     | Chrome Plated | Type      | Height | Width | Projection |
|-----------|---------------|-----------|--------|-------|------------|
| 0111/BR/P | 0111/CP/P     | Port      |        |       |            |
| 0111/BR/S | 0111/CP/S     | Starboard | 3½"    | 23/4" | 23/16"     |
| 0112/BR   | 0112/CP       | Masthead  | 90mm   | 70mm  | 62mm       |
| 0113/BR   | 0113/CP       | Stern     |        |       |            |





#### **Lifeboat Globe Lamp**

Davey & Co. have produced this polished brass oil lamp for over a century. Standard safety equipment for many years in ships lifeboats, it is today widely used for general and emergency lighting. The globe is 6" (150mm) and the burner has a ¼" wick.

Part No. 0190/BR/150



#### **Hurricane Lamp**

The traditional deck, cabin or emergency oil lamp. Made of tinned and lacquered steel. Every boat should have at least one of these inexpensive but effective lights on board.

Part No. 0234

#### **Glasses & Chimneys**



| Part No.   | Description         | Size          |  |
|------------|---------------------|---------------|--|
|            |                     | Base x Height |  |
| 0026       | Gem glass           | 15/8" x 43/4" |  |
|            | To suit 0307/BR     | 42 x 120mm    |  |
| 0025/00/OV | Oval                | 2½" x 10"     |  |
|            | Straight Base       | 64 x 250mm    |  |
| 0025/00/RO | Round               | 2½" x 9½"     |  |
|            | Straight Base       | 64 x 240mm    |  |
| 0445       | Bell Glass Frosted  | 3½" x 2½"     |  |
|            | To suit 7215 & 0396 | 90 x 65mm     |  |

**Lamp Wick** Supplied in rolls of 10 metres.



|       | Width                        |  |  |
|-------|------------------------------|--|--|
| 1/4"  | 6mm                          |  |  |
| 3/8"  | 10mm                         |  |  |
| 1/2"  | 12mm                         |  |  |
| 5/8"  | 16mm                         |  |  |
| 3/4"  | 19mm                         |  |  |
| 1"    | 25mm                         |  |  |
| 11/8" | 27mm                         |  |  |
| 11/4" | 32mm                         |  |  |
|       | 3/8" 1/2" 5/8" 3/4" 1" 11/8" |  |  |



Barton burner, as fitted to the Davey anchor lamp and globe lamp. Accepts 1/4" (6mm) wick.

Part No. 0088/BR




#### **Switches**

Flush switch rated at 2 amps. Optional back plate 1½" x 2" in brass or chrome.

| Brass   | Chrome  | Type               |
|---------|---------|--------------------|
| 0260/BR | 0260/CP | With back plate    |
| 0362/BR | 0362/CP | Without back plate |





**Hatch & Skylight Fittings** 

**Hatch Fasteners** 

**Hasps & Staples** 

**Anti-Rattle Fastener** 

**Hinges – All Types** 

**Barrel Bolts** 

**Solid Fuel Stoves** 

**Brass Rim & Mortice Locks** 

**Door Furniture** 

**Door & Locker Catches** 

**Table Screws** 

**Flush Rings** 

**Cabin Hooks** 


**Interior Ventilation Grills** 












LEFT HAND LOCK With reversed bolt for door opening outwards.



RIGHT HAND LOCK With reversed bolt for door opening outwards.

#### **Rim Locks**

Traditional cast brass construction with polished cases and keepers. They have a two lever action with bronze springs and the latchbolt is reversible on the 5" and 6"sizes.



| Left Hand      | Right Hand     | Height |       | V     | Vidth |
|----------------|----------------|--------|-------|-------|-------|
| 3522/BR/062/LH | 3522/BR/062/RH | 5"     | 125mm | 21/2" | 62mm  |
| 3523/BR/125/LH | 3523/BR/125/RH | 43/8"  | 111mm | 5"    | 125mm |
| 3523/BR/150/LH | 3523/BR/150/RH | 43/8"  | 111mm | 6"    | 150mm |

#### **Mortice Locks**

Brass locks in two versions. The toilet door lock is secured with a lever operated square spindle, which is supplied as part of the escutcheon set. The cabin lock is operated by key, two of which are supplied with each lock. Escutcheon plates must be ordered separately. All items also available in chrome.



| Lock Face Plate Size    |              | 61/4" x 31/2"     | 159 x 87mm     |
|-------------------------|--------------|-------------------|----------------|
| Lock Case Size          |              | 21/8" x 3" x 3/8" | 72 x 77 x 10mm |
| Toilet Lock             | Toilet Lock  |                   | tcheons        |
| 3474/BR/LH              | Left Handed  |                   |                |
| 3474/BR/RH Right Handed |              | 381               | 9/BR           |
| (illustrated)           |              |                   |                |
| Cabin Lock              |              |                   |                |
| 3476/BR/LH              | Left Handed  |                   |                |
| (illustrated)           |              | 380               | 9/BR           |
| 3476/BR/RH              | Right Handed |                   |                |

#### **Die Cast Brass Furniture**

A range of furniture in die cast brass with 5/16" (8mm) spindles, ideally suited to the 3474 & 3476 style of locks. Stamped brass rose is an optional extra. Also available in chrome plated finish.



| Brass   | Furniture Type    | Sizes       |      |
|---------|-------------------|-------------|------|
| 3477/BR | Oval Knob & Ring  | Knob: 2"    | 50mm |
| 3478/BR | Oval Knob & Knob* | Ring: 13/8" | 35mm |
| 3485/BR | Lever             | Lever: 3"   | 75mm |
| 3482/BR | Rose              | Rose: 13/4" | 45mm |

<sup>\*</sup> Not pictured

#### **Sliding Door Locks**

Manufactured in brass, these flush sliding door locks come complete with full escutcheons, lever handles and striking plates. The cabin lock is supplied with 2 keys and the toilet lock is operated with a lever on the inside. Minimum door thickness 20mm. Also available in chrome.





|                                    |            | Escutcheon | Lock Case   |
|------------------------------------|------------|------------|---|
| Toilet Lock                        |            | Plate Size | Size  |
| 3838/BR/LH Left Hand (illustrated) |            |            |   |
| 3838/BR/RH Right Hand              |            | 6½" x 3½"  | 2 <sup>7</sup> / <sub>8</sub> " x 3 x <sup>3</sup> / <sub>8</sub> " |
| Cabin Lock                         |            | 159 x 87mm | 72 x 77 x 10mm  |
| 3448/BR                            | Not handed |            |   |



#### **Traditional Furniture**

This range is supplied as knob & knob or ring and knob for both rim and mortice locks. The knob is  $1\frac{3}{4}$ " (44mm) in diameter and the ring is 2" (50mm). All sets come complete with round roses, escutcheons with covers and  $\frac{5}{16}$ " (8mm) spindles.



| Brass     | Furniture Type | Lock Type |  |
|-----------|----------------|-----------|--|
| 9200/BR/M | Knob & Ring    | Mortice   |  |
| 9200/BR/R | Knob & Ring    | Rim       |  |
| 9203/BR/M | Knob & Knob    | Mortice   |  |
| 9203/BR/R | Knob & Knob    | Rim       |  |

#### Oval Knob & Ring

A smaller set than the above with a  $1\frac{3}{4}$ " (44mm) oval knob and  $1\frac{1}{2}$ " (38mm) ring. Manufactured from high quality cast brass components with a polished finish. All sets come complete with round roses, escutcheons with covers and  $\frac{5}{16}$ " (8mm) spindles.



| Brass     | Lock Type |
|-----------|-----------|
| 9205/BR/M | Mortice   |
| 9205/BR/R | Rim       |

#### Cylinder Rim Lock with Dead Lock

Pressed brass case complete with flat striker with a box keeper available as an optional extra. This cylinder lock comes in two sizes to suit doors 20mm & 25mm thick and operates externally by key and internally by knurled knob. Also available in chrome.





| Brass      | Door Thickness | Height | Width |
|------------|----------------|--------|-------|
| 3656/BR/20 | 15mm           | 31/8"  | 21/4" |
| 3656/BR/25 | 20mm           | 100mm  | 60mm  |
| 3837/BR    | Box Keeper     |        |       |



#### **Push Button Catch**

Manufactured in brass and available polished or chrome plated. Supplied complete with striking plate. Maximum door thickness 1" (25mm).

| Brass   | Chrome  | Latch I  | Dimensions | Knob D | iameter |
|---------|---------|----------|------------|--------|---------|
| 3092/BR | 3092/CP | 1½" x ¾" | 38 x 20mm  | 13/16" | 30m     |



#### **Cupboard Latch**

Brass construction. Available in left and right hand. (Left hand illustrated).

| Brass      | Hand  | Size       |
|------------|-------|------------|
| 3114/BR/LH | Left  | 31/4" x 1" |
| 3114/BR/RH | Right | 80 x 25mm  |



#### Oval Knob & Spindle

Brass knob to suit 3114 latch.

Part No. 3853/BR



#### Spindle & Rose

Brass operating spindle to suit 3114 latch.

Part No. 3852/BR



#### **Box Key**

Brass key to operate 3852 spindle.

**Part No. 1612** 



#### Hinges

All of our extensive range of hinges are cast or extruded in brass or gunmetal and fitted with pins of the same material. Most items can be chrome plated to special order.

#### **Brass Butt Hinges**

Extruded brass with brass pin. Satin finish.



| Brass Butt  | Size                  |            |
|-------------|-----------------------|------------|
|             | Length x Width (open) |            |
| 8971/BR/025 | 1" x 5/8"             | 25 x 16mm  |
| 8971/BR/037 | 1½" x 1/8"            | 38 x 22mm  |
| 8971/BR/044 | 1¾" x 1"              | 44 x 25mm  |
| 8971/BR/050 | 2" x 11/8"            | 51 x 29mm  |
| 8971/BR/062 | 2½" x 1¾"             | 64 x 35mm  |
| 8971/BR/075 | 3" x 15%"             | 76 x 41mm  |
| 8971/BR/100 | 4" x 23/8"            | 102 x 60mm |

#### **Brass Back Flap**

Extruded brass with brass pin. Satin finish.



| Brass       | Size          |
|-------------|---------------|
| Back Flap   | Length x      |
|             | Width (open)  |
| 8976/BR/031 | 11/4" x 17/8" |
|             | 32 x 48mm     |
| 8976/BR/037 | 1½" x 2¾"     |
|             | 38 x 60mm     |
| 8976/BR/050 | 2" x 3"       |
|             | 51 x 76mm     |
| 8976/BR/062 | 2½" x 4"      |
|             | 64 x 102mm    |

#### **Brass Lift-Off Hinges**

Extruded brass with brass pin. Satin finish. The hand is determined by which half retains the pin.



| Left Hand      | Right Hand     | Size         |
|----------------|----------------|--------------|
|                |                | Length x     |
|                |                | Width (open) |
| 8975/BR/LH/050 | 8975/BR/RH/050 | 2" x 11/8"   |
|                |                | 51 x 29mm    |
| 8975/BR/LH/062 | 8975/BR/RH/062 | 2½" x 1¾"    |
|                |                | 64 x 35mm    |
| 8975/BR/LH/075 | 8975/BR/RH/075 | 3 x 15/8"    |
|                |                | 76 x 41mm    |

#### **Counter Flap Hinge**

Extruded brass with brass pin. Polished finish.



| Counter Flap | Size           |  |
|--------------|----------------|--|
|              | Length x Width |  |
|              | (open)         |  |
| 8979/BR/025  | 1 x 3"         |  |
|              | 25 x 75mm      |  |
| 8979/BR/031  | 1¼ x 4"        |  |
|              | 32 x 100mm     |  |
| 8979/BR/037  | 1½ x 4½"       |  |
|              | 38 x 115mm     |  |

#### **Fancy Hinge**

Pressed brass with brass pin and polished finish.



| Brass       | Chrome      | Size           |
|-------------|-------------|----------------|
|             |             | Length x Width |
|             |             | (open)         |
| 8977/BR/031 | 8977/CP/031 | 1½ x 2½"       |
|             |             | 38 x 66mm      |
| 8977/BR/050 | 8977/CP/050 | 2 x 3"         |
|             |             | 50 x 76mm      |

#### **Continuous Hinge**

Supplied in polished brass with brass pin. 72" (1829mm) length.



| Brass       | Width Open |      | Hole  | Centres |
|-------------|------------|------|-------|---------|
| 8978/BR/025 | 1"         | 25mm | 23/8" | 60mm    |
| 8978/BR/032 | 11/4"      | 32mm |       |         |



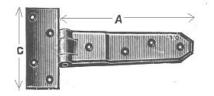
#### **Hook & Ride Hinges**

Traditional style lift-off hinges cast in brass with a polished finish. When fitting to companionway doors, or similar applications, one straight and one curved hinge is used per door. The curved hinges are handed (left hand illustrated) and the straight ones are universal.



| Straight    | Curved Left    | Curved Right   | Pintle Plate |           | Pintle Plate S |        |
|-------------|----------------|----------------|--------------|-----------|----------------|--------|
|             |                |                |              |           | I              | Length |
| 8871/BR/100 | 8872/BR/LH/100 | 8872/BR/RH/100 | 1½" x ¾"     | 38 x 19mm | 4"             | 100mm  |
| 8871/BR/150 | 8872/BR/LH/150 | 8872/BR/RH/150 | 21/4" x 1"   | 56 x 25mm | 6"             | 150mm  |





#### **Tee Hinge**

Heavy duty cast brass hinges with a polished finish.

| Brass       | Dimension A |       | Dimension C |       | Strap Width |      |
|-------------|-------------|-------|-------------|-------|-------------|------|
| 8875/BR/150 | 6"          | 150mm | 4"          | 100mm | 13/4"       | 44mm |
| 8875/BR/200 | 8"          | 200mm | 5"          | 125mm | 2"          | 50mm |
| 8875/BR/250 | 10"         | 250mm | 51/2"       | 140mm | 21/2"       | 64mm |

#### **Strap Hinge**

Heavy duty cast brass strap hinge with a polished finish.

| Brass       | Length Overall |       | V     | Vidth |
|-------------|----------------|-------|-------|-------|
| 8870/BR/200 | 8"             | 200mm | 13/8" | 35mm  |
| 8870/BR/250 | 95/8"          | 245mm | 1½"   | 38mm  |
| 8870/BR/300 | 113/4"         | 298mm | 13/8" | 35mm  |



#### **Single Tail Hinge**

Cast in gunmetal with a polished finish and gunmetal pin.

| Gunmetal | Length Overall |       | Width |      |  |
|----------|----------------|-------|-------|------|--|
| 8879/GM  | 6"             | 150mm | 11/4" | 32mm |  |



#### **Skylight Hinge**

Cast in gunmetal with a polished finish. Centre section is curved to suit skylight frame.



| Gunmetal | Length  | Length         | Length    | Width |
|----------|---------|----------------|-----------|-------|
|          | Overall | Centre Section | of Straps |       |
| 8874/GM  | 12½"    | 3"             | 43/4"     | 1½"   |
|          | 318mm   | 75mm           | 120mm     | 38mm  |



#### **Hatch Hinges**

Two sizes and patterns of hinges with raised straps to suit hatches. Cast in brass, they are also available chrome plated.

|         |              |       |            |      |                 | -    |
|---------|--------------|-------|------------|------|-----------------|------|
| Brass   | Strap Length |       | Base Width |      | Clearance Under |      |
|         |              |       |            |      | S               | trap |
| 0820/BR | 5½"          | 140mm | 23/8"      | 60mm | 13/8"           | 35mm |
| 0821/BR | 33/4"        | 95mm  | 23/8"      | 60mm | 1/4"            | 7mm  |



#### **Locker & Strap Hinges**

Light duty hinges die cast in brass. Also available in chrome.

| Brass   | Length |       | Width |      |  |
|---------|--------|-------|-------|------|--|
| 0833/BR | 37/8"  | 98mm  | 1"    | 25mm |  |
| 0831/BR | 33/4"  | 95mm  | 21/4" | 57mm |  |
| 0823/BR | 4"     | 103mm | 11/4" | 32mm |  |

#### **Catches & Fasteners**

We offer a range of catches and fasteners in brass and gunmetal for use inside and outside the boat. Some are also stocked in chrome, others can be chrome plated to order.



**Toggle Fasteners** 

Die cast in brass in three patterns. Natural finish or chrome plated.

| Brass   | Chrome  | Overall Size  |            | Pattern                |
|---------|---------|---|------------|------------------------|
| 3085/BR | 3085/CP | 2 <sup>7</sup> / <sub>8</sub> " x 1 <sup>3</sup> / <sub>8</sub> " | 72 x 35mm  | Vertical to Vertical   |
| 3086/BR | 3086/CP | 3" x 11/4"  | 75 x 32mm  | Vertical to Horizontal |
| 3107/BR | 3107/CP | 4½" x 1½"   | 110 x 48mm | Vertical to Vertical   |
|         |         |   |            | for padlock            |





#### **Anti-Rattle Fastener**

A very versatile and effective catch for door, drawer or hatch fastening. The spring-loaded arm maintains pressure on the striking plate to ensure a firm, anti-rattle closure. Manufactured in brass and available lacquered or chrome plated.

| Part No. | Arm Plate Dimensions |           | Striking Plate Length |      |
|----------|----------------------|-----------|-----------------------|------|
| 8155/BR  | 1" x 15/8"           | 25 x 33mm | 3"                    | 75mm |
| 8155/CP  | 1" x 15/8"           | 25 x 33mm | 3"                    | 75mm |





#### **Turn Buttons**

Buttons only available in brass, buttons on plates in brass and chrome.

| Buttons     |        |      | Buttons on Plates |              |             |          |      |
|-------------|--------|------|-------------------|--------------|-------------|----------|------|
| Brass       | Length |      |                   | Brass Chrome |             | Diameter |      |
| 8150/BR/025 | 1"     | 25mm |                   | 8151/BR/037  | 8151/CP/037 | 1½"      | 38mm |
| 8150/BR/031 | 11/4"  | 31mm |                   | 8151/BR/044  | 8151/CP/044 | 13/4"    | 44mm |
| 8150/BR/037 | 1½"    | 38mm |                   | 8151/BR/050  | 8151/CP/050 | 2"       | 50mm |
| 8150/BR/050 | 2"     | 50mm |                   | -            | -           |          | -    |



#### **Automatic Button**

A gravity operated locker catch which simply swings to one side to allow opening. Cast in brass, and complete with screw bush, it is available in polished finish or chrome plated.

| Brass   | Chrome  | V     | Vidth |
|---------|---------|-------|-------|
| 8154/BR | 8154/CP | 11/4" | 31mm  |



#### **Double Ball Catch**

Brass with steel balls.

| Brass       | Length x Width  |
|-------------|-----------------|
| 8483/BR/043 | 111/16" x 5/16" |
|             | 43 x 8mm        |
| 8483/BR/049 | 115/16" x 3/8"  |
|             | 49 x 10mm       |





#### **Locker Catch**

Spring loaded rocking catch and keeper in die cast brass.

| Brass   | Plate Length                         |
|---------|--------------------------------------|
| 3091/BR | 1 <sup>1</sup> / <sub>4</sub> " 32mm |



#### Hasp & Staple

Heavy duty cast brass and polished, these hasps & staples should not be confused with standard pressed or lightweight die castings.

| Brass       | I     | ength | V      | Vidth |
|-------------|-------|-------|--------|-------|
| 8955/BR/075 | 3"    | 75mm  | 1"     | 25mm  |
| 8955/BR/094 | 33/4" | 95mm  | 13/16" | 30mm  |
| 8955/BR/112 | 41/2" | 114mm | 13/16" | 30mm  |
| 8955/BR/150 | 61/4" | 158mm | 1½"    | 38mm  |



#### Mini Hasp

Die cast brass and available in natural finish or chrome plated.

| Brass   | Chrome  | Length   | Width   |
|---------|---------|----------|---------|
| 4107/BR | 4107/CP | 2½" 55mm | 2" 50mm |



#### **Turn Button Hasps**

Available in polished cast brass, these fitting are suitable for skylight closures, lockers and many other applications.

| Brass       | I     | ength | V      | Vidth |
|-------------|-------|-------|--------|-------|
| 8930/BR/075 | 3"    | 75mm  | 13/16" | 30mm  |
| 8930/BR/106 | 43/8" | 112mm | 1½"    | 38mm  |





#### **Hatch & Skylight Fasteners**

Solidly cast in brass, this strong fitting is also available with a locking mechanism. Key supplied separately.

| ` Part No. | Type                    | Bolt Size                           | Base Plate   |
|------------|-------------------------|-------------------------------------|--------------|
| 8784/BR    | Plain                   | 2" x <sup>5</sup> / <sub>16</sub> " | 17/8" x 3/4" |
| 8784/BR/L  | With Lock               | 50 x 8mm                            | 47 x 20mm    |
| 8784/00/K  | Key for locking pattern |                                     |              |



#### **Holding Down Bolt**

Manufactured in gunmetal and polished, these strong securing screws are ideal for skylights, hatches etc.

| Part No.    | В         | olt Size   | Fork I       | Base Plate |
|-------------|-----------|------------|--------------|------------|
| 8789/GM/075 | 3" x 3/8" | 75 x 10mm  | 21/4" x 3/4" | 60 x 19mm  |
| 8789/GM/150 | 6" x ½6"  | 150 x 11mm | 1¾" x 1¾"    | 44 x 44mm  |



#### **Table Screw**

Polished brass with two plates and a thumbscrew.

| Brass           |           | Screw     | Pl               | ate       |
|-----------------|-----------|-----------|------------------|-----------|
| 8786/BR/075/010 | 3" x 3/8" | 75 x 10mm | 1 7/16" x 15/16" | 36 x 25mm |
| 8786/BR/075/012 | 3" x ½"   | 75 x 12mm | 2" x 11/4"       | 50 x 31mm |



**Table Screw** 

Polished brass with round plate and screw eye.

| Brass   | Screw                | Plate Diameter |
|---------|----------------------|----------------|
| 8787/BR | 3½" x 3/8" 89 x 10mm | 2" 50mm        |





| Brass       | Chrome      | Height |
|-------------|-------------|--------|
| 8260/BR/037 | 8260/CP/037 | 1½"    |
|             |             | 38mm   |
| 8260/BR/050 | 8260/CP/050 | 2"     |
|             |             | 50mm   |

**Double Hook** 



Height: 2½" (60mm)

| Brass   | Chrome  |
|---------|---------|
| 8262/BR | 8262/CP |

**Compact Hook** 



Projection: 3/4" (20mm)

| Brass   | Chrome  |
|---------|---------|
| 0691/BR | 0691/CP |



#### **Folding Coat Hook**

| Brass   | Type  | Height | Projection | Projection |
|---------|-------|--------|------------|------------|
|         |       | O.A.   | (in use)   | (folded)   |
| 8302/BR | 3-Arm | 3"     | 33/8"      | 3/8"       |
|         |       | 75mm   | 85mm       | 19mm       |
| 8303/BR | 4-Arm | 43/4"  | 51/8"      | 3/4"       |
|         |       | 122mm  | 128mm      | 19mm       |



#### **Flush Rings**

These flush rings are high quality in all brass with a generous recess to allow fingers access to the rings.



#### **Rectangular with Catch**

| Brass       | Chrome      | Dime  | nsions    |
|-------------|-------------|---|-----------|
| 8480/BR/044 | 8480/CP/044 | 1 <sup>3</sup> / <sub>4</sub> " x 1 <sup>1</sup> / <sub>4</sub> " | 44 x 32mm |
| 8480/BR/050 | 8480/CP/050 | 2" x 1½"  | 50 x 38mm |



#### Rectangular

| Brass       | Chrome      | Dime  | nsions    |
|-------------|-------------|---|-----------|
| 8500/BR/037 | 8500/CP/037 | 1 <sup>9</sup> / <sub>16</sub> " x 1 <sup>3</sup> / <sub>16</sub> " | 40 x 30mm |
| 8500/BR/044 | 8500/CP/044 | 113/16" x 115/16"   | 46 x 34mm |
| 8500/BR/050 | 8500/CP/050 | 2" x 1½"  | 50 x 38mm |
| 8500/BR/069 | 8500/CP/069 | 2 <sup>3</sup> / <sub>4</sub> " x 1 <sup>7</sup> / <sub>8</sub> "   | 70 x 48mm |
| 8500/BR/075 | 8500/CP/075 | 3" x 2½"  | 75 x 64mm |



#### Round

| Brass       | Chrome      | Di    | imensions |
|-------------|-------------|-------|-----------|
| 8502/BR/037 | 8502/CP/037 | 1½"   | 38mm      |
| 8502/BR/044 | 8502/CP/044 | 13/4" | 45mm      |
| 8502/BR/050 | 8502/CP/050 | 2"    | 50mm      |
| 8502/BR/062 | 8502/CP/062 | 25/8" | 67mm      |



#### **NEW Heavy Duty Lifting Ring with Catch**

Heavy duty brass fitting, which can be operated with two or more fingers from the outside. Also fitted with removable inner handle.

| Brass   | Chrome  | Plate Dimensions |           |  |
|---------|---------|------------------|-----------|--|
| 8481/BR | 8481/CP | 4" x 31/8"       | 98 x 80mm |  |



#### **NEW Heavy Duty Lifting Ring without Catch**

Flush brass fitting enabling two or more fingers to be used for heavier hatches.

| Brass   | Chrome  | Dimensions |           |
|---------|---------|------------|-----------|
| 8482/BR | 8482/CP | 3" x 2"    | 75 x 55mm |



#### **Brass Drop Rings**

All brass construction.

| Brass       | Dimensions |          |
|-------------|------------|----------|
| 8520/BR/075 | 3" x 5/8"  | 75 x16mm |



#### Flush Drawer Handle

All brass construction with polished finish. Chrome available to order.

| Brass       | Dimensions |           |
|-------------|------------|-----------|
| 9113/BR/075 | 3" x 11/8" | 75 x 47mm |
| 9113/BR/087 | 3½"x 2"    | 89 x 50mm |



#### **Drawer Pull**

A lightweight drawer pull in pressed brass, polished or chrome plated.

| Brass   | Chrome  | Dimensions |           |
|---------|---------|------------|-----------|
| 9110/BR | 9110/CP | 3¾" x 1½"  | 95 x 38mm |



#### **Drawer Pull**

Cast brass drawer pull in polished brass finish or chrome plated.

| Brass   | Chrome  | Dimensions |           |
|---------|---------|------------|-----------|
| 9112/BR | 9112/CP | 3¾" x 1½"  | 95 x 38mm |



#### Sash or Door Handles

Cast brass with a polished finish. Can be chrome plated to order.



| Brass       | Length |       | Pro    | jection |
|-------------|--------|-------|--------|---------|
| 9121/BR/070 | 23/4"  | 70mm  | 13/16" | 22mm    |
| 9121/BR/140 | 5½"    | 140mm | 11/8"  | 29mm    |

#### **Canted Brass Handle**

Cast in brass and then polished. Also available chrome plated.



| Brass   | Length |       | Projection |      |
|---------|--------|-------|------------|------|
| 9122/BR | 6"     | 150mm | 13/8"      | 35mm |
| 9122/CP |        |       |            |      |

#### **Barrel Bolts**

Solid brass extrusions in straight and cranked patterns, supplied polished or chrome plated.



#### **Straight Pattern**

| Brass       | Chrome      | Le    | ength |
|-------------|-------------|-------|-------|
| 9011/BR/050 | 9011/CP/050 | 2"    | 50mm  |
| 9011/BR/062 | 9011/CP/062 | 21/2" | 64mm  |
| 9011/BR/075 | 9011/CP/075 | 3"    | 75mm  |
| 9011/BR/100 | 9011/CP/100 | 4"    | 100mm |
| 9011/BR/150 | -           | 6"    | 150mm |



#### **Cranked Pattern**

| Brass       | Chrome      | L  | ength |
|-------------|-------------|----|-------|
| 9012/BR/075 | 9012/CP/075 | 3" | 75mm  |
| 9012/BR/100 | 9012/CP/100 | 4" | 100mm |

#### **Cabin Hooks**

Silent pattern in brass or chrome plate finish. Standard pattern also available.



#### **Silent Pattern**

| Brass       | Chrome      | Le    | ength |
|-------------|-------------|-------|-------|
| 8802/BR/062 | 8802/CP/062 | 21/2" | 62mm  |
| 8802/BR/075 | 8802/CP/075 | 3"    | 75mm  |
| 8802/BR/100 | 8802/CP/100 | 4"    | 100mm |
| 8802/BR/125 | 8802/CP/125 | 5"    | 125mm |
| 8802/BR/150 | 8802/CP/150 | 6"    | 150mm |
| 8802/BR/200 | 8802/CP/200 | 8"    | 200mm |



#### **Self Gripping Door Stop**

Cast in brass with a rubber buffer, the hook automatically holds the door in the open position. Available in brass and chrome.

| Brass      | Chrome     | Base I | Diameter | Pro   | jection |
|------------|------------|--------|----------|-------|---------|
| 8806/BR/40 | 8806/CP/40 | 1%16"  | 40mm     | 13/4" | 45mm    |
| 8806/BR/50 | 8806/CP/50 | 2"     | 50mm     | 25/8" | 65mm    |
| Heavy Duty |            |        |          |       |         |
| 8807/BR/58 | 8807/CP/58 | 21/4"  | 58mm     | 3"    | 75mm    |



#### **Spring Door Holder**

Spring loaded jaws catch and hold the stem to secure the door in the open position. Available in brass or chrome finish.

| Brass   | Chrome  | Base         | e Size    |
|---------|---------|--------------|-----------|
| 3165/BR | 3165/CP | 23/8" x 1/2" | 60 x 12mm |



#### Hatch, Skylight & Window Stays

From this group of products it should be possible to select a fitting that will support any kind of opening flap on the boat, be it horizontal, vertical or something in between.



#### **Bar Type Quadrants**

These bar quadrants are available in two sizes in brass or chrome plated finish. The smaller size has a wing nut to lock it in place whilst the larger one has a wheel and three notches.

| Brass       | Chrome      |     | Length | Appro | ox. Travel |
|-------------|-------------|-----|--------|-------|------------|
| 8749/BR/178 | 8749/CP/178 | 7½" | 190mm  | 51/2" | 140mm      |
| 8749/BR/294 | 8749/CP/294 | 12" | 300mm  | 9"    | 230mm      |

# 8746 8747 8743

#### **Skylight Lifters**

All of these lifts are manufactured from brass and supplied in a polished finish. The small 8746 lifter has a self-locking bracket to secure it, whereas the other two are heavy duty lifts utilising a tee bar screw.

| Brass       | Length |       | Approx. Travel |       |
|-------------|--------|-------|----------------|-------|
| 8746/BR/190 | 7½"    | 190mm | 6½"            | 165mm |
| 8746/BR/250 | 10"    | 250mm | 81/2"          | 216mm |
| 8747/BR/350 | 16"    | 400mm | 14½"           | 368mm |
| 8747/BR/525 | 21½"   | 545mm | 19"            | 483mm |
| 8743/BR/250 | 10"    | 250mm | 8"             | 200mm |
| 8743/BR/350 | 14"    | 350mm | 12"            | 300mm |



#### **Telescopic & Slide Stays**

Manufactured in brass and also available chrome plated. Both sizes of 8748 are tubular with the miniature version having a twist lock collar and the larger pattern a wheel lock. The 1209 has a sprung loaded ball bearing which locates in the fully extended position and applies friction on the flat bar at intermediate points.

| Brass       | Chrome      | Min & Max Length |             |
|-------------|-------------|------------------|-------------|
| 8748/BR/MIN | 8748/CP/MIN | 93/4" - 151/2"   | 247 - 396mm |
| 8748/BR/287 | 8748/CP/287 | 113/4" - 197/8"  | 300 - 505mm |
| 8748/BR/353 | 8748/CP/353 | 14½" - 25½"      | 368 - 645mm |
| 1209/BR     | 1209/CP     | 11/8" - 81/2"    | 28 - 220mm  |



#### **Hatch Slides**

Our ¾" brass tracks, **1296/BR/T/19** & **1321/BR/T/19**, mate perfectly together to provide secure, smooth running hatch sliding gear. Supplied in 10 foot (3 metre) lengths. See page 33 for details.



#### **Ventilators**

We list a range of brass ventilators for various applications on the boat from simple air flow to heating grills and covers for deck vents. All are available chrome plated and stainless steel to special order.

#### NEW





#### Hit & Miss

| Brass           |          | Size        |
|-----------------|----------|-------------|
| 8542/BR/150/075 | 6" x 3"  | 150 x 75mm  |
| 8542/BR/150/150 | 6" x 6"  | 150 x 150mm |
| 8542/BR/225/075 | 9" x 3"  | 228 x 75mm  |
| 8542/BR/225/150 | 9" x 6"  | 228 x 150mm |
| 8542/BR/305/075 | 12" x 3" | 305 x 75mm  |


#### Louvre

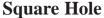
| Brass           |           | Size        |
|-----------------|-----------|-------------|
| 8547/BR/150/075 | 6" x 3"   | 150 x 75mm  |
| 8547/BR/150/150 | 6" x 6"   | 150 x 150mm |
| 8547/BR/150/225 | 6" x 9"   | 150 x 225mm |
| 8547/BR/225/075 | 9" x 3"   | 225 x 75mm  |
| 8547/BR/225/150 | 9" x 6"   | 225 x 150mm |
| 8547/BR/225/225 | 9" x 9"   | 225 x 225mm |
| 8547/BR/305/075 | 12" x 3"  | 305 x 75mm  |
| 8547/BR/305/150 | 12" x 6"  | 305 x 150mm |
| 8547/BR/305/225 | 12" x 9"  | 305 x 225mm |
| 8547/BR/305/305 | 12" x 12" | 305 x 305mm |





**Oblong Slot** 







| N | E | W |  |
|---|---|---|--|
|   |   |   |  |

| Brass           | Size                |            |
|-----------------|---------------------|------------|
| 8548/BR/150/075 | 6" x 3"             | 150 x 75mm |
| 8548/BR/225/075 | 9" x 3" 228 x 75n   |            |
| 8548/BR/225/150 | 9" x 6" 228 x 150mm |            |
| 8548/BR/303/075 | 12" x 3" 305 x 75mm |            |

| Brass           | Size    |             |  |
|-----------------|---------|-------------|--|
| 8549/BR/150/075 | 6" x 3" | 150 x 75mm  |  |
| 8549/BR/225/075 | 9" x 3" | 228 x 75mm  |  |
| 8549/BR/225/150 | 9" x 6" | 228 x 150mm |  |

#### **Round Hit & Miss**







#### **Round Grill**

Heavy cast brass and polished.

| Brass       | Diameter |
|-------------|----------|
| 8543/BR/159 | 61/4"    |
|             | 160mm    |



Traditional style fitting with polished cast gunmetal bracket and wooden roller. It can also be supplied chrome plated.

| Gunmetal | Chrome  | Overall Width |       | Overall Height |       |
|----------|---------|---------------|-------|----------------|-------|
| 8045/GM  | 8045/CP | 6"            | 150mm | 5"             | 125mm |

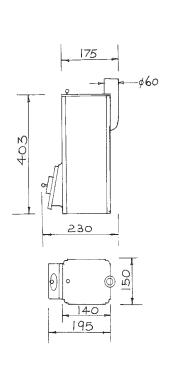




#### **Solid Fuel Stoves**

#### **Hot Pot Stove**

A slimline solid fuel cabin heater designed for boats up to around 30 feet (10 metres) in length and solidly manufactured from cast iron. Taking up very little space, this stove puts out a tremendous amount of heat for its size particularly when burning small smokeless fuels such as 'Coalite'. Each stove is supplied complete with two internal grids and an ash pan. Optional extras include a sandblasted gunmetal water well deck flange and a 'rain hat' for the flue.





#### **Key Features**

- Cast iron construction for good heat radiation.
- Infinite air intake adjustment to control heat output.
- Flue positioned partway down the main body to improve draw and to allow gravity feed of fuel.
- Positive locking closure on front door for security.
- Flexible and inexpensive installation using standard 2½" (64mm) gas pipe and fittings.
- Will burn most solid fuels, although we recommend small smokeless coal for best performance.
- Top loading.

| Part Number | Item                              |
|-------------|-----------------------------------|
| 3126/BL     | Hot Pot stove c/w ash pan         |
| 3128/GM     | Water Well deck flange – gunmetal |
| 3129/BR     | Flue Cap – brass                  |







#### **Water Well Deck Flanges**

For other makes of stoves we also manufacture this water well flange in galvanised iron to take flue pipes 4" in diameter. Part No. 2461/GA/100

#### **Fiddle Rail Stanchions**

A range of polished, solid brass stanchions for use as fiddle rail supports for galley, shelves, tables etc. or for curtain rods. Available in two sizes and three formations, all taking 3/8" (9mm) rod.



| End Fitting | Through Fitting | Corner Fitting | Н     | eight |
|-------------|-----------------|----------------|-------|-------|
| 1670/BR/32  | 1671/BR/32      | 1672/BR/32     | 11/4" | 32mm  |
| 1670/BR/48  | 1671/BR/48      | 1672/BR/48     | 17/8" | 48mm  |

Brass rod also available in 10 foot (3 metre) lengths to special order.

#### **Solid Fuel Stoves**



#### **Cast Iron Cooking Stoves**

#### ALL NEW

These cast iron stoves make heating and cooking in boats with solid fuel both a possibility and a pleasure. With their origins dating back to 1891, the Sardine and Little Cod have both been specifically designed to fit into the confined spaces on board and are still carefully manufactured to give superb performance over many years. Suitable for burning wood or lumpwood charcoal, these stoves radiate a solid, dry heat, ideal for cabin warmth and cooking. Controlled by vents on the stoves and damper in the flue pipe they have a right hand door for loading (left hand optional). Available in black stove polish as standard or porcelain enamel in blue, green or red to special order.



#### **Sardine**

Incorporating a fire box with small hearth, one hotplate and a stainless steel fiddle rail, this compact stove will suit even the smallest yacht. Fitted with a wheel vent in the door and utilising 4" (100mm) flue pipe, it is supplied black stove polished as standard. Coloured enamel also available.

| Part Number | Width | Depth | Height | Weight | Heat Output |
|-------------|-------|-------|--------|--------|-------------|
| 3115/BK     | 12"   | 12"   | 12"    | 16kg   | 2-5kw       |
|             | 300mm | 300mm | 300mm  |        |             |



#### Little Cod

50% wider than the Sardine and with two hotplates, the Little Cod is suitable for larger vessels with more crew. Complete with front slide vent and stainless steel fiddle rail this remarkable stove first saw the light of day around 1917 and has been refined over the many intervening years. It utilises 4" (100mm) flue pipe and is supplied black stove polished as standard. Coloured enamel also available.

| Part Number | Width | Depth | Height | Weight | Heat Output |
|-------------|-------|-------|--------|--------|-------------|
| 3116/BK     | 18"   | 13½"  | 13"    | 23kg   | 3-8kw       |
|             | 457mm | 343mm | 330mm  |        |             |











#### Accessories

The following comprise most of the accessories required for a safe and successful installation. Please note that a flue damper must be fitted to adequately control the burn and heat output.

| Part Number | Item                   | Dimensions           |
|-------------|------------------------|----------------------|
| 3117/SB     | Bronze Deck Flange     | OD: 9" (225mm)       |
| 3118/SB     | SS Smoke Head          | OD: 8" (200mm)       |
| 3118/CO     | Copper Smoke Head      | Height: 10" (250mm)  |
| 3119/SS/600 | 4" SS Flue Pipe        | Length: 24" (600mm)  |
| 3119/SS/300 | 4" SS Flue Pipe        | Length: 12" (300mm)  |
| 3119/CO/600 | 4" Copper Flue Pipe    | Length: 24" (600mm)  |
| 3120/SS     | 4" SS Adjustable Elbow | 0-90 degrees         |
| 3121        | Flue Damper            | Diameter: 4" (100mm) |

#### **Drop-in Burner**

A very useful accessory, this bronze alcohol burner simply replaces the hotplate in the summer months so that one can cook without a wood fire being lit. Fitted in seconds, this superior wickless burner is able to simmer and will run on the high setting for 20 minutes on one filling, with 8 minutes being taken to boil a litre of water.

#### Part Number 3122



# Signal, Sound & Safety

#### **Daylight Signal Shapes**

These folding metal shapes are traditionally made to be strong and easily handled. They have swivel eyes top and bottom and a tough black polyester coating that resists scratching and flaking. The small sizes are for vessel up to 20 metres and the larger sizes are made to the DOT specification for merchant ships.





| Part No.    | Type    | Size      | Weight kg |
|-------------|---------|-----------|-----------|
| 3340/00/375 | Ball    | 15" 375mm | 2.0       |
| 3340/00/600 | Ball    | 24" 600mm | 4.5       |
| 3342/00/375 | Diamond | 15" 375mm | 2.0       |
| 3342/00/600 | Diamond | 24" 600mm | 7.0       |

#### **Klaxon Horns**

Manual and electric horns for use on and around the water. Both of these models are manufactured to standard weatherproof IP ratings, and are available in grey stove enamel. Limited stocks of the manual horn in all polished brass are still available. Other Klaxon horns are available to special order.



#### **ES Manual Horn**

| Grey    | Audibility<br>dB @ 1m | Weatherproof<br>Rating | Weight<br>kg |
|---------|-----------------------|------------------------|--------------|
| 2015/GR | 103                   | IP54                   | 1.13         |



#### **Klaxet Marine Horn**

| Grey        | Voltage | Audibility<br>dB @ 1m | Weatherproof<br>Rating | Weight<br>kg |
|-------------|---------|-----------------------|------------------------|--------------|
| 2022/GR/12V | 12V     | 111                   | IP54                   | 1.6          |
| 2022/GR/24V | 24V     | 111                   | 11754                  | 1.6          |



#### **Ships Bells**

Polished brass bells and brackets made in England.

| Part No.    | Mouth Diameter |
|-------------|----------------|
| 2028/BR/100 | 4" 100mm       |
| 2028/BR/150 | 6" 150mm       |
| 2028/BR/200 | 8" 200mm       |
| 2028/BR/300 | 12" 300mm      |

#### **Sounding Leads**

Lead casting with brass thimble and hollow base for tallow. 4lb size also available in polished gunmetal. Marked line also available.



| Lead       | Weight     |
|------------|------------|
| 3070/00/02 | 2lb 0.9kg  |
| 3070/00/04 | 4lb 1.8kg  |
| 3070/00/07 | 7lb 3.1kg  |
| 3070/00/14 | 14lb 6.2kg |
| Bronze     |            |
| 3070/GM/04 | 4lb 0.9kg  |

**Tallow** 

| Part No.   | Weight  |
|------------|---------|
| 2810/00/02 | 8oz     |
|            | 250grms |
| 2810/00/05 | 11lbs   |
|            | 5kg     |

# Signal, Sound & Safety



#### **Coir Rope Fenders**

The traditionally made hitched side fenders are available in a range of standard sizes. The stem fenders and rope fendering are made to customers' requirements and dimensions. We are also able to supply any other kind of traditional rope fenders for inland, coastal or commercial use. Please contact us for details.



#### Sausage Fender

**NEW** 

| Part No.        | Size    | :           |
|-----------------|---------|-------------|
| 2064/00/200/090 | 8 x 3½" | 200 x 90mm  |
| 2064/00/360/125 | 14 x 5" | 360 x 125mm |
| 2064/00/380/200 | 15x 8"  | 380 x 220mm |



#### **Stem Fenders**

We are able to supply stem fenders to suit any vessel. Please send sketch with dimensions for quotation. We can supply in manila, coir or polypropylene ropes.

**Part No. 2062** 



#### **Rope Fendering**

Made to order in natural fibre or synthetic ropes with stainless steel or galvanised core. Available in diameters from 36mm to 112mm.



#### **Jacobs Ladders**

Constructed from round hardwood rungs and plaited polypropylene rope. The rungs are spaced one foot (300mm) apart and the ladders are made to special order to any length from four foot upwards, and priced by the foot. Delivery is usually 2-4 weeks.



We are also able to supply ladders with wire instead of rope and steel rungs instead of wood.



#### **Inglefield Pattern Flag Clips**

Available in light and Admiralty pattern. Stamped brass.

| Part No.   | Type              | Length   |
|------------|-------------------|----------|
| 3430/BR/AP | Admiralty Pattern | 3½" 90mm |
| 3430/BR/LP | Light Pattern     | 2½" 65mm |




#### **Flags**

We are able to supply good quality code flags, ensigns and courtesy flag for most countries. Prices on application.

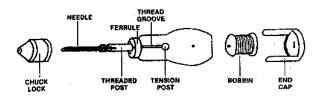


#### **Tools**



#### **Speedy Stitcher**

This very useful tool is basically a hand operated sewing machine, and is suitable for most fabrics and leather. It is supplied with a bobbin of waxed thread, one bent needle and one straight one and full instructions. Sold singularly, they are available in a display box of 6.



| Part No. | Item                     |
|----------|--------------------------|
| 1501     | Speedy Stitcher complete |
| 1502     | Straight Needle          |
| 1503     | Fine Needle              |
| 1504     | Bent Needle              |
| 1505     | Spare Bobbin             |
| 1506     | Waxed Thread-Heavy       |
| 1507     | Waxed Thread-Light       |

#### **Leather Sailmakers Palms**

Daveys seaming palms are available in three qualities, 'best' and 'store', with a tied back, or lightweight, with an adjustable buckle. Roping palms, with extended thumb guard, come in 'best' and 'store' quality. All palms, except the lightweight versions, are lined with hide. Available in left or right hand.



| Left hand     | Right hand    | Туре                   |
|---------------|---------------|------------------------|
| 3050/00/BU/LH | 3050/00/BU/RH | Seaming, lightweight   |
| 3050/00/ST/LH | 3050/00/ST/RH | Seaming, store quality |
| 3050/00/LH/B  | 3050/00/RH/B  | Seaming, best          |
| 3051/00/ST/LH | 3051/00/ST/RH | Roping, store quality  |
| 3051/00/B/LH  | 3051/00/B/RH  | Roping, best           |

#### Sailmakers Needles-Reduced Edge

Best forged cast steel sailmakers needles, with proven triangular section, that are easy to use and will not damage the cloth. Packed in either 25 of a size or in an assortment of 5 or 20 needles.

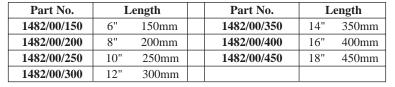


| Part No.   | Size-SWG   |  | Part No.   | Size-SWG |
|------------|--|--|------------|----------|
| 3053/00/12 | 12   |  | 3053/00/15 | 15       |
| 3053/00/13 | 13   |  | 3053/00/16 | 16       |
| 3053/00/14 | 14   |  | 3053/00/17 | 17       |
| 3055/00/05 | 5-assorted needles. 13 to 19                         |  |            |          |
| 3055/00/10 | 10-assorted needles. 14 to 18                        |  |            |          |
| 3055/00/20 | 20-assorted needles 14 to 18, plus 2 sewing needles. |  |            |          |

**Beeswax** For waterproofing thread and repairs. 30 gram cakes. **Part No. 3056** 

#### Marlin Spikes

Best steel pointed spikes with black grip and hole.





#### **Swedish Fids**

Stainless steel hollow spike with wooden handle.

**2478/SS/170** 6<sup>3</sup>/<sub>4</sub>" (170mm) long. **2478/SS/285** 11<sup>1</sup>/<sub>4</sub>" (285mm) long.



#### **Tools**



#### **Caulking Irons - Hand Forged**

We have a range of carbon steel caulking irons, which are light and comfortable to hold for long periods. A variety of sizes are available to suit the required seam widths.



| Part | Type           | Seam  | Part | Type          | Seam    |
|------|----------------|-------|------|---------------|---------|
| No.  |                | Width | No.  |               | Width   |
| 1561 | Sharp Straight | -     | 1566 | Single Crease | 3 - 4mm |
| 1562 | Sharp Bent     | -     | 1567 | Single Crease | 4 - 5mm |
| 1565 | Single Crease  | 2mm   | 1568 | Single crease | 6 - 7mm |



#### **Caulking Mallet**


Made from hard wood, this is the ideal mallet for use with the above caulking irons. Head length  $10\frac{1}{2}$ " (270mm).

Part No. 0946



#### **Scrapers**

A range of strong, general purpose scrapers.



| Part No. | Туре             | Length             | Blade |
|----------|------------------|--------------------|-------|
|          |                  |                    | Width |
| 1460     | Bent             | 12" 300mm          | 27/8" |
|          |                  |                    | 70mm  |
| 1462     | Straight c/w     | Blade - 12" 300mm  | 27/8" |
|          | Wooden Handle    | Handle - 12" 300mm | 70mm  |
| 1463     | Dry Dock Scraper | 9" 230mm           | 7"    |
|          |                  |                    | 175mm |



#### Adze

Traditional shipwrights tool. Head and handle supplied separately.

| Part No.       | Item        |
|----------------|-------------|
| 2755/00/HEAD   | Head only   |
| 2755/00/HANDLE | Handle only |

#### **Chipping Hammer**

Supplied complete with handle.

**Part No. 2710** 







#### Pin Maul

Available in two sizes. Supplied complete with handle.

| Part No.   | Weight     |
|------------|------------|
| 2700/00/05 | 5lb 2.2 kg |
| 2700/00/07 | 7lb 3.1kg  |

#### **Carbon Steel Knife**

Very strong knife with a 5" (125mm) carbon steel blade and rosewood handle, c/w leather sheath.

Part.No. 1500



#### Lockspike Captain Knife

A heavy duty, traditionally made, stainless steel pocket knife with a 60mm mirror polished blade and lockable spike, large capacity shackle key (for pin heads up to 9mm), bottle opener and lanyard.

**Part No. 1488** 



A large range of stainless steel knives and yachtsmen's kits in leather sheaths is also available to special order.

### **Boat Care**





#### Jeffery's No.2 Black Marine Glue

This traditional product, now owned by Davey & Company, has been the premier choice for traditional deck seaming around the world for decades.

Still produced in England from the original formula, it is as reliable today as throughout the last century. It will adhere tenaciously to the seam for many years, remaining flexible in low temperatures and withstanding softening at high temperatures.

To apply, once carefully heated to a working temperature of around 370 degrees F (190 degrees C) it can be poured onto the prepared seams. Two applications are needed to ensure that all steam and air are released. Average usage 1kg to 10 metre run.

**Part No. 5025/00/0125** 12.5 kg (27½ lbs) **Part No. 5025/00/025** 25.0 kg (55 lbs)



#### **Oakum**

Best navy oakum steeped in Stockholm Tar. Generally used for caulking below the waterline, due to its high durability.

**Part No. 1569/00/04** 4 kg coil **Part No. 1569/00/12** 12 kg bale



#### **Caulking Cotton**

Soft, top quality caulking cotton made up of 8 strands totalling an uncompressed diameter of approximately  $\frac{5}{16}$ " (8mm). Supplied in balls of  $\frac{1}{2}$  kilo.

Part No. 1570



#### Lanoguard

Lanoguard is an all-purpose anti-corrosive, lubricant and water proofing agent that delivers superb results in a wide variety of applications. It can be used on metals, leather, plastics and other materials such as fibreglass.

Its principal ingredient is lanolin (wool grease), a natural oil that has been used throughout the centuries for the protection of weapons, leather and marine equipment. The combination of natural lanolin and today's technology makes Lanoguard's uses almost limitless.



- Tenacious lubricant
- Rust inhibitor/anti-seize
- Long lasting protector
- Non conductive
- Outstanding waterproofing
- Safe for leather, vinyl and rubber
- Environmentally friendly
- Non toxic and non carcinogenic



 Part No. 5055/250
 250ml Grease

 Part No. 5055/600
 600ml Grease

 Part No. 5057/500
 500ml Liquid Spray

#### **Boat Care**





#### **Red Lead Powder**

A bright orange powder with strong preservative properties. When mixed with linseed-oil putty it make 'red lead putty' for use as stopping in seams below the waterline on wooden craft.

An appropriate ratio of 16 parts putty to 1 part red lead powder is about the right proportions, with linseed oil added to modify the mixture to the required consistency.

**Part No. 5049/00/001** 1 kg. tub **Part No. 5049/00/025** 25 kg. bag



#### **White Lead Paste**

A stiff white paste used for luting joints in timber construction and bedding fittings. Linseed-oil or putty can be added to modify the consistency. The light colour makes it the preferred stopping above the waterline, where white, or other light shades of paint, may be used.

**Part No. 5048/00/003** 3 kg. tub **Part No. 5048/00/025** 25 kg. drum



#### Stockholm Tar

A strongly preservative thick liquid used to preserve natural cordage and timber. Traditionally used to coat servings on rigging and is the substance added to oakum to stop it rotting. Worth having for the wonderful smell alone.

Part No. 2809/00/01 1 kg tub Part No. 2809/00/02 2.25 kg tub Part No. 2809/00/25 25 kg drum



#### **Brass & Copper Cleaner**

The strong answer for heavily oxidised brass, copper or bronze fittings. Just apply with a soft cloth and rub until all traces of oxidation are removed and your fittings are like new.

Part No. 5059/00/0500 500ml bottle



#### **Brass & Copper Polish**

After cleaning your hardware, enhance its appearance with this water based, low odour polish. Regular use will reduce tarnishing.

Part No. 5060/00/0125 125 ml bottle





#### **Copper Boat Nails & Roves**

We have an extensive range of copper nails in both countersunk head and rose head, together with a complementary range of copper roves. All items are packed in boxes of 1 kilo and we show the approximate quantity per box. Other sizes are available to special order, in minimum quantities of 10 kilos.

Copper nails are manufactured to the wire gauge, where the highest number is the thinnest nail. We list below the range of gauges that we supply with the approximate equivalent size in millimetres, which is measured across the flats.

| Wire Gauge | mm   | Wire Gauge | mm   | Wire Gauge | mm   |
|------------|------|------------|------|------------|------|
| 16g        | 1.65 | 11g        | 3.00 | 7g         | 4.50 |
| 14g        | 2.00 | 10g        | 3.35 | 6g         | 5.00 |
| 13G        | 2.36 | 9g         | 3.75 | 4g         | 6.00 |
| 12g        | 2.65 | 8g         | 4.00 |            |      |

#### **Copper Boat Nails-Countersunk Head**

| Le    | Length 16 Gauge |                 | 14 Gauge        | 13 Gauge        | 12 Gauge        | 11 Gauge        |
|-------|-----------------|-----------------|-----------------|-----------------|-----------------|-----------------|
| 5/8"  | 16mm            | 5071/CO/016/016 | -               | -               | -               | -               |
| Q     | uant            | 2681            |                 |                 |                 |                 |
| 3/4"  | 19mm            | 5071/CO/019/016 | -               | -               | -               | -               |
| Qı    | uant.           | 2234            |                 |                 |                 |                 |
| 1"    | 25mm            | 5071/CO/025/016 | 5071/CO/025/014 | -               | 5071/CO/025/012 | -               |
| Qı    | uant.           | 1676            | 1041            |                 | 603             |                 |
| 11/4" | 32mm            | -               | 5071/CO/031/014 | 5071/CO/031/013 | 5071/CO/031/012 | -               |
| Qı    | uant.           |                 | 833             | 629             | 483             |                 |
| 11/2" | 38mm            | -               | 5071/CO/037/014 | 5071/CO/037/013 | 5071/CO/037/012 | 5071/CO/037/011 |
| Qı    | uant.           |                 | 694             | 524             | 402             | 307             |
| 13/4" | 44mm            | -               | -               | 5071/CO/044/013 | 5071/CO/044/012 | 5071/CO/044/011 |
| Qı    | uant.           |                 |                 | 449             | 345             | 263             |
| 2"    | 50mm            | -               | -               | -               | 5071/CO/050/012 | 5071/CO/050/011 |
| Qı    | uant.           |                 |                 |                 | 301             | 230             |
| 21/4" | 56mm            | -               | -               | -               | 5071/CO/056/012 | 5071/CO/056/011 |
| Qı    | uant.           |                 |                 |                 | 267             | 204             |
| 21/2" | 62mm            | -               | -               | -               | 5071/CO/062/012 | 5071/CO/062/011 |
| Qı    | uant.           |                 |                 |                 | 241             | 183             |
| 3"    | 75mm            | -               | -               | -               | -               | 5071/CO/075/011 |
| Qı    | uant.           |                 |                 |                 |                 | 154             |

|       |        | 10 Gauge        | 9 Gauge         | 8 Gauge         | 6 Gauge         | 4 Gauge         |
|-------|--------|-----------------|-----------------|-----------------|-----------------|-----------------|
| 1½"   | 37mm   | 5071/CO/037/010 | -               | -               | -               | -               |
|       | Quant. | 242             |                 |                 |                 |                 |
| 2"    | 50mm   | 5071/CO/050/010 | 5071/CO/050/009 | -               | -               | -               |
|       | Quant. | 182             | 151             |                 |                 |                 |
| 21/4" | 56mm   | 5071/CO/056/010 | 5071/CO/056/009 | -               | -               | -               |
|       | Quant. | 161             | 135             |                 |                 |                 |
| 21/2" | 62mm   | 5071/CO/062/010 | 5071/CO/062/009 | 5071/CO/062/008 | -               | -               |
|       | Quant. | 145             | 120             | 101             |                 |                 |
| 3"    | 75mm   | 5071/CO/075/010 | 5071/CO/075/009 | 5071/CO/075/008 | -               | -               |
|       | Quant  | 122             | 101             | 84              |                 |                 |
| 31/2" | 87mm   | 5071/CO/087/010 | 5071/CO/087/009 | 5071/CO/087/008 | -               | -               |
|       | Quant. | 104             | 87              | 72              |                 |                 |
| 4"    | 100mm  | 5071/CO/100/010 | -               | 5071/CO/100/008 | 5071/CO/100/006 | -               |
|       | Quant. | 91              |                 | 63              | 45              |                 |
| 5"    | 125mm  | -               | -               | 5071/CO/125/008 | 5071/CO/125/006 | -               |
|       | Quant. |                 |                 | 51              | 37              |                 |
| 6"    | 150mm  | -               | -               | -               | 5071/CO/150/006 | 5071/CO/150/004 |
|       | Quant. |                 |                 |                 | 31              | 22              |






# **Copper Boat Nails-Rose Head**

| L     | ength  | 14 Gauge        | 13 Gauge        | 12 Gauge        |
|-------|--------|-----------------|-----------------|-----------------|
| 3/4"  | 19mm   | 5075/CO/019/014 | -               | -               |
| (     | Quant  | 1361            |                 |                 |
| 1"    | 25mm   | 5075/CO/025/014 | -               | -               |
| (     | Quant. | 1020            |                 |                 |
| 11/4" | 32mm   | 5075/CO/031/014 | 5075/CO/031/013 | -               |
| (     | Quant. | 816             | 616             |                 |
| 1½"   | 38mm   | -               | 5075/CO/037/013 | -               |
| (     | Quant. |                 | 513             |                 |
| 13/4" | 44mm   | -               | -               | 5075/CO/044/012 |
| (     | Quant. |                 |                 | 338             |
| 2"    | 50mm   | -               | -               | 5075/CO/050/012 |
| (     | Quant. |                 |                 | 295             |

|       |       | 11 Gauge        | 10 Gauge        | 8 Gauge         |
|-------|-------|-----------------|-----------------|-----------------|
| 2"    | 50mm  | 5075/CO/050/011 | -               | -               |
| Q     | uant. | 225             |                 |                 |
| 21/4" | 56mm  | 5075/CO/056/011 | -               | -               |
| Q     | uant. | 200             |                 |                 |
| 21/2" | 62mm  | -               | 5075/CO/062/010 | -               |
| Q     | uant. |                 | 142             |                 |
| 3"    | 75mm  | -               | 5075/CO/075/010 | 5075/CO/075/008 |
| Q     | uant. |                 | 120             | 82              |
| 3½"   | 87mm  | -               | -               | 5075/CO/087/008 |
| Q     | uant. |                 |                 | 70              |
| 4"    | 100mm | -               | -               | 5075/CO/100/008 |
| Q     | uant. |                 |                 | 61              |

#### **Copper Roves**

Supplied in boxes of ½ kilo with approximate quantity per ½ kilo shown.



| Part No.    | Rove Diameter |      | Nail Gauge | Quant. per ½ kilo |
|-------------|---------------|------|------------|-------------------|
| 5072/CO/008 | 5/16"         | 8mm  | 14g        | 1150              |
| 5072/CO/010 | 3/8"          | 10mm | 13g        | 700               |
| 5072/CO/011 | 7/16"         | 11mm | 12g        | 470               |
| 5072/CO/012 | 1/2"          | 12mm | 10g & 11g  | 340               |
| 5072/CO/014 | 9/16"         | 14mm | 9g         | 250               |
| 5072/CO/016 | 5/8"          | 16mm | 7g & 8g    | 190               |
| 5072/CO/019 | 3/4"          | 19mm | 6g         | 130               |





#### **Copper Tacks**

Supplied in ½ kilo boxes.



| Part No.    |      | Size |
|-------------|------|------|
| 5073/CO/010 | 3/8" | 10mm |
| 5073/CO/012 | 1/2" | 12mm |
| 5073/CO/016 | 5/8" | 16mm |
| 5073/CO/019 | 3/4" | 19mm |
| 5073/CO/022 | 7/8" | 22mm |
| 5073/CO/025 | 1"   | 25mm |

#### **Rove Punch**

An essential tool for neat copper nail & rove work.

| Part No.    | Max. Nail Gauge |
|-------------|-----------------|
| 1619/00/030 | 13              |
| 1619/00/035 | 12              |
| 1619/00/045 | 10              |
| 1619/00/055 | 8               |

#### **Brass Panel Pins**

Supplied in ½ kilo boxes.

| Part No.        | Size         |            |  |
|-----------------|--------------|------------|--|
| 5070/BR/012/017 | ½" x 17swg   | 12 x 1.4mm |  |
| 5070/BR/016/017 | 5/8" x 17swg | 16 x 1.4mm |  |
| 5070/BR/019/017 | ³/₄" x 17swg | 19 x 1.4mm |  |
| 5070/BR/022/017 | ⅓" x 17swg   | 22 x 1.4mm |  |
| 5070/BR/025/016 | 1" x 16swg   | 25 x 1.6mm |  |



#### **Gripfast Nails**

These famous silicon bronze nails have the distinctive annular ring barbs for superior grip. The 14 gauge sizes are packed in boxes of  $\frac{1}{2}$  kilo and all other sizes come in 1 kilo boxes. The approximate quantity per box is shown. Other sizes are available to special order in minimum quantities of 10 kilos.



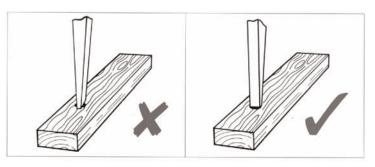
| L     | ength | 14 gauge        | 12 gauge        | 10 gauge        | 8 gauge         |
|-------|-------|-----------------|-----------------|-----------------|-----------------|
| 3/4"  | 19mm  | 5074/SB/019/014 | -               | -               | -               |
| (     | Quant | 810             |                 |                 |                 |
| 7/8"  | 22mm  | 5074/SB/022/014 | -               | -               | -               |
| (     | Quant | 760             |                 |                 |                 |
| 1"    | 25mm  | 5074/SB/025/014 | 5074/SB/025/012 | -               | -               |
| (     | Quant | 635             | 765             |                 |                 |
| 11/4" | 31mm  | 5074/SB/031/014 | 5074/SB/031/012 | 5074/SB/031/010 | -               |
| (     | Quant | 530             | 605             | 385             |                 |
| 11/2" | 37mm  | -               | 5074/SB/037/012 | 5074/SB/037/010 | -               |
| (     | Quant |                 | 515             | 325             |                 |
| 2"    | 50mm  | -               | 5074/SB/050/012 | 5074/SB/050/010 | 5074/SB/050/008 |
| (     | Quant |                 | 335             | 265             | 165             |
| 21/4" | 56mm  | -               | -               | 5074/SB/056/010 | 5074/SB/056/008 |
| (     | Quant |                 |                 | 245             | 145             |
| 21/2" | 62mm  | -               | -               | 5074/SB/062/010 | 5074/SB/062/008 |
| (     | Quant |                 |                 | 215             | 130             |
| 3"    | 75mm  | -               | -               | -               | 5074/SB/075/008 |
| (     | Quant |                 |                 |                 | 110             |

#### **Galvanised Rosehead Boat Nails**

These cut boat nails have a flat point and a long taper. They are manufactured from mild steel to BS 1449 and hot dip galvanised to BS 729, making them tough and very long lasting. For best results, pilot holes should be drilled and the flat point should be presented across the grain of the timber to prevent splitting. Packed in boxes of 25 kilos, they can be sold in multiples of 1 kilo. Larger sizes and the square shank pattern are available to special order.



|             | Length |       | Gauge |      | Approx. Quant. per 25Kg |
|-------------|--------|-------|-------|------|-------------------------|
| 5061/GA/050 | 2"     | 50mm  | 3/16" | 5mm  | 2800                    |
| 5061/GA/065 | 21/2"  | 65mm  | 3/16" | 5mm  | 2450                    |
| 5061/GA/075 | 3"     | 75mm  | 1/4"  | 6mm  | 1200                    |
| 5061/GA/090 | 31/2"  | 90mm  | 1/4"  | 6mm  | 950                     |
| 5061/GA/100 | 4"     | 100mm | 1/4"  | 6mm  | 850                     |
| 5061/GA/115 | 41/2"  | 115mm | 5/16" | 8mm  | 500                     |
| 5061/GA/125 | 5"     | 125mm | 5/16" | 8mm  | 450                     |
| 5061/GA/150 | 6"     | 150mm | 3/8"  | 10mm | 250                     |
| 5061/GA/175 | 7"     | 175mm | 3/8"  | 10mm | 225                     |
| 5061/GA/200 | 8"     | 200mm | 3/8"  | 10mm | 150                     |







#### **Wood Screws**

We stock a wide range of wood screws in silicon bronze, brass and galvanised to suit the fittings in this catalogue. Supplied in boxes of 100. Other sizes are available to special order.

Wood screws are made to the screw gauge, where the lowest number is the thinnest screw (unlike nails where it is the opposite). The table below gives the approximate metric equivalent size.

| Screw Gauge | 4    | 6    | 8    | 10   | 12   | 14   | 16   | 18   |
|-------------|------|------|------|------|------|------|------|------|
| mm          | 2.74 | 3.45 | 4.17 | 4.88 | 5.59 | 6.30 | 7.01 | 7.72 |

#### **Silicon Bronze**

Suitable for all gunmetal fittings, above and below the waterline.

|       | Length | 6 Gauge         | 8 Gauge         | 10 Gauge        | 12 Gauge        | 14 Gauge        |
|-------|--------|-----------------|-----------------|-----------------|-----------------|-----------------|
| 3/4"  | 19mm   | 3470/SB/019/006 | 3470/SB/019/008 | -               | -               | -               |
| 1"    | 25mm   | 3470/SB/025/006 | 3470/SB/025/008 | 3470/SB/025/010 | 3470/SB/025/012 | -               |
| 11/4" | 31mm   | 3470/SB/031/006 | 3470/SB/031/008 | 3470/SB/031/010 | -               | -               |
| 1½"   | 37mm   | -               | 3470/SB/037/008 | 3470/SB/037/010 | 3470/SB/037/012 | -               |
| 13/4" | 44mm   | -               | -               | -               | 3470/SB/044/012 | -               |
| 2"    | 50mm   | -               | -               | 3470/SB/050/010 | 3470/SB/050/012 | 3470/SB/050/014 |
| 21/2" | 62mm   | -               | -               | 3470/SB/062/010 | 3470/SB/062/012 | 3470/SB/062/014 |
| 3"    | 75mm   | -               | -               | -               | -               | 3470/SB/075/014 |

#### **Brass**

| I     | ength | 4 Gauge         | 6 Gauge         | 8 Gauge         | 10 Gauge        | 12 Gauge        |
|-------|-------|-----------------|-----------------|-----------------|-----------------|-----------------|
| 1/2"  | 12mm  | 3470/BR/012/004 | 3470/BR/012/006 | -               | -               | -               |
| 3/4"  | 19mm  | 3470/BR/019/004 | 3470/BR/019/006 | 3470/BR/019/008 | -               | -               |
| 1"    | 25mm  | 3470/BR/025/004 | 3470/BR/025/006 | 3470/BR/025/008 | 3470/BR/025/010 | -               |
| 11/4" | 31mm  | -               | 3470/BR/031/006 | 3470/BR/031/008 | 3470/BR/031/010 | -               |
| 11/2" | 37mm  | -               | -               | 3470/BR/037/008 | 3470/BR/037/010 | 3470/BR/037/012 |
| 13/4" | 44mm  | -               | -               | 3470/BR/044/008 | 3470/BR/044/010 | 3470/BR/044/012 |
| 2"    | 50mm  | -               | -               | 3470/BR/050/008 | 3470/BR/050/010 | 3470/BR/050/012 |

#### **Galvanised**

|       | Length | 8 Gauge         | 10 Gauge        | 12 Gauge        | 14 Gauge        | - |
|-------|--------|-----------------|-----------------|-----------------|-----------------|---|
| 1"    | 25mm   | 3470/GA/025/008 | -               | -               | -               | - |
| 11/4" | 31mm   | 3470/GA/031/008 | 3470/GA/031/010 | -               | -               | - |
| 11/2" | 37mm   | 3470/GA/037/008 | 3470/GA/037/010 | -               | -               | - |
| 13/4" | 44mm   | -               | -               | 3470/GA/044/012 | -               | - |
| 2"    | 50mm   | -               | 3470/GA/050/010 | 3470/GA/050/012 | -               | - |
| 21/2" | 62mm   | -               | -               | 3470/GA/062/012 | 3470/GA/062/014 | - |
| 3"    | 75mm   | -               | -               | 3470/GA/075/012 | 3470/GA/075/014 | - |



#### **Coach Screws - Silicon Bronze**

|      | Length | 5/16 <b>'' 8mm</b> | 3/8'' 10mm      | ½" 12mm         |
|------|--------|--------------------|-----------------|-----------------|
| 11/2 | " 37mm | 3456/SB/037/008    | -               | -               |
| 2"   | 50mm   | -                  | 3456/SB/050/010 | -               |
| 21/2 | " 62mm | -                  | 3456/SB/062/010 | -               |
| 3"   | 75mm   | -                  | 3456/SB/075/010 | 3456/SB/075/012 |
| 31/2 | " 87mm | -                  | 3456/SB/087/010 | -               |
| 4"   | 100mm  | -                  | 3456/SB/100/010 | 3456/SB/100/012 |





#### **Coach Screws - Galvanised**

| Le    | ength | ½'' 6mm         | <sup>5</sup> / <sub>16</sub> '' 8mm | 3/8'' 10mm      | ½" 12mm         |
|-------|-------|-----------------|-------------------------------------|-----------------|-----------------|
| 1½"   | 37mm  | 3456/GA/037/006 | 3456/GA/037/008                     | 3456/GA/037/010 | -               |
| 2"    | 50mm  | 3456/GA/050/006 | 3456/GA/050/008                     | 3456/GA/050/010 | 3456/GA/050/012 |
| 21/2" | 62mm  | 3456/GA/062/006 | 3456/GA/062/008                     | 3456/GA/062/010 | 3456/GA/062/012 |
| 3"    | 75mm  | -               | 3456/GA/075/008                     | 3456/GA/075/010 | 3456/GA/075/012 |
| 31/2" | 87mm  | -               | -                                   | 3456/GA/087/010 | -               |
| 4"    | 100mm | -               | -                                   | 3456/GA/100/010 | 3456/GA/100/012 |
| 5"    | 125mm | -               | -                                   | 3456/GA/125/010 | 3456/GA/125/012 |
| 6"    | 150mm | -               | -                                   | -               | 3456/GA/150/012 |



#### **Silicon Bronze Machine Screws**

Ideal fastenings for exterior gunmetal fittings. Nuts & washers must be ordered separately. UNC thread.

|   | Length  | <sup>3</sup> / <sub>16</sub> '' 5mm | ½'' 6mm         | 5/16 <b>'' 8mm</b> | 3/8'' 10mm      |
|---|---------|-------------------------------------|-----------------|--------------------|-----------------|
| 2 | " 50mm  | 3458/SB/050/005                     | 3458/SB/050/006 | -                  | -               |
| 2 | ½" 62mm | 3458/SB/062/005                     | 3458/SB/062/006 | -                  | 3458/SB/062/010 |
| 3 | " 75mm  | -                                   | 3458/SB/075/006 | 3458/SB/075/008    | 3458/SB/075/010 |
| 3 | ½" 87mm | -                                   | 3458/SB/087/006 | -                  | -               |
| 4 | " 100mm | -                                   | 3458/SB/100/006 | 3458/SB/100/008    | 3458/SB/100/010 |
| 6 | " 150mm | -                                   | -               | -                  | 3458/SB/150/010 |

Other sizes can be obtained to special order.



#### **Silicon Bronze Coach Bolts**

Nuts & washers must be ordered separately. UNC thread.

| Le    | ength | 1/4'' 6mm       | <sup>5</sup> / <sub>16</sub> '' 8mm | 3/8" 10mm       | ¹¼'' 12mm       |
|-------|-------|-----------------|-------------------------------------|-----------------|-----------------|
| 21/2" | 62mm  | 3452/SB/062/006 | 3452/SB/062/008                     | -               | -               |
| 3"    | 75mm  | 3452/SB/075/006 | 3452/SB/075/008                     | 3452/SB/075/010 | -               |
| 31/2" | 87mm  | -               | 3452/SB/087/008                     | -               | -               |
| 4"    | 100mm | -               | -                                   | 3452/SB/100/010 | 3452/SB/100/012 |
| 41/2" | 112mm | -               | 3452/SB/112/008                     | -               | -               |
| 5"    | 125mm | -               | -                                   | 3452/SB/125/010 | -               |
| 6"    | 150mm | -               | -                                   | 3452/SB/150/010 | 3452/SB/150/012 |
| 7"    | 175mm | -               | -                                   | 3452/SB/175/010 | -               |
| 9"    | 225mm | -               | -                                   | 3452/SB/225/010 | -               |
| 10"   | 250mm | -               | -                                   | -               | 3452/SB/250/012 |

Other sizes can be obtained to special order.







| 1     | Size | Nuts        | Washers     |
|-------|------|-------------|-------------|
| 3/16" | 5mm  | 3459/SB/005 | 3460/SB/005 |
| 1/4"  | 6mm  | 3459/SB/006 | 3460/SB/006 |
| 5/16" | 8mm  | 3459/SB/008 | 3460/SB/008 |
| 3/8"  | 10mm | 3459/SB/010 | 3460/SB/010 |
| 1/2"  | 12mm | 3459/SB/012 | 3460/SB/012 |





#### **Galvanised Coach Bolts**

These cup square bolts are supplied complete with nuts and are heavily galvanised to give a very long life. Metric thread.

| I     | ength | ½'' 6mm         | <sup>5</sup> / <sub>16</sub> '' 8mm | 3/8'' 10mm      | ½" 12mm         |
|-------|-------|-----------------|-------------------------------------|-----------------|-----------------|
| 1½"   | 40mm  | -               | 3452/GA/008/040                     | -               | -               |
| 2"    | 50mm  | 3452/GA/006/050 | 3452/GA/008/050                     | 3452/GA/010/050 | -               |
| 25/8" | 65mm  | 3452/GA/006/065 | 3452/GA/008/065                     | 3452/GA/010/065 | -               |
| 23/4" | 70mm  | -               | 3452/GA/008/070                     | -               | 3452/GA/012/070 |
| 3"    | 75mm  | 3452/GA/006/075 | 3452/GA/008/075                     | 3452/GA/010/075 | 3452/GA/012/075 |
| 31/2" | 90mm  | 3452/GA/006/090 | 3452/GA/008/090                     | 3452/GA/010/090 | 3452/GA/012/090 |
| 4"    | 100mm | 3452/GA/006/100 | 3452/GA/008/100                     | 3452/GA/010/100 | 3452/GA/012/100 |
| 43/8" | 110mm | -               | 3452/GA/008/110                     | 3452/GA/010/110 | 3452/GA/012/110 |
| 51/8" | 130mm | -               | 3452/GA/008/130                     | 3452/GA/010/130 | 3452/GA/012/130 |
| 5½"   | 140mm | -               | -                                   | 3452/GA/010/140 | -               |
| 6"    | 150mm | -               | 3452/GA/008/150                     | 3452/GA/010/150 | 3452/GA/012/150 |
| 7"    | 180mm | -               | -                                   | 3452/GA/010/180 | 3452/GA/012/180 |
| 8"    | 200mm | -               | -                                   | 3452/GA/010/200 | 3452/GA/012/200 |
| 91/2" | 240mm | -               | -                                   | 3452/GA/010/240 | 3452/GA/012/240 |
| 10"   | 260mm | -               | -                                   | 3452/GA/010/260 | 3452/GA/012/260 |
| 11"   | 280mm | -               | -                                   | -               | 3452/GA/012/280 |
| 12"   | 300mm | -               | -                                   | 3452/GA/010/300 | 3452/GA/012/300 |

Other sizes are available to special order.



Heavily galvanised hex head bolt complete with hex nut. Metric thread.

| I     | ength | <sup>5</sup> / <sub>16</sub> '' 8mm | <sup>3</sup> / <sub>8</sub> " 10mm | ½'' 12mm        |
|-------|-------|-------------------------------------|------------------------------------|-----------------|
| 2"    | 50mm  | 3457/GA/008/050                     | 3457/GA/010/050                    | -               |
| 3"    | 75mm  | 3457/GA/008/075                     | 3457/GA/010/075                    | 3457/GA/012/075 |
| 31/2" | 90mm  | 3457/GA/008/090                     | -                                  | -               |
| 4"    | 100mm | 3457/GA/008/100                     | 3457/GA/010/100                    | 3457/GA/012/100 |
| 43/8" | 110mm | -                                   | 3457/GA/010/110                    | -               |
| 51/8" | 130mm | -                                   | -                                  | 3457/GA/012/130 |
| 6"    | 150mm | -                                   | -                                  | 3457/GA/012/150 |
| 7"    | 180mm | -                                   | -                                  | 3457/GA/012/180 |
| 8"    | 200mm | -                                   | -                                  | 3457/GA/012/200 |

Other sizes are available to special order.

#### **Galvanised Nuts & Washers**



|       | Size | Nuts        | Washers     |
|-------|------|-------------|-------------|
| 5/16" | 8mm  | 3459/GA/008 | 3460/GA/008 |
| 3/8"  | 10mm | 3459/GA/010 | 3460/GA/010 |
| 1/2"  | 2mm  | 3459/GA/012 | 3460/GA/012 |

Other sizes are available to special order.



| Α                        |          | Caulking Irons             | 69       |
|--------------------------|----------|----------------------------|----------|
| Adze                     | 69       | Caulking Mallet            | 69       |
| Alcohol Burner           | 65       | Centre Board Winch         | 19       |
| Anchor Lights            | 51       | Chain Pipes                | 17       |
| Anchor Weight Shackle    | 43       | Chain Plates               | 30       |
| Anchors                  | 43       | Cheek Block                | 39       |
| Anti-Rattle Fastener     | 58       | Chimneys                   | 52       |
| Ash Blocks               | 34 to 37 | Chipping Hammer            | 69       |
| Automatic Button         | 58       | Chocks                     | 14 to 17 |
| D                        |          | Cleats                     | 10 & 11  |
| B                        |          | Cleats - Wooden            | 11       |
| Backstay Lever           | 28       | Clew Fittings              | 29       |
| Ball Catch               | 58       | Coach Bolts - Bronze       | 76       |
| Barrel Bolts             | 61       | Coach Bolts - Galvanised   | 77       |
| Beads Parrel             | 29       | Coach Screws - Bronze      | 75       |
| Beeswax                  | 68       | Coach Screws - Galvanised  | 76       |
| Belaying Pins            | 31       | Coaming Leads              | 16       |
| Bells                    | 66       | Coat Hooks                 | 59       |
| Berth Lights             | 48       | Code Flags                 | 67       |
| Bilge Pumps              | 44       | Coir Rope Fenders          | 67       |
| Binnacle Rings           | 22       | Continuous Hinge           | 56       |
| Blocks                   | 34 to 41 | Cooking Stoves             | 65       |
| Blocks - Wooden          | 34 to 37 | Copper Converters          | 50       |
| Boarding Ladder Fittings | 23       | Copper Nails - Countersunk | 72       |
| Boarding Ladders         | 67       | Copper Nails - Rosehead    | 73       |
| Boat Badges              | 26       | Copper Tacks               | 73       |
| Boat Nails - Copper      | 72 & 73  | Courtesy Flags             | 67       |
| Boat Nails - Galvanised  | 74       | Cowl Ventilators           | 9        |
| Boathook Staves          | 26       | Crutches                   | 25       |
| Boathooks                | 26       | Cupboard Latch             | 55       |
| Bollard Cleats           | 12       | _                          |          |
| Bollards                 | 13       | D                          |          |
| Bolts & Nuts             | 77       | Deck Filling Plates        | 9        |
| Boom Crutch Sockets      | 19       | Deck Glue - 'Jeffery's'    | 70       |
| Boom Fittings            | 29       | Deck Lights                | 7        |
| Bottle Screws            | 30 & 31  | Deck Prisms                | 7        |
| Bow Eye                  | 22       | Deck Screws                | 9        |
| Bow Fenders              | 67       | Deckleads                  | 37       |
| Bow Rollers              | 24 & 43  | Door Furniture             | 54 & 55  |
| Bowsprit Plates          | 30       | Door Locks & Catches       | 54 & 55  |
| Bracket Lights           | 48       | Door Stops / Holders       | 61       |
| Brass Cleaner            | 71       | Drain Plugs                | 17       |
| Brass Polish             | 71       | Drawer Handles             | 60       |
| Bronze Stonebione        | 37       | Drawer Pulls               | 60       |
| Bronze Stanchions        | 20       | Dry Dock Scrapers          | 69       |
| Bulkhead Lights          | 49 & 50  | E                          |          |
| Bulwark Fairleads        | 17       |                            | 21       |
| Burners                  | 52       | Engine Control Lever       | 67       |
| С                        |          | Ensigns<br>Evo Bolts       | 22 & 23  |
| Cabin Hooks              | 61       | Eye Bolts                  | ZZ & Z3  |
| Cam Cleats               | 40       | F                          |          |
| Captain Knife            | 69       | Fairleads                  | 14 to 17 |
| Carbon Steel Knife       | 69       | Faucets                    | 44       |
| Cast Iron Stoves         | 64 & 65  | Fender Eye Plates          | 22       |
| Caulking Cotton          | 70       | Fenders                    | 67       |



| Fiddle Rail Stanchions | 64       | 1                                 |          |
|------------------------|----------|-----------------------------------|----------|
| Fids                   | 68       | Lacing Hooks & Eyes               | 22       |
| Fishermans Anchors     | 43       | Ladder Fittings                   | 23       |
| Flag Clips             | 67       | Ladders                           | 67       |
| Flags                  | 67       | 'Lanoguard'                       | 70       |
| Flagstaff Sockets      | 21       | Leads - Sheet                     | 16       |
| Flush Rings            | 60       | Leads - Sheet<br>Leads - Sounding | 66       |
| Folding Coat Hooks     | 59       | Lifeboat Globe Lamp               | 52       |
| Fuel vents             | 7        | Lifting Rings                     | 60       |
| Furling Gear           | 28       | Lights                            | 46 to 52 |
| _                      |          | Locker Catch                      | 58       |
| G                      | 00       | Locks                             | 54       |
| Gaff Span Shackles     | 32       | Louvre Ventilators                | 63       |
| Galley Pumps           | 44       |                                   | 00       |
| Gallows                | 19       | M                                 |          |
| Galvanised Boat Nails  | 74       | Machine Screws                    | 76       |
| Gimbal Lamps           | 46 & 49  | Marine Glue                       | 70       |
| Glasses - Replacement  | 47 & 52  | Marlin Spikes                     | 68       |
| Glazed Ventilators     | 8        | Mast Bands                        | 29       |
| Globe Lamp             | 52       | Mast Hoops                        | 28       |
| Goosenecks             | 29       | Mast Lights                       | 49       |
| 'Grabit' Boathook      | 26       | Mast Track                        | 33       |
| Grills                 | 63<br>74 | Mooring Bitt                      | 12       |
| 'Gripfast' Nails       |          | Mooring Eye                       | 22       |
| Guarded Lights         | 49 & 50  | Mortice Locks                     | 54       |
| Н                      |          | Mushroom Ventilators              | 8        |
| Half band & Spike      | 29       | N                                 |          |
| Half Cowl Ventilators  | 8        | Nails                             | 72 to 74 |
| Halls Pattern Anchors  | 43       | Navigation Lights                 | 51       |
| Handrail Stanchions    | 20       | Needles                           | 68       |
| Hasps & Staples        | 58       | Nuts & Washers                    | 76 & 77  |
| Hatch Fasteners        | 59       |                                   |          |
| Hatch Slides           | 62       | 0                                 |          |
| Hawse Pipes            | 17       | Oakum                             | 70       |
| Heaters                | 64 & 65  | Oil Gimbal Lamps                  | 46 & 49  |
| 'Highfield' Lever      | 28       | Oil Navigation Lamps              | 51       |
| Hinges                 | 56 & 57  | Oarlocks                          | 25       |
| Hit & Miss Ventilators | 63       | Р                                 |          |
| Holding Down Bolts     | 59       | Palms                             | 68       |
| Hook & Ride Hinges     | 56       | Panel Pins - Brass                | 73       |
| Horns                  | 66       | Parrel Beads                      | 29       |
| Hot Pot Stove          | 64       | Pelican Hooks                     | 31       |
| Hurricane Lamp         | 52       | Pin Mauls                         | 69       |
| I                      |          | Portlights                        | 6 & 7    |
| Inglefield Flag Clips  | 67       | Prisms - Deck                     | 7        |
| Interior Lights        | 46 to 50 | Pulley Blocks                     | 34 to 41 |
| •                      |          | Pumps                             | 44       |
| J                      | 07       | Push Button Catch                 | 55       |
| Jacobs' Ladder         | 67       | Q                                 |          |
| Jamb Cleats            | 10 & 11  | •                                 | 60       |
| 'Jeffery's' No.2 Glue  | 70       | Quadrants                         | 62       |
| K                      |          | R                                 |          |
| Keel Band              | 19       | Rail Hinge                        | 20       |
| 'Klaxon' Horns         | 66       | Raked Bollards                    | 13       |
| Knives                 | 69       | Red Lead Powder                   | 71       |
|                        |          |                                   |          |

# **D**

| Reefing Claws           | 29      | Stockholm Tar             | 71       |
|-------------------------|---------|---------------------------|----------|
| Rigging Screws          | 30 & 31 | Stormglass                | 47       |
| Rim Locks               | 54      | Stoves                    | 64 & 65  |
| Ring & Knob Furniture   | 55      | Strap Hinges              | 57       |
| Ring Bolts              | 23      | Swedish Fids              | 68       |
| Rollers                 | 43      | Switches                  | 52       |
| Roof Lights             | 49      | Т                         |          |
| Rope Fenders            | 67      |                           | 7        |
| Rope Ladders            | 67      | Tank Vents                | 7        |
| Rove Punch              | 73      | Table Screws              | 59       |
| Roves                   | 73      | Tacks                     | 73       |
| Rowlocks                | 25      | Tallow                    | 66       |
| Rubbing Band            | 19      | Teak Blocks               | 37       |
| Rudder Gear             | 18      | Tee Hinges                | 57       |
| Running Lever           | 28      | 'Thames' Anchor           | 43       |
| _                       | 20      | Thimbles                  | 31       |
| S                       |         | Through Bulwark Fairleads | 17       |
| Sail Slides             | 33      | Tiller Fitting            | 19       |
| Sail Track              | 33      | Toggle Fasteners          | 57       |
| Sailmakers Needles      | 68      | Toggles - Rigging         | 30       |
| Sailmakers Palms        | 68      | Toilet Roll Holder        | 63       |
| Scrapers                | 69      | Track                     | 33       |
| Screw Eyes              | 23      | 'Tufnol' Cleats           | 11       |
| Screw Rings             | 23      | Tufnol Type Blocks        | 38 to 41 |
| Screws - wood           | 75      | Turn Button Hasps         | 58       |
| Semi-Rotary Pumps       | 43      | Turn Buttons              | 58       |
| Shackle Key             | 32      | Turnbuckles               | 30 & 31  |
| Shackles                | 32      |                           | 00 00 01 |
| Shapes                  | 66      | U                         |          |
| Sheet Leads             | 16      | U-Bolts                   | 16       |
| Shell Ventilators       | 8       | V                         |          |
| Shroud Plates           | 30      | Ventilators               | 8,9 & 63 |
|                         | 66      |                           | 0,3 & 03 |
| Signals                 |         | W                         |          |
| Single Tail Hinges      | 57      | Washers & Nuts            | 76 & 77  |
| Skylight Bolts          | 59      | Water Well Deck Flanges   | 64 & 65  |
| Skylight Lifts          | 62      | Weatherproof Lights       | 49 & 50  |
| Slides                  | 33      | White Lead Paste          | 71       |
| Sliding Deckleads       | 33      | Wick                      | 52       |
| Sliding Door Locks      | 54      | Windlass                  | 43       |
| Slip Bolts              | 61      | Windscreen Fittings       | 16       |
| Smoke Shade & Arm       | 47 & 49 | Wire Rope Blocks          | 37 & 40  |
| Snap Shackles           | 32      | Wood Screws               | 75       |
| Snubbing Winch          | 40      | Wooden Blocks             | 34 to 37 |
| Solid Fuel Stoves       | 64 & 65 | Wooden Cleats             | 11       |
| 'Sorensen' Lamps        | 46 & 47 | 'Wykeham Martin' Gear     | 28       |
| Sounding Leads          | 66      | Wykonam Wartin Coar       | 20       |
| Speedy Stitcher         | 68      |                           |          |
| Spikes                  | 68 & 74 |                           |          |
| Spinnaker Pole Fittings | 33      |                           |          |
| Stanchion Eyebolt       | 22      |                           |          |
| Stanchions              | 20 & 64 |                           |          |
| Stays                   | 62      |                           |          |
| Steering Leads          | 37      |                           |          |
| Stem Fenders            | 67      |                           |          |
| Stemhead Fittings       | 24      |                           |          |
| Step Light              | 50      |                           |          |
| F                       | 33      |                           |          |



| Fiddle Rail Stanchions                    | 64            | L                    |          |
|---|---------------|----------------------|----------|
| Fids                                      | 68            | Lacing Hooks & Eyes  | 22       |
| Fishermans Anchors                        | 43            | Ladder Fittings      | 23       |
| Flag Clips                                | 67            | Ladders              | 67       |
| Flags                                     | 67            | 'Lanoguard'          | 70       |
| Flagstaff Sockets                         | 21            | Leads - Sheet        | 16       |
| Flush Rings                               | 60            | Leads - Sounding     | 66       |
| Folding Coat Hooks                        | 59            | Lifeboat Globe Lamp  | 52       |
| Fuel vents                                | 7             | Lifting Rings        | 60       |
| Furling Gear                              | 28            | Lights               | 46 to 52 |
| G   |               | Locker Catch         | 58       |
| Gaff Span Shackles                        | 32            | Locks                | 54       |
| Galley Pumps                              | 44            | Louvre Ventilators   | 63       |
| Gallows                                   | 19            | M                    |          |
| Galvanised Boat Nails                     | 74            | Machine Screws       | 76       |
| Gimbal Lamps                              | 46 & 49       | Marine Glue          | 70       |
| Glasses - Replacement                     | 47 & 52       | Marlin Spikes        | 68       |
| Glazed Ventilators                        | 8             | Mast Bands           | 29       |
| Globe Lamp<br>Goosenecks                  | 52<br>29      | Mast Hoops           | 28       |
| 'Grabit' Boathook                         | 29<br>26      | Mast Lights          | 49       |
| Grabit Boathook                           | 63            | Mast Track           | 33       |
| 'Gripfast' Nails                          | 74            | Mooring Bitt         | 12       |
| Guarded Lights                            | 49 & 50       | Mooring Eye          | 22       |
| •   | 40 00         | Mortice Locks        | 54       |
| H   | 00            | Mushroom Ventilators | 8        |
| Half band & Spike                         | 29            | N                    |          |
| Half Cowl Ventilators                     | 8             | Nails                | 72 to 74 |
| Halls Pattern Anchors Handrail Stanchions | 43<br>20      | Navigation Lights    | 51       |
| Hasps & Staples                           | 58            | Needles              | 68       |
| Hatch Fasteners                           | 59            | Nuts & Washers       | 76 & 77  |
| Hatch Slides                              | 62            | 0                    |          |
| Hawse Pipes                               | 17            | Oakum                | 70       |
| Heaters                                   | 64 & 65       | Oil Gimbal Lamps     | 46 & 49  |
| 'Highfield' Lever                         | 28            | Oil Navigation Lamps | 51       |
| Hinges                                    | 56 & 57       | Oarlocks             | 25       |
| Hit & Miss Ventilators                    | 63            | Р                    |          |
| Holding Down Bolts                        | 59            | Palms                | 68       |
| Hook & Ride Hinges                        | 56            | Panel Pins - Brass   | 73       |
| Horns                                     | 66            | Parrel Beads         | 29       |
| Hot Pot Stove                             | 64            | Pelican Hooks        | 31       |
| Hurricane Lamp                            | 52            | Pin Mauls            | 69       |
| I   |               | Portlights           | 6 & 7    |
| Inglefield Flag Clips                     | 67            | Prisms - Deck        | 7        |
| Interior Lights                           | 46 to 50      | Pulley Blocks        | 34 to 41 |
| J   |               | Pumps                | 44       |
| Jacobs' Ladder                            | 67            | Push Button Catch    | 55       |
| Jamb Cleats                               | 67<br>10 & 11 | Q                    |          |
| 'Jeffery's' No.2 Glue                     | 70            | Quadrants            | 62       |
| •   | 70            |                      | 02       |
| K   |               | R                    | _        |
| Keel Band                                 | 19            | Rail Hinge           | 20       |
| 'Klaxon' Horns                            | 66            | Raked Bollards       | 13       |
| Knives                                    | 69            | Red Lead Powder      | 71       |

# \$ \b

| Reefing Claws           | 29      | Stockholm Tar             | 71       |
|-------------------------|---------|---------------------------|----------|
| Rigging Screws          | 30 & 31 | Stormglass                | 47       |
| Rim Locks               | 54      | Stoves                    | 64 & 65  |
| Ring & Knob Furniture   | 55      | Strap Hinges              | 57       |
| Ring Bolts              | 23      | Swedish Fids              | 68       |
| Rollers                 | 43      | Switches                  | 52       |
| Roof Lights             | 49      |                           | 02       |
| Rope Fenders            | 67      | T                         |          |
| •                       | 67      | Tank Vents                | 7        |
| Rope Ladders            |         | Table Screws              | 59       |
| Rove Punch              | 73      | Tacks                     | 73       |
| Roves                   | 73      | Tallow                    | 66       |
| Rowlocks                | 25      | Teak Blocks               | 37       |
| Rubbing Band            | 19      | Tee Hinges                | 57       |
| Rudder Gear             | 18      | 'Thames' Anchor           | 43       |
| Running Lever           | 28      | Thimbles                  | 31       |
| S                       |         |                           |          |
| _                       | 00      | Through Bulwark Fairleads | 17       |
| Sail Slides             | 33      | Tiller Fitting            | 19       |
| Sail Track              | 33      | Toggle Fasteners          | 57       |
| Sailmakers Needles      | 68      | Toggles - Rigging         | 30       |
| Sailmakers Palms        | 68      | Toilet Roll Holder        | 63       |
| Scrapers                | 69      | Track                     | 33       |
| Screw Eyes              | 23      | 'Tufnol' Cleats           | 11       |
| Screw Rings             | 23      | Tufnol Type Blocks        | 38 to 41 |
| Screws - wood           | 75      | Turn Button Hasps         | 58       |
| Semi-Rotary Pumps       | 43      | Turn Buttons              | 58       |
| Shackle Key             | 32      | Turnbuckles               | 30 & 31  |
| Shackles                | 32      |                           | 30 & 31  |
|                         | 66      | U                         |          |
| Shapes                  |         | U-Bolts                   | 16       |
| Sheet Leads             | 16      | V                         |          |
| Shell Ventilators       | 8       | •                         | 0.0.0.00 |
| Shroud Plates           | 30      | Ventilators               | 8,9 & 63 |
| Signals                 | 66      | W                         |          |
| Single Tail Hinges      | 57      | Washers & Nuts            | 76 & 77  |
| Skylight Bolts          | 59      | Water Well Deck Flanges   | 64 & 65  |
| Skylight Lifts          | 62      | Weatherproof Lights       | 49 & 50  |
| Slides                  | 33      | White Lead Paste          | 71       |
| Sliding Deckleads       | 33      | Wick                      | 52       |
| Sliding Door Locks      | 54      | Windlass                  | 43       |
| Slip Bolts              | 61      |                           |          |
| Smoke Shade & Arm       | 47 & 49 | Windscreen Fittings       | 16       |
| Snap Shackles           | 32      | Wire Rope Blocks          | 37 & 40  |
| Snubbing Winch          | 40      | Wood Screws               | 75       |
| Solid Fuel Stoves       | 64 & 65 | Wooden Blocks             | 34 to 37 |
|                         |         | Wooden Cleats             | 11       |
| 'Sorensen' Lamps        | 46 & 47 | 'Wykeham Martin' Gear     | 28       |
| Sounding Leads          | 66      |                           |          |
| Speedy Stitcher         | 68      |                           |          |
| Spikes                  | 68 & 74 |                           |          |
| Spinnaker Pole Fittings | 33      |                           |          |
| Stanchion Eyebolt       | 22      |                           |          |
| Stanchions              | 20 & 64 |                           |          |
| Stays                   | 62      |                           |          |
| Steering Leads          | 37      |                           |          |
| Stem Fenders            | 67      |                           |          |
| Stemhead Fittings       | 24      |                           |          |
| Step Light              | 50      |                           |          |
| - r - <del>- y</del> -  |         |                           |          |